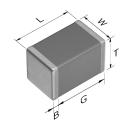
RoHS Reach Halogen Free Pb Free



## Multilayer Ceramic Chip Capacitors C2012C0G1E333J125AA

## TDK item description C2012C0G1E333JT\*\*\*\*

Applications	Commercial Grade	
Feature	General General (Up to 75V)	
Series	C2012 [EIA 0805]	
	Production (Not Recommended for New Design)	
Status	Recommended Alternate Part No. : C2012C0G1H333J125AA (Interchangeability is	
	not guaranteed.)	



	Size
Length(L)	2.00mm ±0.20mm
Width(W)	1.25mm ±0.20mm
Thickness(T)	1.25mm ±0.20mm
Terminal Width(B)	0.20mm Min.
Terminal Spacing(G)	0.50mm Min.
Recommended Land Pattern (PA)	1.00mm to 1.30mm(Flow Soldering)
Neconimented Land Fattern (FA)	0.90mm to 1.20mm(Reflow Soldering)
Recommended Land Pattern (PB)	1.00mm to 1.20mm(Flow Soldering)
	0.70mm to 0.90mm(Reflow Soldering)
Recommended Land Pattern (PC)	0.80mm to 1.10mm(Flow Soldering)
Neconimented Land Fattern (FC)	0.90mm to 1.20mm(Reflow Soldering)

Electrical Characteristics		
Capacitance	33nF ±5%	
Rated Voltage	25VDC	
Temperature Characteristic	C0G(0±30ppm/°C)	
Q (Min.)	1000	
Insulation Resistance (Min.)	10000ΜΩ	

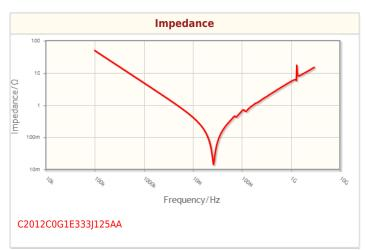
<b>O</b> ther	
Soldering Method	Wave (Flow)
Soldering Method	Reflow
AEC-Q200	NO
Packing	Embossed (Plastic)Taping [180mm Reel]
Package Quantity	2000pcs

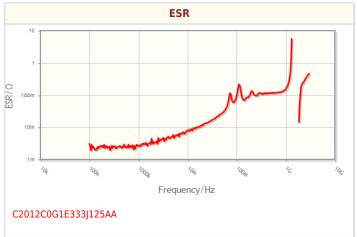
 $<sup>!\ \</sup>mbox{Images}$  are for reference only and show exemplary products.

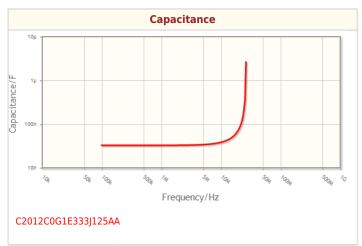
<sup>!</sup> This PDF document was created based on the data listed on the TDK Corporation website.

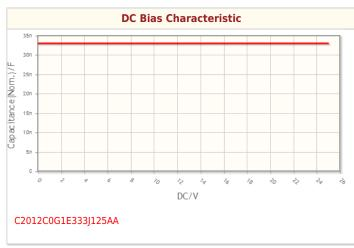
<sup>!</sup> All specifications are subject to change without notice.

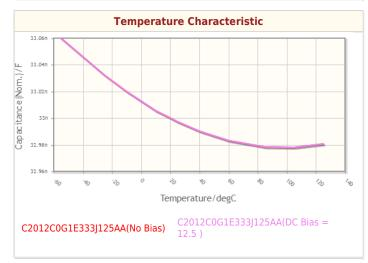
## Characteristic Graphs(This is reference data, and does not guarantee the products characteristics.)

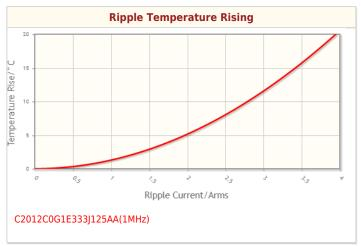












<sup>!</sup> Images are for reference only and show exemplary products.

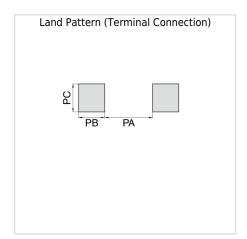
<sup>!</sup> This PDF document was created based on the data listed on the TDK Corporation website.

<sup>!</sup> All specifications are subject to change without notice.

RoHS Reach Halogen Free Pb Free



## **Associated Images**



 $<sup>!\ \</sup>mbox{Images}$  are for reference only and show exemplary products.

<sup>!</sup> This PDF document was created based on the data listed on the TDK Corporation website.

<sup>!</sup> All specifications are subject to change without notice.