WITICK Multilayer Ceramic Chip Capacitors CGA6M1X8L1H335K200AC

RoHS Reach Halogen Free Pb Free

TDK item description CGA6M1X8L1H335KT****

Applications	Automotive Grade	42
Feature	AEC-Q200 AEC-Q200 150°C High Temperature Application	T
Series	CGA6(3225) [EIA 1210]	He G
Status	Production	V

	Size
Length(L)	3.20mm ±0.40mm
Width(W)	2.50mm ±0.30mm
Thickness(T)	2.00mm ±0.20mm
Terminal Width(B)	0.20mm Min.
Terminal Spacing(G)	
Recommended Land Pattern (PA)	2.00mm to 2.40mm
Recommended Land Pattern (PB)	1.00mm to 1.20mm
Recommended Land Pattern (PC)	1.90mm to 2.50mm

Electrical Characteristics			
Capacitance	3.3µF ±10%		
Rated Voltage	50VDC		
Temperature Characteristic	X8L(+15,-40%)		
Dissipation Factor (Max.)	5%		
Insulation Resistance (Min.)	151ΜΩ		

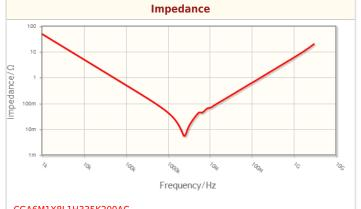
Other		
Soldering Method	Reflow	
AEC-Q200	YES	
Packing	Embossed (Plastic)Taping [180mm Reel]	
Package Quantity	1000pcs	

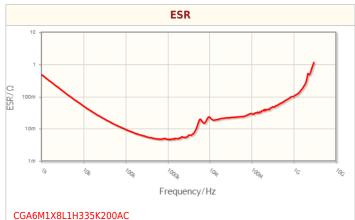
! Images are for reference only and show exemplary products.

! This PDF document was created based on the data listed on the TDK Corporation website.

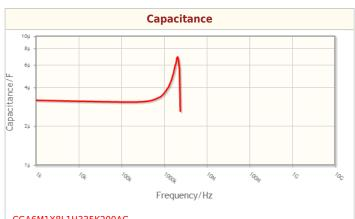
! All specifications are subject to change without notice.

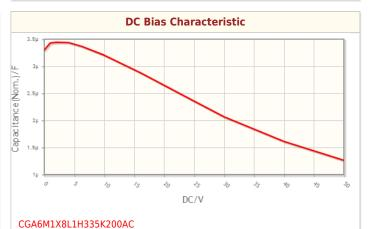
Characteristic Graphs(This is reference data, and does not guarantee the products characteristics.)



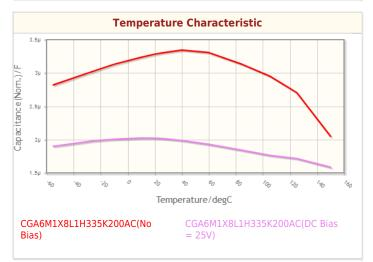


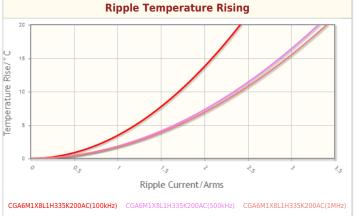
CGA6M1X8L1H335K200AC











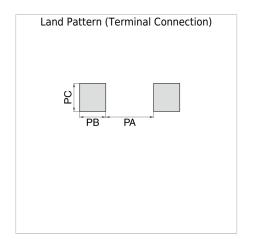
! Images are for reference only and show exemplary products.

! This PDF document was created based on the data listed on the TDK Corporation website.

! All specifications are subject to change without notice.

RoHS Reach Halogen Free Pb Free

Associated Images



 $!\ \mbox{Images}$ are for reference only and show exemplary products.

! This PDF document was created based on the data listed on the TDK Corporation website.

 $! \ \mbox{All specifications} \ \mbox{are subject to change without notice}.$