## **WITICK** Multilayer Ceramic Chip Capacitors CGA6M2X8R1E225K200AA

RoHS Reach Halogen Free Pb Free

## TDK item description CGA6M2X8R1E225KT\*\*\*\*

| Applications | Automotive Grade  |     |
|--------------|---|-----|
| Feature      | AEC-Q200 AEC-Q200<br>150°C High Temperature Application | T   |
| Series       | CGA6(3225) [EIA 1210]                                   | G B |
| Status       | Production  | V   |

|                               | Size             |
|-------------------------------|------------------|
| Length(L)                     | 3.20mm ±0.40mm   |
| Width(W)                      | 2.50mm ±0.30mm   |
| Thickness(T)                  | 2.00mm ±0.20mm   |
| Terminal Width(B)             | 0.20mm Min.      |
| Terminal Spacing(G)           |                  |
| Recommended Land Pattern (PA) | 2.00mm to 2.40mm |
| Recommended Land Pattern (PB) | 1.00mm to 1.20mm |
| Recommended Land Pattern (PC) | 1.90mm to 2.50mm |

| Electrical Characteristics   |            |  |
|------------------------------|------------|--|
| Capacitance                  | 2.2µF ±10% |  |
| Rated Voltage                | 25VDC      |  |
| Temperature Characteristic   | X8R(±15%)  |  |
| Dissipation Factor (Max.)    | 3%         |  |
| Insulation Resistance (Min.) | 227ΜΩ      |  |

| Other            |                                       |  |
|------------------|---------------------------------------|--|
| Soldering Method | Reflow                                |  |
| AEC-Q200         | YES                                   |  |
| Packing          | Embossed (Plastic)Taping [180mm Reel] |  |
| Package Quantity | 1000pcs                               |  |

! Images are for reference only and show exemplary products.

! This PDF document was created based on the data listed on the TDK Corporation website.

! All specifications are subject to change without notice.

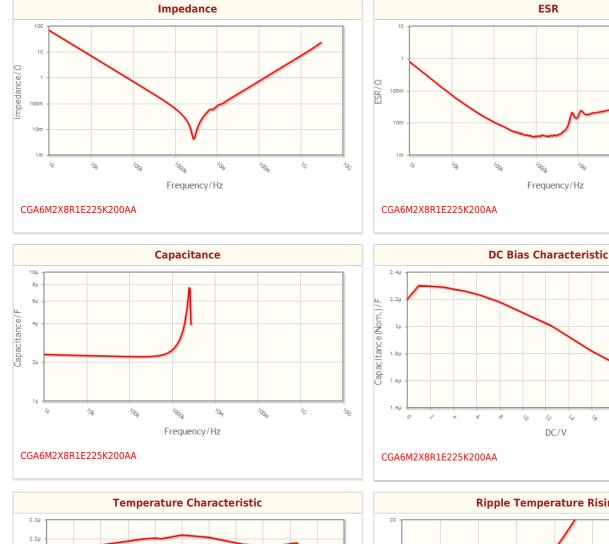
'G

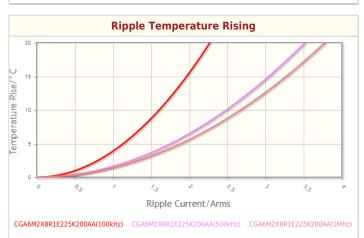
Iq.

'a

IQ.

## Characteristic Graphs(This is reference data, and does not guarantee the products characteristics.)





ろ 2 10 12 20

DC/V

! Images are for reference only and show exemplary products.

20

No.

Temperature/degC

в

IQ. 120

CGA6M2X8R1E225K200AA(DC Bias

60

= 12.5V)

! This PDF document was created based on the data listed on the TDK Corporation website.

! All specifications are subject to change without notice.

Capacitance (Nom.)/F

2.1µ 2μ

1.9µ 1.8µ 1.7µ 1.6µ

Bias)

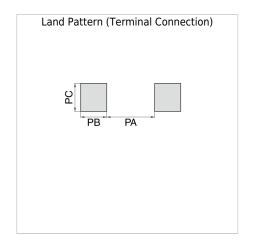
60

10

CGA6M2X8R1E225K200AA(No

RoHS Reach Halogen Free Pb Free

## Associated Images



 $!\ \mbox{Images}$  are for reference only and show exemplary products.

! This PDF document was created based on the data listed on the TDK Corporation website.

! All specifications are subject to change without notice.