# ATC 800 R Series NPO Ceramic, High RF Power Lowest ESR Multilayer Capacitors

- Case R Size (.070" x .090")
- Rugged, reliable NPO dielectric
- Optimized for highest self resonant frequency
- Capacitance Range1 pF to 100 pF
- Optimized for lowest ESR and superior heat transfer
- Capable of highest RF Power
- RoHS Compliant / Lead-Free

ATC's 800 R Series offers superb performance in demanding high RF power applications requiring consistent and reliable operation. The combination of optimized case geometry, highly conductive electrode formulations and proprietary dielectrics, yields the lowest ESR and superior heat transfer. ATC's new NPO low loss rugged dielectrics are designed to provide superior heat transfer in high RF power applications. Ultra-low ESR and superior thermal performance ensure that the 800 R Series products are your best choice for high RF power applications from UHF through microwave frequencies.

Typical applications: WiMAX/LTE\*, Homeland Security/Public Safety Radio (APCO-25), Satellite Systems, Avionics, Digital HD FM Transmitters, Digital HDTV Transmitters, Microwave Communications and Medical Electronics.

Typical circuit applications: High RF Power Filter Networks, Combiners, Couplers, Matching Networks, Output Coupling, Antenna Coupling, and DC Blocking and Bypassing.

### **ENVIRONMENTAL TESTS**

ATC 800 R Series Capacitors are designed and manufactured to meet and exceed the requirements of EIA-198, MIL-PRF-55681 and MIL-PRF-123.

### THERMAL SHOCK:

MIL-STD-202, Method 107, Condition A

#### **MOISTURE RESISTANCE:**


MIL-STD-202, Method 106

#### LOW VOLTAGE HUMIDITY:

MIL-STD-202, Method 103, Condition A, with 1.5 Volts D.C. applied while subjected to an environment of  $85^{\circ}$ C with  $85^{\circ}$ C relative humidity for 240 hours min.

#### LIFE TEST:

MIL-STD-202, Method 108, for 2000 hours, at 125°C 200% WVDC applied



# ELECTRICAL AND MECHANICAL SPECIFICATIONS

**QUALITY FACTOR (Q):** > 2,000 @ 1 MHz

### **TEMPERATURE COEFFICIENT OF CAPACITANCE (TCC):**

0 ±30 PPM/°C (-55°C to +125°C)

#### **INSULATION RESISTANCE (IR):**

1 pF to 100 pF:

10<sup>5</sup> Megohms min. @ +25°C at rated WVDC 10<sup>4</sup> Megohms min. @ +125°C at rated WVDC

WORKING VOLTAGE (WVDC): 500 WVDC

#### **DIELECTRIC WITHSTANDING VOLTAGE (DWV):**

Case R: 250% of rated WVDC for 5 secs

**AGING EFFECTS: None** 

#### PIEZOELECTRIC EFFECTS: None

(No capacitance variation with voltage or pressure)

**CAPACITANCE DRIFT:** ±(0.02% or 0.02 pF), whichever is greater

### **OPERATING TEMPERATURE RANGE:**

From -55°C to +125°C

**TERMINATION STYLES:** RoHS Compliant and Solder Plate See Mechanical Configurations, page 3

**TERMINAL STRENGTH:** Terminations for chips withstand a pull of 5 lbs. min., 15 lbs. typical, for 5 seconds in direction perpendicular to the termination surface of the capacitor. Test per MIL-STD-202, Method 211.



AMERICAN

ATC North America sales@atceramics.com

TECHNICAL

ATC Europe saleseur@atceramics.com

CERAMICS

ATC Asia sales@atceramics-asia.com

ENGINEERS'
CHOICE®
ISO 9001 REGISTERED
COMPANY

THE ENGINEERS' CHOICE®

www.atceramics.com

<sup>\*</sup> Long term evolution

## ATC 800 R Series NPO Ceramic Ultra-Low ESR Multilayer Capacitors

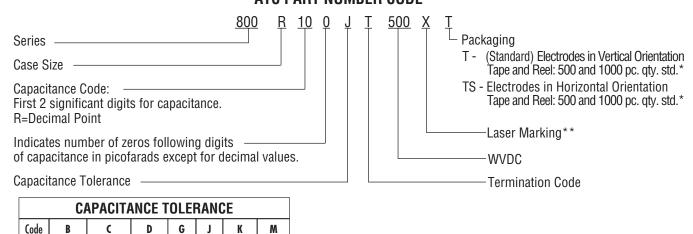
### ATC 800 R Capacitance Values

CAP. CODE00	CAP. (pF)	TOL.	RATED WVDC	CAP. CODE	CAP. (pF)	TOL.	RATED WVDC	CAP. CODE	CAP. (pF)	TOL.	RATED WVDC
1R0	1.0			3R9	3.9			220	22	G, J K, M	500
1R1	1.1			4R3	4.3			240	24		
1R2	1.2			4R7	4.7			270	27		
1R3	1.3			5R1	5.1	B, C, D		300	30		
1R4	1.4			5R6	5.6			330	33		
1R5	1.5			6R2	6.2			360	36		
1R6	1.6			6R8	6.8		500	390	39		
1R7	1.7	B, C, D 500	D 500	7R5	7.5	B, C, J,		430	43		
1R8	1.8			8R2	8.2	K, M		470	47		
1R9	1.9			9R1	9.1			510	51		
2R0	2.0			100	10			560	56		
2R1	2.1			110	11			620	62		
2R2	2.2			120	12			680	68		
2R4	2.4			130	13	G, J		750	75		
2R7	2.7			150	15	K, M		820	82		
3R0	3.0			160	16			910	91		
3R3	3.3			180	18			101	100		
3R6	3.6			200	20						

#### VRMS = 0.707 X WVDC

SPECIAL VALUES, TOLERANCES AND MATCHING AVAILABLE. PLEASE CONSULT FACTORY.

### ATC PART NUMBER CODE



The above part number refers to a 800 R Series (case size R) 10 pF capacitor, J tolerance (±5%), 500 WVDC, with T termination (Tin Plated over Nickel Barrier, RoHS Compliant), laser marked, and tape and reel packaging. \*Consult ATC for other quantities. \*\*Laser Marking is optional.

> For additional information and catalogs contact your ATC representative or call direct at (+1-631) 622-4700.

> > Consult factory for additional performance data.

#### AMERICAN TECHNICAL CERAMICS

**ATC North America** sales@atceramics.com

ATC Europe saleseur@atceramics.com **ATC Asia** 

sales@atceramics-asia.com

±0.1 pF | ±0.25 pF | ±0.5 pF | ±2%

±5%

±10%

±20%

# ATC 800 R Series NPO Ceramic Ultra-Low ESR Multilayer Capacitors

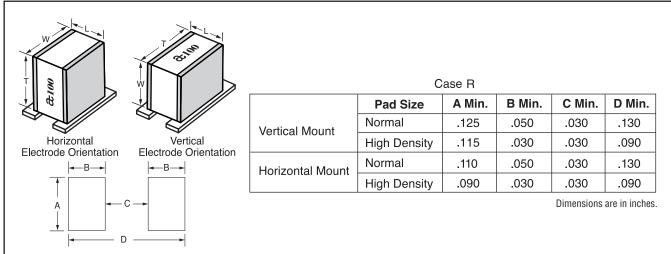
## ATC 800 R Capacitors: Mechanical Configurations

ATC SERIES & CASE SIZE ATC TERM. CODE		CASE SIZE	OUTLINES BODY DIMENSIONS Inches (mm)				S LEAD AND TERMINATION DIMENSIONS AND MATERIALS			
		& TYPE	W/T IS A Termination Surface	LENGTH (L)	WIDTH (W)	THICKNESS (T)	OVERLAP (Y)	MATERIALS		
800R	Т	R Solderable Nickel Barrier	Y→  ←	.070 ±.015 (1.78 ±0.38)	.090 ±.010 (2.29 ±0.25)	.115 (2.92) max.	.010 +.010005 (0.25 +0.25 - 0.13)	<b>RoHS Compliant</b> Tin Plated over Nickel Barrier Termination		
800R	W	R Solder Plate	Y→  ←	.070 ±.015 (1.78 ±0.38)	.090 ±.010 (2.29 ±0.25)	.115 (2.92) max.	.010 +.010005 (0.25 +0.25 - 0.13)	Tin/Lead, Solder Plated over Nickel Barrier Termination		

# ATC 800 R Non-Magnetic Capacitors: Mechanical Configurations

ATC SERIES & CASE SIZE ATC TERM. CODE		CASE SIZE	OUTLINES	BODY DIMENSIONS Inches (mm)			LEAD AND TERMINATION DIMENSIONS AND MATERIALS	
		& TYPE	W/T IS A Termination Surface	LENGTH (L)	WIDTH (W)	THICKNESS (T)	OVERLAP (Y)	MATERIALS
800R	TN	R Non-Mag Solderable Barrier	Y→  ←	.070 ±.015 (1.78 ±0.38)	.090 ±.010 (2.29 ±0.25)	.115 (2.92) max.	.010 +.010005 (0.25 +0.25 - 0.13)	<b>RoHS Compliant</b> Tin Plated over Non-Magnetic Barrier Termination

# Suggested Mounting Pad Dimensions



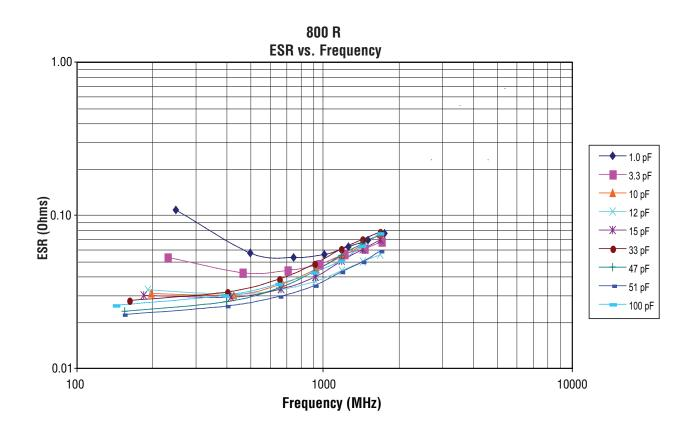
### AMERICAN TECHNICAL CERAMICS

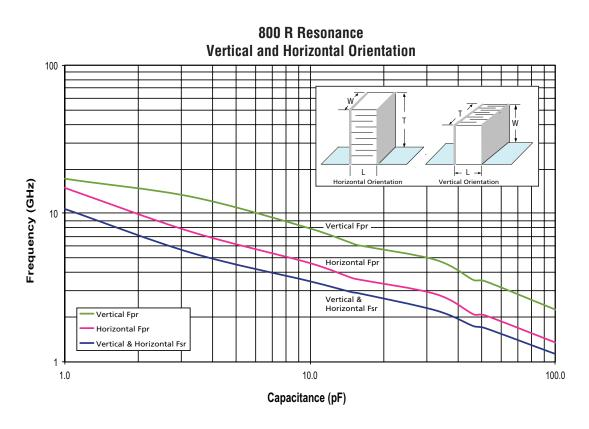
ATC North America sales@atceramics.com

ATC Europe saleseur@atceramics.com

ATC Asia sales@atceramics-asia.com

# ATC 800 R Series NPO Ceramic Ultra-Low ESR Multilayer Capacitors





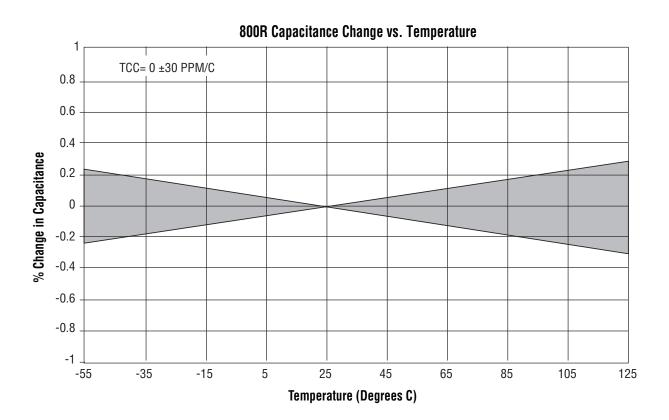
AMERICAN TECHNICAL CERAMICS

ATC North America sales@atceramics.com

ATC Europe saleseur@atceramics.com

ATC Asia sales@atceramics-asia.com

### ATC 800 R Performance Data



Sales of ATC products are subject to the terms and conditions contained in American Technical Ceramics Corp. Terms and Conditions of Sale (ATC document #001-992). Copies of these terms and conditions will be provided upon request. They may also be viewed on ATC's website at www.atceramics.com/productfinder/default.asp. Click on the link for Terms and Conditions of Sale.

ATC has made every effort to have this information as accurate as possible. However, no responsibility is assumed by ATC for its use, nor for any infringements of rights of third parties which may result from its use. ATC reserves the right to revise the content or modify its product without prior notice.

© 2006 American Technical Ceramics Corp. All Rights Reserved.

ATC # 001-1029 Rev. N, 7/20

AMERICAN TECHNICAL CERAMICS

ATC North America sales@atceramics.com

ATC Europe saleseur@atceramics.com

ATC Asia sales@atceramics-asia.com