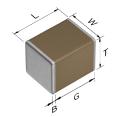
Multilayer Ceramic Chip Capacitors CGA6M3X7R2E224K200AE

RoHS Reach Halogen Free Pb Free

TDK item description CGA6M3X7R2E224KT***S

Applications	Automotive Grade	
Feature	AEC-Q200 AEC-Q200 Mid Mid Voltage (100 to 630V)	
	Soft Soft Termination	
Series	CGA6(3225) [EIA 1210]	
Status	Production	



	Size
Length(L)	3.20mm +0.50,-0.40mm
Width(W)	2.50mm ±0.30mm
Thickness(T)	2.00mm +0.30,-0.20mm
Terminal Width(B)	0.20mm Min.
Terminal Spacing(G)	
Recommended Land Pattern (PA)	2.00mm to 2.40mm
Recommended Land Pattern (PB)	1.00mm to 1.20mm
Recommended Land Pattern (PC)	1.90mm to 2.50mm

Electrical Characteristics		
Capacitance	220nF ±10%	
Rated Voltage	250VDC	
Temperature Characteristic	X7R(±15%)	
Dissipation Factor (Max.)	3%	
Insulation Resistance (Min.)	2272ΜΩ	

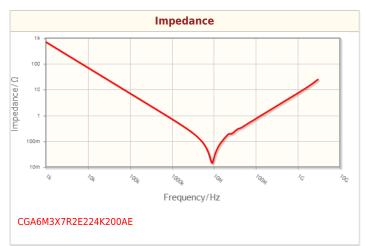
Other	
Soldering Method	Reflow
AEC-Q200	YES
Packing	Embossed (Plastic)Taping [180mm Reel]
Package Quantity	1000pcs

 $^{!\ \}mbox{Images}$ are for reference only and show exemplary products.

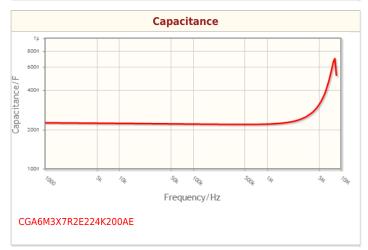
[!] This PDF document was created based on the data listed on the TDK Corporation website.

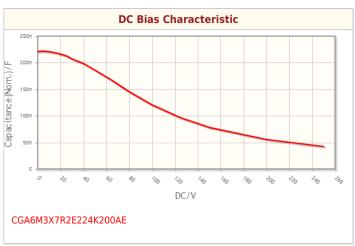
 $^{! \ \}mbox{\ensuremath{\mathsf{III}}}$ specifications are subject to change without notice.

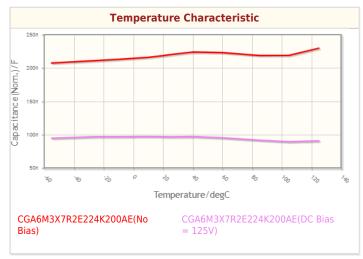
Characteristic Graphs(This is reference data, and does not guarantee the products characteristics.)

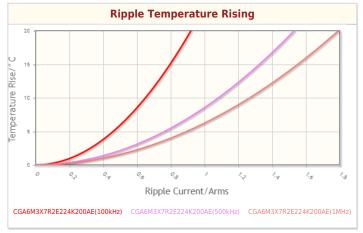












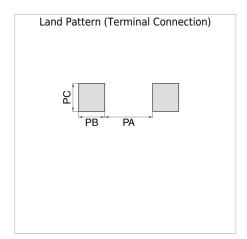
[!] Images are for reference only and show exemplary products.

[!] This PDF document was created based on the data listed on the TDK Corporation website.

[!] All specifications are subject to change without notice.

RoHS Reach Halogen Free Pb Free

Associated Images



 $^{!\ \}mbox{Images}$ are for reference only and show exemplary products.

[!] This PDF document was created based on the data listed on the TDK Corporation website.

[!] All specifications are subject to change without notice.