

July 2019


MULTILAYER CERAMIC CHIP CAPACITORS

Commercial grade, low profile

CGB series

CGB1	0603 [0201 inch]
CGB2	1005 [0402 inch]
CGB3	1608 [0603 inch]
CGB4	2012 [0805 inch]

* Dimensions code: JIS[EIA]



REMINDERS FOR USING THESE PRODUCTS

Before using these products, be sure to request the delivery specifications.

SAFETY REMINDERS

Please pay sufficient attention to the warnings for safe designing when using this products.

▲ REMINDERS

1. The products listed on this catalog are intended for use in general electronic equipment (AV equipment, telecommunications equipment, home appliances, amusement equipment, computer equipment, personal equipment, office equipment, measurement equipment, industrial robots) under a normal operation and use condition.

The products are not designed or warranted to meet the requirements of the applications listed below, whose performance and/or quality require a more stringent level of safety or reliability, or whose failure, malfunction or trouble could cause serious damage to society, person or property.

If you intend to use the products in the applications listed below or if you have special requirements exceeding the range or conditions set forth in the each catalog, please contact us.

- (1) Aerospace/aviation equipment
- (2) Transportation equipment (cars, electric trains, ships, etc.)
- (3) Medical equipment (excepting Pharmaceutical Affairs Law classification Class1,2)
- (4) Power-generation control equipment
- (5) Atomic energy-related equipment
- (6) Seabed equipment
- (7) Transportation control equipment

- (8) Public information-processing equipment
- (9) Military equipment
- (10) Electric heating apparatus, burning equipment
- (11) Disaster prevention/crime prevention equipment
- (12) Safety equipment
- (13) Other applications that are not considered general-purpose applications

When designing your equipment even for general-purpose applications, you are kindly requested to take into consideration securing protection circuit/device or providing backup circuits in your equipment.

- 2. We may modify products or discontinue production of a product listed in this catalog without prior notification.
- 3. We provide "Delivery Specification" that explain precautions for the specifications and safety of each product listed in this catalog. We strongly recommend that you exchange these delivery specifications with customers that use one of these products.
- 4. If you plan to export a product listed in this catalog, keep in mind that it may be a restricted item according to the "Foreign Exchange and Foreign Trade Control Law". In such cases, it is necessary to acquire export permission in harmony with this law.
- 5. Any reproduction or transferring of the contents of this catalog is prohibited without prior permission from our company.
- 6. We are not responsible for problems that occur related to the intellectual property rights or other rights of our company or a third party when you use a product listed in this catalog. We do not grant license of these rights.
- 7. This catalog only applies to products purchased through our company or one of our company's official agencies. This catalog does not apply to products that are purchased through other third parties.

Notice: Effective January 2013, TDK will use a new catalog number which adds product thickness and packaging specification detail. This new catalog number should be referenced on all catalog orders going forward, and is not applicable for OEM part number orders.

Please be aware the last five digits of the catalog number will differ from the item description (internal control number) on the product label.

Contact your local TDK Sales representative for more information.

(Example)

Catalog issued date	Catalog number	Item description (on delivery label)	
Prior to January 2013	C1608C0G1E103J(080AA)	C1608C0G1E103JT000N	
January 2013 and later	C1608C0G1E103J080AA	C1608C0G1E103JT000N	

公TDK

CGB series

Low profile

Type: CGB1/0603 [0201 inch], CGB2/1005 [0402 inch], CGB3/1608 [0603 inch] CGB4/2012 [0805 inch]


SERIES OVERVIEW

Low profile CGB series, commercial grade of TDK's multilayer ceramic chip capacitor, is a product whose thickness is lower than general type, so this is ideal for height-restricted applications such as smartphone and mobile devices. The available maximum height is from 0.22 to 0.65 mm and the capacitance range is up to 10μ F.

FEATURES

- Available in five kind of maximum height: 0.22, 0.33, 0.50, 0.55, 0.65mm
- Available in four case sizes: 0603, 1005, 1608, 2012mm

SHAPE & DIMENSIONS



L	Body length
W	Body width
Т	Body height
В	Terminal width
G	Terminal spacing

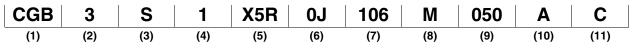
					Dimensions in mm
Туре	L	W	Т	В	G
CGB1	0.60±0.03	0.30±0.03	0.19±0.03	0.10min.	0.20min.
CGB2	1.00±0.05	0.50±0.05	0.30±0.03	0.10min.	0.30min.
CGB3	1.60±0.10	0.80±0.10	0.50±0.05	0.20min.	0.30min.
CGB4	2.00±0.20	1.25±0.20	0.50±0.05	0.20min.	0.50min.
*Dimens	*Dimensional tolerances are typical values.				

- APPLICATIONS
- Ideal for height-restricted applications such as smartphone and mobile devices

RoHS

⊗TDK

Br



(1) Series

(2) Dimensions L x W (mm)

Code	EIA	Length	Width	Terminal width
1	CC0201	0.60	0.30	0.10 min.
2	CC0402	1.00	0.50	0.10 min.
3	CC0603	1.60	0.80	0.20min.
4	CC0805	2.00	1.25	0.20min.

(3) Thickness code

Code	Thickness
Т	0.22 mm max.
A	0.33 mm max.
S	0.50 mm max.
В	0.55 mm max.
С	0.65 mm max.

(4) Voltage condition for life test

Symbol	Condition	
1	1 × R.V.	
3	1.5 × R.V.	

(5) Temperature characteristics

Temperature characteristics	Capacitance change	Temperature range
JB	±10%	–25 to +85°C
X5R	±15%	–55 to +85°C
X6S	±22%	–55 to +105°C
X7R	±15%	–55 to +125°C
X7S	±22%	–55 to +125°C

(6) Rated voltage (DC)

Code	Voltage (DC)	
0G	4.0V	
OJ	6.3V	
1A	10V	
1C	16V	
1E	25V	

(7) Nominal capacitance (pF)

The capacitance is expressed in three digit codes and in units of pico Farads (pF). The first and second digits identify the first and second significant figures of the capacitance. The third digit identifies the multiplier. R designates a decimal point.

(Example)0R5 = 0.5pF 101 = 100pF 225 = 2,200,000pF = 2.2µF

(8) Capacitance tolerance

Code	Tolerance	
K	±10%	
М	±20%	

(9) Thickness

Code	Thickness
022	0.22 mm max.
033	0.33 mm max.
050	0.50 mm max.
055	0.55 mm max.
065	0.65 mm max.

(10) Packaging style

Code	Style
A	178mm reel, 4mm pitch
В	178mm reel, 2mm pitch

(11) Special reserved code

Code	Description	
B,C	TDK internal code	

A Please be sure to request delivery specifications that provide further details on the features and specifications of the products for proper and safe use. Please note that the contents may change without any prior notice due to reasons such as upgrading.

公TDK

MULTILAYER CERAMIC CHIP CAPACITORS

Capacitance range chart

Capacitar	X5R	X6S	
(pF)	0J (6.3V)	0G (4V)	
100,000	104		
Standard thickn	0	.22 mm	

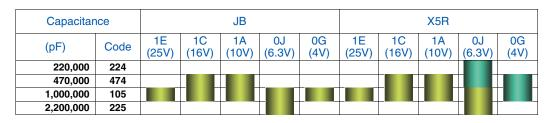
For details such as the catalog numbers, please refer to the capacitance range table on page 7 and after.

Capacitance range chart

CGB2/1005 [0402 inch]

CGB3/1608 [0603 inch]

CGB1/0603 [0201 inch]



Capacitar		X6S	X7S			
(pF)	Code	1A (10V)	0J (6.3V)	0G (4V)	0J (6.3V)	0G (4V)
220,000	224					
470,000	474					
1,000,000	105					
Standard thickn).22 mm		0.33 n	าท	

For details such as the catalog numbers, please refer to the capacitance range table on page 7 and after.

Capacitance range chart

Capacitan	ice	JB				X5R					
(pF)	Code	1E (25V)	1C (16V)	1A (10V)	0J (6.3V)	0G (4V)	1E (25V)	1C (16V)	1A (10V)	0J (6.3V)	0G (4V)
470,000	474										
1,000,000	105										
2,200,000	225										
4,700,000	475										
10,000,000	106										

Capacitar		X	SS		X7R		X7S	
(pF)	Code	1C (16V)	1A (10V)	0J (6.3V)	0G (4V)	1A (10V)	0J (6.3V)	0G (4V)
1,000,000	105							
2,200,000	225							
4,700,000	475							
Standard thickn	0.50 mm 0.55				nm			

For details such as the catalog numbers, please refer to the capacitance range table on page 7 and after.

A Please be sure to request delivery specifications that provide further details on the features and specifications of the products for proper and safe use. Please note that the contents may change without any prior notice due to reasons such as upgrading.

公TDK

MULTILAYER CERAMIC CHIP CAPACITORS

0.55 mm

Capacitance range chart

CGB4/2012 [0805 inch]

Capacitar	Capacitance		JB		X5R		X6S		X7R			
(pF)	Code	1E (25V)	1C (16V)	1A (10V)	1E (25V)	1C (16V)	1A (10V)	1C (16V)	1A (10V)	0J (6.3V)	1A (10V)	0J (6.3V)
1,000,000	105											
2,200,000	225											

Standard thickness

For details such as the catalog numbers, please refer to the capacitance range table on page 7 and after.

A Please be sure to request delivery specifications that provide further details on the features and specifications of the products for proper and safe use. Please note that the contents may change without any prior notice due to reasons such as upgrading.

⊗TDK

Capacitance range table

Temperature characteristics: JB (-25 to +85°C, ±10%)

Capacitance	Dimonoiono	Thickness	Capacitance	Catalog number			
Capacitance	Dimensions	(mm)	tolerance	Rated voltage Edc: 25V	Rated voltage Edc: 16V	Rated voltage Edc: 10V	Rated voltage Edc: 6.3V
	1005	0.33max.	±10%		CGB2A1JB1C474K033BC	CGB2A3JB1A474K033BB	
470nF	1005	0.33max.	±20%		CGB2A1JB1C474M033BC	CGB2A3JB1A474M033BB	
4700F	1608	0.55max.	±10%	CGB3B3JB1E474K055AB			
	1000	0.55max.	±20%	CGB3B3JB1E474M055AB			
	1005	0.33max.	±10%	CGB2A1JB1E105K033BC	CGB2A1JB1C105K033BC	CGB2A1JB1A105K033BC	CGB2A3JB0J105K033BB
	1005	0.55max.	±20%	CGB2A1JB1E105M033BC	CGB2A1JB1C105M033BC	CGB2A1JB1A105M033BC	CGB2A3JB0J105M033BB
1µF	1609	1608 0.55max.	±10%	CGB3B1JB1E105K055AC	CGB3B3JB1C105K055AB		
ιμr	1008	0.55max.	±20%	CGB3B1JB1E105M055AC	CGB3B3JB1C105M055AB		
	2012	0.55max.	±10%	CGB4B3JB1E105K055AB			
		0.5511187.	±20%	CGB4B3JB1E105M055AB			
	1005	0.33max.	±20%				CGB2A1JB0J225M033BC
	1608	0.55max.	±10%		CGB3B1JB1C225K055AC	CGB3B3JB1A225K055AB	
2.2µF	1008	0.55max.	±20%		CGB3B1JB1C225M055AC	CGB3B3JB1A225M055AB	
	2012	0.55max.	±10%	CGB4B1JB1E225K055AC	CGB4B3JB1C225K055AB	CGB4B3JB1A225K055AB	
	2012	0.55max.	±20%	CGB4B1JB1E225M055AC	CGB4B3JB1C225M055AB	CGB4B3JB1A225M055AB	
4.7µF	1608	0.55max.	±10%			CGB3B1JB1A475K055AC	CGB3B3JB0J475K055AB
4.7µr	1008	0.55max.	±20%			CGB3B1JB1A475M055AC	CGB3B3JB0J475M055AB
10µF	1608 -	0.50max.	±20%				CGB3S1JB0J106M050AC
тоμн	1006 -	0.65max.	±20%				CGB3C1JB0J106M065AC

Consoitonoo	Dimensions	Thickness	Capacitance	Catalog number
Capacitance	Dimensions	(mm)	tolerance	Rated voltage Edc: 4V
1uF	1005	0.33max.	±10%	CGB2A3JB0G105K033BB
ιμ Γ	1005	0.33max.	±20%	CGB2A3JB0G105M033BB
10µF	1608	0.50max.	±20%	CGB3S3JB0G106M050AB

A Please be sure to request delivery specifications that provide further details on the features and specifications of the products for proper and safe use. Please note that the contents may change without any prior notice due to reasons such as upgrading.

(7/9)

Capacitance range table

Temperature characteristics: X5R (-55 to +85°C, ±15%)

Canacitanaa	Dimensions	Thickness	Capacitance	Catalog number			
Capacitatice	Dimensions	(mm)	tolerance	Rated voltage Edc: 25V	Rated voltage Edc: 16V	Rated voltage Edc: 10V	Rated voltage Edc: 6.3V
100nF	0603	0.22max.	±20%				CGB1T3X5R0J104M022BB
220nF	1005	0.22max.	±20%				CGB2T3X5R0J224M022BB
		0.22max.	±20%				CGB2T3X5R0J474M022BB
	1005	0.33max.	±10%		CGB2A1X5R1C474K033BC	CGB2A3X5R1A474K033BB	
470nF			±20%		CGB2A1X5R1C474M033BC	CGB2A3X5R1A474M033BB	
	1000	0.55	±10%	CGB3B3X5R1E474K055AB			
	1608	0.55max.	±20%	CGB3B3X5R1E474M055AB			
	1005	6 0.33max.	±10%	CGB2A1X5R1E105K033BC	CGB2A1X5R1C105K033BC	CGB2A1X5R1A105K033BC	CGB2A3X5R0J105K033BB
	1005		±20%	CGB2A1X5R1E105M033BC	CGB2A1X5R1C105M033BC	CGB2A1X5R1A105M033BC	CGB2A3X5R0J105M033BB
1E	1608	0.55max.	±10%	CGB3B1X5R1E105K055AC	CGB3B3X5R1C105K055AB		
1µF	1608	0.55max.	±20%	CGB3B1X5R1E105M055AC	CGB3B3X5R1C105M055AB		
	0010	0.55	±10%	CGB4B3X5R1E105K055AB			
	2012	0.55max.	±20%	CGB4B3X5R1E105M055AB			
	1005	0.33max.	±20%				CGB2A1X5R0J225M033BC
	1000	0.55	±10%		CGB3B1X5R1C225K055AC	CGB3B3X5R1A225K055AB	
2.2µF	1608	0.55max.	±20%		CGB3B1X5R1C225M055AC	CGB3B3X5R1A225M055AB	
	0010	0.55	±10%	CGB4B1X5R1E225K055AC	CGB4B3X5R1C225K055AB	CGB4B3X5R1A225K055AB	
	2012	0.55max.	±20%	CGB4B1X5R1E225M055AC	CGB4B3X5R1C225M055AB	CGB4B3X5R1A225M055AB	
4 7.5	1609	0 EEmov	±10%			CGB3B1X5R1A475K055AC	CGB3B3X5R0J475K055AB
4.7µF	1608	0.55max.	±20%			CGB3B1X5R1A475M055AC	CGB3B3X5R0J475M055AB
10.5	1609	0.50max.	±10%				CGB3S1X5R0J106M050AC
10µF	1608 -	0.65max.	±20%				CGB3C1X5R0J106M065AC

Conseitence	Dimonsions	Thickness	Capacitance	Catalog number
Capacitance	Dimensions	(mm)	tolerance	Rated voltage Edc: 4V
470nF	1005	0.22max.	±20%	CGB2T1X5R0G474M022BC
		0.22max.	±20%	CGB2T1X5R0G105M022BC
1µF	1005	0.33max.	±10%	CGB2A3X5R0G105K033BB
		0.33max.	±20%	CGB2A3X5R0G105M033BB
10µF	1608	0.50max.	±20%	CGB3S3X5R0G106M050AB

A Please be sure to request delivery specifications that provide further details on the features and specifications of the products for proper and safe use. Please note that the contents may change without any prior notice due to reasons such as upgrading.

⊗TDK

MULTILAYER CERAMIC CHIP CAPACITORS

Capacitance range table

Temperature characteristics: X6S (-55 to +105°C, ±22%)

Conseitence	Dimonoiono	Thickness	Capacitance	Catalog number			
Capacitance	Dimensions	(mm)	tolerance	Rated voltage Edc: 16V	Rated voltage Edc: 10V	Rated voltage Edc: 6.3V	Rated voltage Edc: 4V
100nF	0603	0.22max.	±20%				CGB1T3X6S0G104M022BB
220nF	1005	0.22max.	±20%				CGB2T1X6S0G224M022BC
		0.22max.	±10%				CGB2T1X6S0G474M022BC
470nF	1005	0.33max.	±10%		CGB2A1X6S1A474K033BC	CGB2A3X6S0J474K033BB	CGB2A1X6S0G474K033BC
		0.33max.	±20%		CGB2A1X6S1A474M033BC	CGB2A3X6S0J474M033BB	CGB2A1X6S0G474M033BC
	1005	0.22max.	±20%				CGB2T1X6S0G105M022BC
		0.33max.	±10%		CGB2A1X6S1A105K033BC	CGB2A1X6S0J105K033BC	CGB2A1X6S0G105K033BC
1µF		0.551114X.	±20%		CGB2A1X6S1A105M033BC	CGB2A1X6S0J105M033BC	CGB2A1X6S0G105M033BC
	1608	0.55max.	±10%	CGB3B1X6S1C105K055AC	CGB3B3X6S1A105K055AB		
	1008	0.55max.	±20%	CGB3B1X6S1C105M055AC	CGB3B3X6S1A105M055AB		
	1608	0 EEmov	±10%		CGB3B1X6S1A225K055AC	CGB3B3X6S0J225K055AB	CGB3B3X6S0G225K055AB
2.2µF	1000	0.55max.	±20%		CGB3B1X6S1A225M055AC	CGB3B3X6S0J225M055AB	CGB3B3X6S0G225M055AB
2.2µF	2012	0.55max.	±10%	CGB4B1X6S1C225K055AC	CGB4B3X6S1A225K055AB	CGB4B3X6S0J225K055AB	
	2012	0.55max.	±20%	CGB4B1X6S1C225M055AC	CGB4B3X6S1A225M055AB	CGB4B3X6S0J225M055AB	
4.7µF	1609	0.55max.	±10%				CGB3B1X6S0G475K055AC
4.7µF	1608	0.55max.	±20%				CGB3B1X6S0G475M055AC

Capacitance range table

Temperature characteristics: X7R (-55 to +125°C, ±15%)

Capacitance Dimensions		Thickness	Capacitance	Catalog number	
		(mm)	tolerance	Rated voltage Edc: 10V	Rated voltage Edc: 6.3V
1uF	1µF 1608	0.55max.	±10%	CGB3B1X7R1A105K055AC	CGB3B3X7R0J105K055AB
ιμг	1000	0.55max.	±20%	CGB3B1X7R1A105M055AC	CGB3B3X7R0J105M055AB
0.0vF	0.0.F 0010	0 EEmov	±10%	CGB4B1X7R1A225K055AC	CGB4B3X7R0J225K055AB
2.2µF	2012	0.55max.	±20%	CGB4B1X7R1A225M055AC	CGB4B3X7R0J225M055AB

Capacitance range table

Temperature characteristics: X7S (-55 to +125°C, ±22%)

Capacitance	Dimensions	Thickness (mm)	Capacitance _ tolerance	Catalog number	
				Rated voltage Edc: 6.3V	Rated voltage Edc: 4V
470nF	1005	0.33max.	±10%		CGB2A1X7S0G474K033BC
			±20%		CGB2A1X7S0G474M033BC
1µF	1005	0.33max.	±10%	CGB2A1X7S0J105K033BC	CGB2A1X7S0G105K033BC
			±20%	CGB2A1X7S0J105M033BC	CGB2A1X7S0G105M033BC
2.2µF	1608	0.55max.	±10%		CGB3B1X7S0G225K055AC
			±20%		CGB3B1X7S0G225M055AC

A Please be sure to request delivery specifications that provide further details on the features and specifications of the products for proper and safe use. Please note that the contents may change without any prior notice due to reasons such as upgrading.

⊗TDK