## **Wultilayer Ceramic Chip Capacitors** C3216C0G2J151J060AA

## TDK item description C3216C0G2J151JT\*\*\*\*

Applications	Commercial Grade Please refer to Part No. <u>CGA5C4C0G2J151J060AA</u> for Automotive use.	
Feature	Mid Voltage (100 to 630V)	
Series	C3216 [EIA 1206]	G
Status	Production	В

	Size
Length(L)	3.20mm ±0.20mm
Width(W)	1.60mm ±0.20mm
Thickness(T)	0.60mm ±0.15mm
Terminal Width(B)	0.20mm Min.
Terminal Spacing(G)	1.00mm Min.
Decommonded Land Dattorn (DA)	2.10mm to 2.50mm(Flow Soldering)
Recommended Land Pattern (PA)	2.00mm to 2.40mm(Reflow Soldering)
Recommended Land Pattern (PB)	1.10mm to 1.30mm(Flow Soldering)
	1.00mm to 1.20mm(Reflow Soldering)
Recommended Land Pattern (PC)	1.00mm to 1.30mm(Flow Soldering)
	1.10mm to 1.60mm(Reflow Soldering)

Electrical Characteristics		
Capacitance	150pF ±5%	
Rated Voltage	630VDC	
Temperature Characteristic	C0G(0±30ppm/°C)	
Q (Min.)	1000	
Insulation Resistance (Min.)	10000ΜΩ	

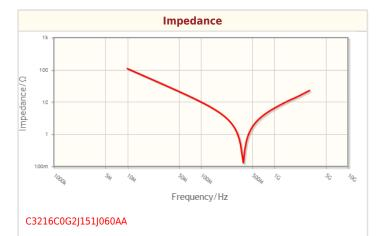
Other	
Coldering Mathed	Wave (Flow)
Soldering Method	Reflow
AEC-Q200	NO
Packing	Punched (Paper)Taping [180mm Reel]
Package Quantity	4000pcs

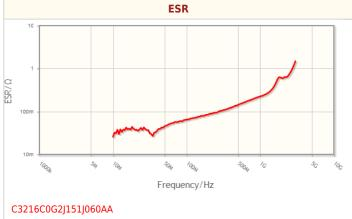
! Images are for reference only and show exemplary products.

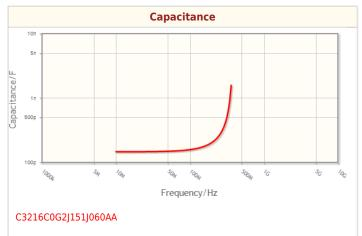
! This PDF document was created based on the data listed on the TDK Corporation website.

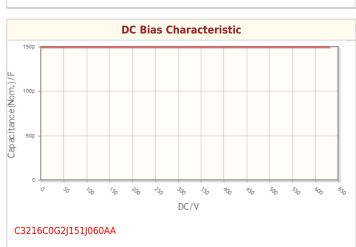
! All specifications are subject to change without notice.

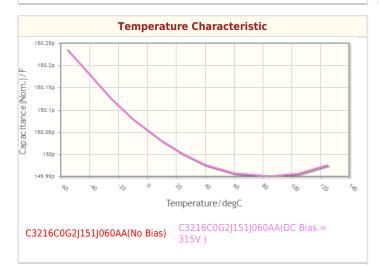
## Characteristic Graphs(This is reference data, and does not guarantee the products characteristics.)











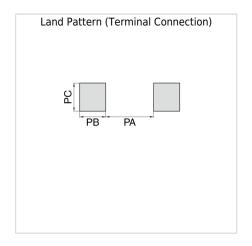
! Images are for reference only and show exemplary products.

! This PDF document was created based on the data listed on the TDK Corporation website.

! All specifications are subject to change without notice.

RoHS Reach Halogen Free Pb Free

## Associated Images



 $!\ \mbox{Images}$  are for reference only and show exemplary products.

! This PDF document was created based on the data listed on the TDK Corporation website.

! All specifications are subject to change without notice.