



Circulator SMD

CU4S0506 Series

5x5mm*

* Dimensions Code JIS

▲ Caution

The products in this catalog are not recommended for new design.

Please refer to our Web site about replacement information.

RF Components

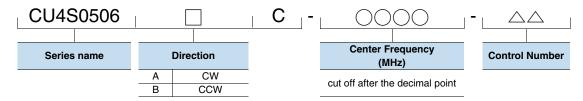


Circulator SMD

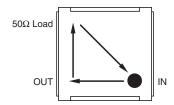
Product compatible with RoHS directive

Overview of CU4S0506 Series

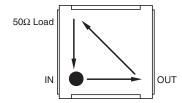
PART NUMBER CONSTRUCTION



□ DIRECTION OF CIRCULATION ClockWise(CW): A



CounterClockWise(CCW): B



■TEMPERATURE RANGE

Operating temperature	Storage temperature			
(°C)	(°C)			
−35 to +85	-40 to +85			

RoHS Directive Compliant Product: See the following for more details related to RoHS Directive compliant products. http://product.tdk.com/en/environment/rohs/

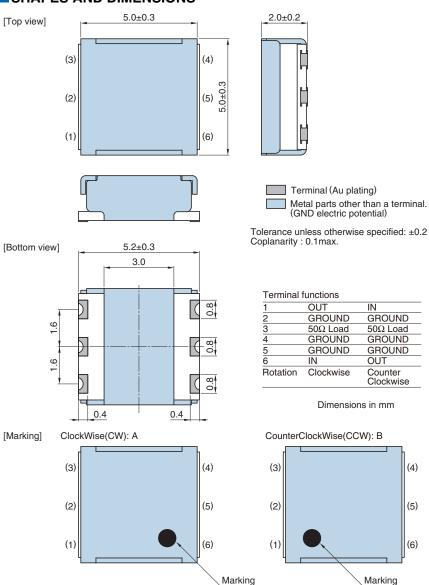
[•] All specifications are subject to change without notice.

[•] Before using these products, be sure to request the delivery specifications.



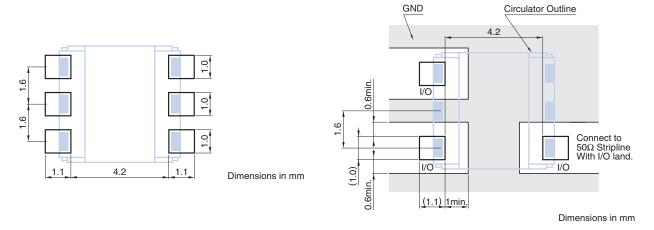
CU4S0506 Series

SHAPES AND DIMENSIONS



■ RECOMMENDED LAND PATTERN

■ RECOMMENDED PC BOARD PATTERN



- All specifications are subject to change without notice.
- Before using these products, be sure to request the delivery specifications.

公TDK

CU4S0506 Series

ELECTRICAL CHARACTERISTICS

Frequency ange	Center frequency	Isolation	Insertion loss	V.S.W.R. Zo=50 Ω	Handling power	Part Number		
MHz)	(MHz)	(dB) min.	(dB) max.	(W) max. max. ClockWise		ClockWise	CounterClockWise	
699 to 716	707.5	12	1.15	1.7	5	CU4S0506AC-707-00	CU4S0506BC-707-00	
704 to 716	710	12	1.15	1.7	5	CU4S0506AC-710-00	CU4S0506BC-710-00	
716 to 728	722	12	1.15	1.7	5	CU4S0506AC-722-00	CU4S0506BC-722-00	
703 to 748	725.5	12	1.20	1.7	5	CU4S0506AC-725-00	CU4S0506BC-725-00	
718 to 748	733	12	1.20	1.7	5	CU4S0506AC-733-00	CU4S0506BC-733-00	
729 to 746	737.5	12	1.15	1.7	5	CU4S0506AC-737-00	CU4S0506BC-737-00	
734 to 746	740	12	1.15	1.7	5	CU4S0506AC-740-00	CU4S0506BC-740-00	
746 to 756	751	13	0.90	1.6	5	CU4S0506AC-751-00	CU4S0506BC-751-00	
758 to 768	763	13	0.90	1.6	5	CU4S0506AC-763-00	CU4S0506BC-763-00	
758 to 803	780.5	12	1.20	1.7	5	CU4S0506AC-780-00	CU4S0506BC-780-00	
777 to 787	782	13	0.90	1.6	5	CU4S0506AC-782-00	CU4S0506BC-782-00	
773 to 803	788	12	1.20	1.7	5	CU4S0506AC-788-00	CU4S0506BC-788-00	
788 to 798	793	13	0.90	1.6	5	CU4S0506AC-793-00	CU4S0506BC-793-00	
791 to 821	806	11	1.20	1.8	5	CU4S0506AC-806-00	CU4S0506BC-806-00	
807 to 824	815.5	14	0.80	1.6	5	CU4S0506AC-815-00	CU4S0506BC-815-00	
815 to 830	822.5	14	0.80	1.6	5	CU4S0506AC-822-00	CU4S0506BC-822-00	
815 to 845	830	11	1.20	1.8	5	CU4S0506AC-830-00	CU4S0506BC-830-00	
314 to 849	831.5	12	0.95	1.7	5	CU4S0506AC-831-00	CU4S0506BC-831-00	
324 to 849	836.5	12	0.95	1.7	5	CU4S0506AC-836-00	CU4S0506BC-836-00	
330 to 845	837.5	14	0.80	1.6	5	CU4S0506AC-837-00	CU4S0506BC-837-00	
332 to 862	847	11	1.20	1.8	5	CU4S0506AC-847-00	CU4S0506BC-847-00	
852 to 869	860.5	14	0.80	1.6	5	CU4S0506AC-860-00	CU4S0506BC-860-00	
860 to 875	867.5	14	0.80	1.6	5	CU4S0506AC-867-00	CU4S0506BC-867-00	
860 to 890	875	11	1.20	1.8	5	CU4S0506AC-875-00	CU4S0506BC-875-00	
859 to 894	876.5	12	0.95	1.7	5	CU4S0506AC-876-00	CU4S0506BC-876-00	
875 to 890	882.5	14	0.80	1.6	5	CU4S0506AC-882-00	CU4S0506BC-882-00	
880 to 915	897.5	12	0.95	1.7	5	CU4S0506AC-897-00	CU4S0506BC-897-00	
900 to 915	907.5	13	0.80	1.6	5	CU4S0506AC-907-00	CU4S0506BC-907-00	
945 to 960	952.5	13	0.80	1.6	5	CU4S0506AC-952-00	CU4S0506BC-952-00	
427.9 to 1462.9	1445.4	12	0.95	1.7	5	CU4S0506AC-1445-00	CU4S0506BC-1445-00	
475.9 to 1510.9	1493.4	12	0.95	1.7	5	CU4S0506AC-1493-00	CU4S0506BC-1493-00	
525 to 1559	1542	12	0.95	1.7	5	CU4S0506AC-1542-00	CU4S0506BC-1542-00	
626.5 to 1660.5	1643.5	12	0.95	1.7	<u>5</u>	CU4S0506AC-1643-00	CU4S0506BC-1643-00	
710 to 1785	1747.5	13	0.80	1.6	5	CU4S0506AC-1747-00	CU4S0506BC-1747-00	
749.9 to 1784.9	1747.3	15	0.60	1.5	5	CU4S0506AC-1747-00	CU4S0506BC-1747-00	
344.9 to 1879.9	1862.4	15	0.60	1.5	5	CU4S0506AC-1862-00	CU4S0506BC-1862-00	
350 to 1910	1880	14	0.70	1.5	5	CU4S0506AC-1880-00	CU4S0506BC-1880-00	
350 to 1915	1882.5	14	0.70	1.5	5	CU4S0506AC-1882-00	CU4S0506BC-1882-00	
920 to 1980	1950	14	0.70	1.5	5	CU4S0506AC-1852-00	CU4S0506BC-1950-00	
930 to 1990	1960	14	0.70	1.5	5	CU4S0506AC-1950-00	CU4S0506BC-1950-00	
930 to 1995	1960	14	0.70	1.5	<u> </u>	CU4S0506AC-1960-00	CU4S0506BC-1960-00	
010 to 2025	2017.5	15	0.70	1.5	5	CU4S0506AC-1962-00 CU4S0506AC-2017-00	CU4S0506BC-1962-00 CU4S0506BC-2017-00	
	2017.5	15		-	5			
305 to 2315 350 to 2360			0.60	1.5		CU4S0506AC-2310-00	CU4S0506BC-2310-00	
	2355	15	0.60	1.5	5	CU4S0506AC-2355-00	CU4S0506BC-2355-00	
500 to 2570	2535	13	0.75	1.6	5	CU4S0506AC-2535-00	CU4S0506BC-2535-00	
620 to 2690	2655	13	0.75	1.6	5	CU4S0506AC-2655-00	CU4S0506BC-2655-00	

Characteristic Impedance (Ω) : 50(Nominal)

[•] All specifications are subject to change without notice.

[•] Before using these products, be sure to request the delivery specifications.

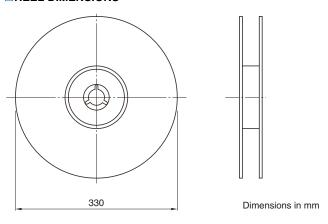
RF Components



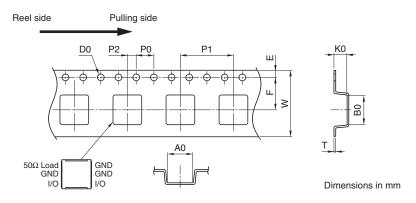
CU4S0506 Series

■PACKAGING STYLE

□REEL DIMENSIONS



TAPE DIMENSIONS



A0	B0	D0	Е	F	P0	P1	P2	W	K0	Т
5.6±0.1	5.6±0.1	1.5+0.1/-0	1.75±0.1	7.5±0.1	4.0±0.1	12.0±0.1	2.0±0.1	16.0+0.3/-0.1	2.6±0.1	0.3±0.05

■PACKAGE QUANTITY

Standard package quantity						
(pieces/reel)						
1000						

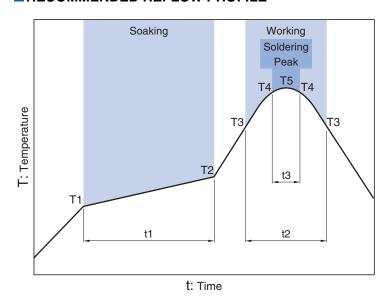
[•] All specifications are subject to change without notice.

[•] Before using these products, be sure to request the delivery specifications.



CU4S0506 Series

■ RECOMMENDED REFLOW PROFILE



Soaking	oaking Working			Soldering	Soldering Peak		
Temp.		Time	Temp.	Time	Temp.	Time	Temp.
T1	T2	t1	Т3	t2	T4	t3	T5
150°C	180°C	60 to 120s	230°C	30 to 60s	250°C	within 10s	260°C max

[•] All specifications are subject to change without notice.

[•] Before using these products, be sure to request the delivery specifications.

RF Components



REMINDERS FOR USING THESE PRODUCTS

Before using these products, be sure to request the delivery specifications.

SAFETY REMINDERS

Please pay sufficient attention to the warnings for safe designing when using these products.

⚠ REMINDERS

Please do not bring the magnet close to the product (Recommending is separating to 50cm or more). An electric characteristic might be deteriorated.

The magnetic field of 5mT or more must not go into the product when you make the magnet approach.

Moreover, please do not touch a soft magnetic material such as iron (Recommending is separating to 10mm or more). An electric characteristic might be deteriorated. An electric characteristic changes when bringing it close within 10mm(reversible change).

There is a leakage of some magnetism (0.3T or less) from the product.

The products listed on this catalog are intended for use in general electronic equipment (AV equipment, telecommunications equipment, home appliances, amusement equipment, computer equipment, personal equipment, office equipment, measurement equipment, industrial robots) under a normal operation and use condition.

The products are not designed or warranted to meet the requirements of the applications listed below, whose performance and/or quality require a more stringent level of safety or reliability, or whose failure, malfunction or trouble could cause serious damage to society, person or property.

Please understand that we are not responsible for any damage or liability caused by use of the products in any of the applications below or for any other use exceeding the range or conditions set forth in this catalog.

- (1) Aerospace/Aviation equipment
- (2) Transportation equipment (cars, electric trains, ships, etc.)
- (3) Medical equipment
- (4) Power-generation control equipment
- (5) Atomic energy-related equipment
- (6) Seabed equipment
- (7) Transportation control equipment

- (8) Public information-processing equipment
- (9) Military equipment
- (10) Electric heating apparatus, burning equipment
- (11) Disaster prevention/crime prevention equipment
- (12) Safety equipment
- (13) Other applications that are not considered general-purpose applications

When using this product in general-purpose applications, you are kindly requested to take into consideration securing protection circuit/ equipment or providing backup circuits, etc., to ensure higher safety.

[•] All specifications are subject to change without notice.

[•] Before using these products, be sure to request the delivery specifications.