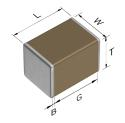
## Multilayer Ceramic Chip Capacitors CGA8M1X7T2J224K200KC

RoHS Reach Halogen Free Pb Free

## TDK item description CGA8M1X7T2J224KT\*\*\*\*

Applications	Automotive Grade	
Feature	AEC-Q200 AEC-Q200 Mid Mid Voltage (100 to 630V)	
Series	CGA8(4532) [EIA 1812]	
Status	Production	



Size			
Length(L)	4.50mm ±0.40mm		
Width(W)	3.20mm ±0.40mm		
Thickness(T)	2.00mm ±0.20mm		
Terminal Width(B)	0.20mm Min.		
Terminal Spacing(G)			
Recommended Land Pattern (PA)	3.10mm to 3.70mm		
Recommended Land Pattern (PB)	1.20mm to 1.40mm		
Recommended Land Pattern (PC)	2.40mm to 3.20mm		

Electrical Characteristics		
Capacitance	220nF ±10%	
Rated Voltage	630VDC	
Temperature Characteristic	X7T(+22,-33%)	
Dissipation Factor (Max.)	2.5%	
Insulation Resistance (Min.)	2272ΜΩ	

Other	
Soldering Method	Reflow
AEC-Q200	YES
Packing	Embossed (Plastic)Taping [180mm Reel]
Package Quantity	1000pcs

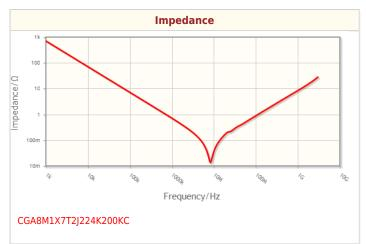
 $<sup>!\ \</sup>mbox{Images}$  are for reference only and show exemplary products.

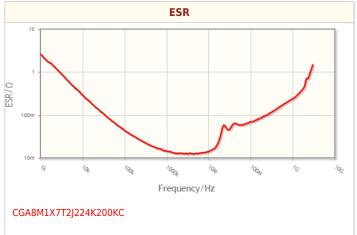
<sup>!</sup> This PDF document was created based on the data listed on the TDK Corporation website.

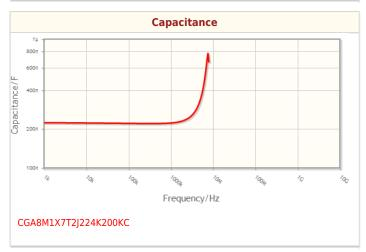
 $<sup>! \ \</sup>mbox{All specifications}$  are subject to change without notice.

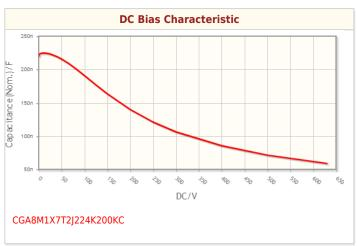


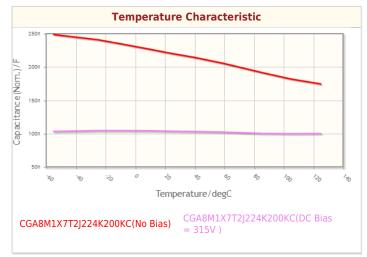
## Characteristic Graphs(This is reference data, and does not guarantee the products characteristics.)













<sup>!</sup> Images are for reference only and show exemplary products.

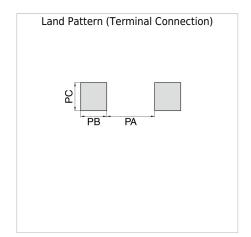
<sup>!</sup> This PDF document was created based on the data listed on the TDK Corporation website.

<sup>!</sup> All specifications are subject to change without notice.

RoHS Reach Halogen Free Pb Free



## **Associated Images**



 $<sup>!\ \</sup>mbox{Images}$  are for reference only and show exemplary products.

<sup>!</sup> This PDF document was created based on the data listed on the TDK Corporation website.

<sup>!</sup> All specifications are subject to change without notice.