Wultilayer Ceramic Chip Capacitors C3225X7R1H225M200AB

TDK item description C3225X7R1H225MT****

Applications	Commercial Grade Please refer to Part No. <u>CGA6M3X7R1H225M200AB</u> for Automotive use.	~~~~	
Feature	General General (Up to 75V)		
Series	C3225 [EIA 1210]		
	Production (Not Recommended for New Design)	B	
Status	Recommended Alternate Part No. : <u>C3225X7R1H225K200AB</u> (Interchangeability is		
	not guaranteed.)		

Size		
Length(L)	3.20mm ±0.40mm	
Width(W)	2.50mm ±0.30mm	
Thickness(T)	2.00mm ±0.20mm	
Terminal Width(B)	0.20mm Min.	
Terminal Spacing(G)		
Recommended Land Pattern (PA)	2.00mm to 2.40mm	
Recommended Land Pattern (PB)	1.00mm to 1.20mm	
Recommended Land Pattern (PC)	1.90mm to 2.50mm	

Electrical Characteristics		
Capacitance	2.2µF ±20%	
Rated Voltage	50VDC	
Temperature Characteristic	X7R(±15%)	
Dissipation Factor (Max.)	5%	
Insulation Resistance (Min.)	227ΜΩ	

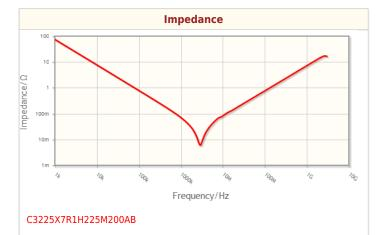
Other	
Soldering Method	Reflow
AEC-Q200	NO
Packing	Embossed (Plastic)Taping [180mm Reel]
Package Quantity	1000pcs

! Images are for reference only and show exemplary products.

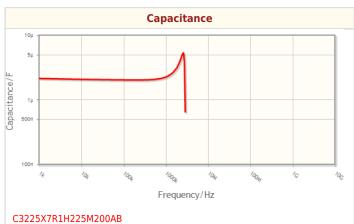
! This PDF document was created based on the data listed on the TDK Corporation website.

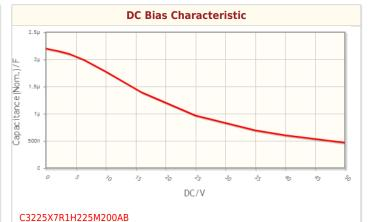
! All specifications are subject to change without notice.

Characteristic Graphs(This is reference data, and does not guarantee the products characteristics.)

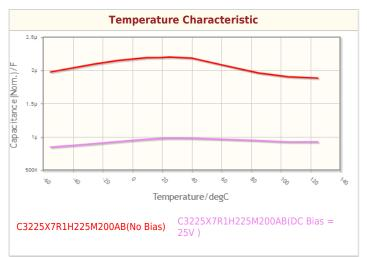


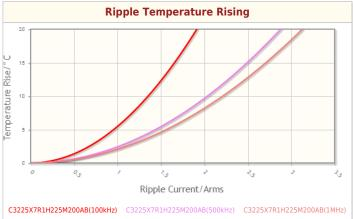












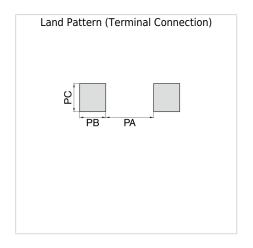
! Images are for reference only and show exemplary products.

! This PDF document was created based on the data listed on the TDK Corporation website.

! All specifications are subject to change without notice.

RoHS Reach Halogen Free Pb Free

Associated Images



 $!\ \mbox{Images}$ are for reference only and show exemplary products.

! This PDF document was created based on the data listed on the TDK Corporation website.

 $! \ \mbox{All specifications} \ \mbox{are subject to change without notice}.$