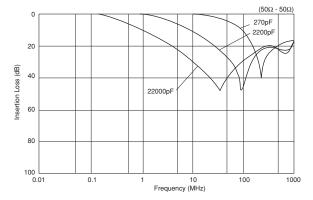
Data Sheet

Leaded EMIFIL[®] (Three-terminal Capacitor type) Standard Type DSN9N/DST9N Series

DSN9N Series

Dimensions

Insertion Loss Characteristics (Main Items)



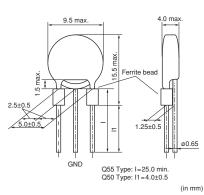
■ Rated Value (□: lead type/packaging code)

Part Number	Capacitance	Rated Voltage	Rated Current	Operating Temperature Range
DSN9NC52A271	270pF ±20%	100Vdc	7A	-25 to +85°C
DSN9NC52A222	2200pF ±20%	100Vdc	7A	-25 to +85°C
DSN9NC51H223	22000pF 50/-20%	50Vdc	7A	-25 to +85°C

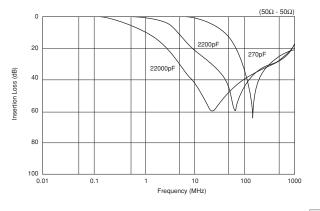
Rated current is 6A for taping type and its lead diameter is phi 0.6mm and three terminal in line arrangement.

DST9N Series

Dimensions



Insertion Loss Characteristics (Main Items)



Continued on the following page. \nearrow

• This data sheet is applied for Lead EMIFIL® Capacitor Type used for General Electronics equipment for your design.

1. This datasheet is downloaded from the website of Murata Manufacturing co., ltd. Therefore, it's specifications are subject to change or our products in it may be discontinued without advance notice. Please check with our sales representatives or product engineers before ordering.

2. This datasheet has only typical specifications because there is no space for detailed specifications. Therefore, please approve our product specifications or transact the approval sheet for product specifications before ordering.

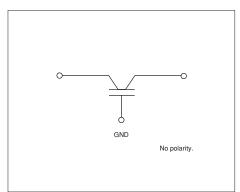
Solution Continued from the preceding page.

■ Rated Value (□: lead type/packaging code)

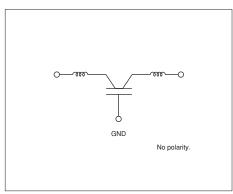
Part Number	Capacitance	Rated Voltage	Rated Current	Operating Temperature Range
DST9NB32A271	270pF ±20%	100Vdc	7A	-25 to +85°C
DST9NC52A271	270pF ±20%	100Vdc	7A	-25 to +85°C
DST9NB32A222	2200pF ±20%	100Vdc	7A	-25 to +85°C
DST9NC52A222	2200pF ±20%	100Vdc	7A	-25 to +85°C
DST9NC51H223	22000pF 50/-20%	50Vdc	7A	-25 to +85°C
DST9ND31H223	22000pF 50/-20%	50Vdc	7A	-25 to +85°C

Rated current is 6A for taping type and its lead diameter is phi 0.6mm and three terminal in line arrangement.

Equivalent Circuit



Equivalent Circuit



Packaging

Minimum Quantity

	Minimum Order Quantity (order in sets only) (Pcs.)			
Part Number	Ammo Pack	ø320mm Paper reel	Bulk (Bag)	
DSN9 Series	2000		250 Q55 500 Q54/Q56	
DST9 Series	1000	_	200 Q55 250 Q50/Q52	

• Lead Type/Packaging

Code	Lead Type	Lead Length* (mm)	Packaging	Series
Q55B		25.0 min.	All series	
Q50B		4.0±0.5	Bulk	DST9N/H
Q52B	Straight	6.0±1.0		DST9N
Q54B		4.0±0.5		DSN6N/9N, DSS6N
Q56B		6.0±1.0		
T41B	Incrimp	4.0±0.5		DSS6N
T51B		25.0 min.		
Q91A		20.0±1.0	Ammo Pack	DSD6N, DSN9N/H, DSS1N
Q92A	Straight	16.5±1.0		DS⊡6N, DS⊡9N/H
Q93A		18.5±1.0		
U21A	Inorimo	16.5±1.0		DSS6N
U31A	Incrimp	18.5±1.0		DOOD

*Lead Distance between Reference and Bottom Planes Except for Bulk.

Continued on the following page.

•This data sheet is applied for Lead EMIFIL® Capacitor Type used for General Electronics equipment for your design.

∴Note:

1. This datasheet is downloaded from the website of Murata Manufacturing co., ltd. Therefore, it's specifications are subject to change or our products in it may be discontinued without advance notice. Please check with our sales representatives or product engineers before ordering.

2. This datasheet has only typical specifications because there is no space for detailed specifications. Therefore, please approve our product specifications or transact the approval sheet for product specifications before ordering.

2



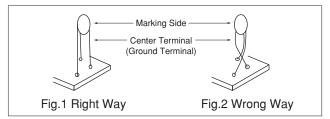
Rating

Do not use products beyond the rated current and rated voltage as this may create excessive heat and deteriorate the insulation resistance.

Soldering and Mounting

- 1. Mounting holes should be designed as specified in these specifications. Other designs than those shown in these specifications may cause cracks in ceramics that may lead to smoking or firing.
- 2. DSN9/DST9/DSN9H/DST9H/VFS9V Series Mounting for PCB. (Applis only to bulk type.)

The form of the mounting hole of the bulk item is a triangle. The product should be inserted and soldered to each hole in the correct way as in Fig.1. (The center terminal and the other terminals become parallel when viewing the product from the side.) Smoking and firing maybe caused by incorrect mounting as in Fig.2. (The center terminal and the other terminals cross when viewing the product from the side.)



3. Take care not to apply any mechanical stress to product body at the lead terminal bending process for product angle adjustment after insertion.

For DST9, please do not bend the lead terminal at the point between the dielectric part and the ferrite bead.

Continued on the following page.

•This data sheet is applied for Lead EMIFIL® Capacitor Type used for General Electronics equipment for your design.

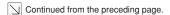
/Note:

1. This datasheet is downloaded from the website of Murata Manufacturing co., ltd. Therefore, it's specifications are subject to change or our products in it may be discontinued without advance notice. Please check with our sales representatives or product engineers before ordering.

2. This datasheet has only typical specifications because there is no space for detailed specifications. Therefore, please approve our product specifications or transact the approval sheet for product specifications before ordering.

Data Sheet

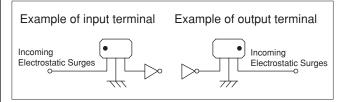
Notice



• Storage and Operating Conditions

<Operating Environment>

- 1. Do not use products in a chemical atmosphere such as chlorine gas, acid or sulfide gas.
- 2. Do not use products near water, oil or organic solvents. Avoid environments where dust or dirt may adhere to the product.
- <Storage and Handling Requirements>
- Storage Period Use the products within 12 months after delivery. Solderability should be checked if this period is exceeded.
- 2. Storage Conditions
- (1) Storage temperature: -10 to 40 degrees C Relative humidity: 15 to 85% Avoid sudden changes in temperature and humidity.
- (2) Do not store products in a chemical atmosphere such as chlorine gas, acid or sulfide gas.
- (3) When restoring taping type (BL01RN1A1F1J), please attach the spacer between the flanges of the reel. The spacer is corrugated paper that is attached when shipping.
- <Using EMIGUARD® effectively>
- Terminal (with mark) should be properly connected to the line of incoming electrostatic surge. (There is polarity.) Otherwise, no effect in ESD suppression can be expected (VFR3V).



2. Products should be used at rated voltage or less and rated current or less.

4

- Products should not be applied for the absorption of surges that have large energy (e.g., induced lightning surges, switching surges) because it is designed for the absorption of electrostatic surges (VFR3V).
- 4. Electrostatic testing should be done on the following conditions (VFR3V).
 - $n \cdot [C / R \cdot V^2]^2 < 8.0 \text{ x}10^5$
 - n: Times applied
 - C: Charging Capacitance (pF)
 - V: Testing Voltage (kV)
 - R: Charging Resistance (Ω)

Soldering and Mounting

1. Washing

Failure and degradation of a product are caused by the washing method. When you wash in conditions that are not in the mounting information, please contact Murata engineering.

2. Soldering

Reliability decreases with improper soldering methods. Please solder by the standard soldering conditions shown in the mounting information.

3. Other

Noise suppression levels resulting from Murata's EMI suppression filters EMIFIL[®] may vary, depending on the circuits and ICs used, type of noise, mounting pattern, lead wire length, mounting location, and other operating conditions. Be sure to check and confirm in advance the noise suppression effect of each filter, in actual circuits, etc. before applying the filter in a commercial-purpose equipment design.

This data sheet is applied for Lead EMIFIL[®] Capacitor Type used for General Electronics equipment for your design.

1. This datasheet is downloaded from the website of Murata Manufacturing co., ltd. Therefore, it's specifications are subject to change or our products in it may be discontinued without advance notice. Please check with our sales representatives or product engineers before ordering.

2. This datasheet has only typical specifications because there is no space for detailed specifications. Therefore, please approve our product specifications or transact the approval sheet for product specifications before ordering.

