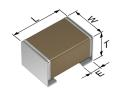
RoHS Reach Halogen Free Pb Free



## Multilayer Ceramic Chip Capacitors CKG45KX7T2W474M290JH

**TDK item description** CKG45KX7T2W474MT\*\*\*\*

Applications	Commercial Grade  Please refer to Part No. CKG45KX7T2W474M290JJ for Automotive use.	
Feature	Mid Mid Voltage (100 to 630V)  Mega MEGACAP Type	
Series	CKG45K(4532) [EIA 1812]	
Status	Production (Not Recommended for New Design)	



	Size
Length(L)	5.00mm ±0.50mm
Width(W)	3.50mm ±0.50mm
Thickness(T)	2.90mm ±0.10mm
Metal-Frame Width(E)	1.10mm ±0.30mm
Recommended Land Pattern (PA)	3.30mm to 3.70mm
Recommended Land Pattern (PB)	1.20mm to 1.50mm
Recommended Land Pattern (PC)	2.70mm to 3.20mm

Electrical Characteristics		
Capacitance	470nF ±20%	
Rated Voltage	450VDC	
Temperature Characteristic	X7T(+22,-33%)	
Dissipation Factor (Max.)	2.5%	
Insulation Resistance (Min.)	1063ΜΩ	

	Other
Soldering Method	Reflow
AEC-Q200	NO
Packing	Embossed (Plastic)Taping [330mm Reel]
Package Quantity	1000pcs

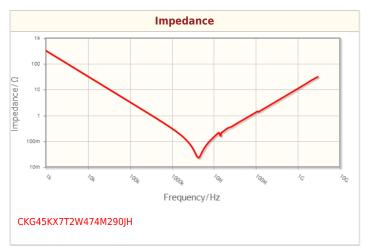
 $<sup>!\ \</sup>mbox{Images}$  are for reference only and show exemplary products.

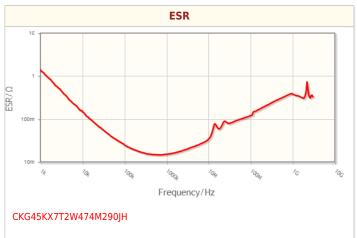
<sup>!</sup> This PDF document was created based on the data listed on the TDK Corporation website.

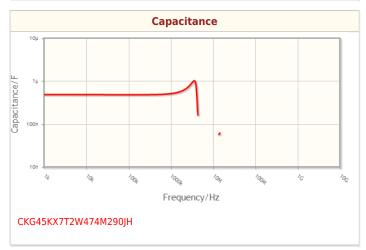
<sup>!</sup> All specifications are subject to change without notice.

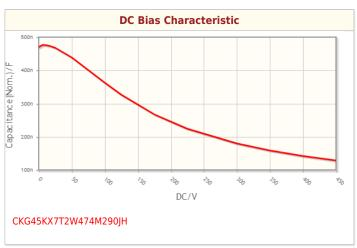


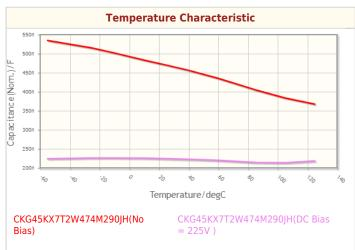
## Characteristic Graphs(This is reference data, and does not guarantee the products characteristics.)

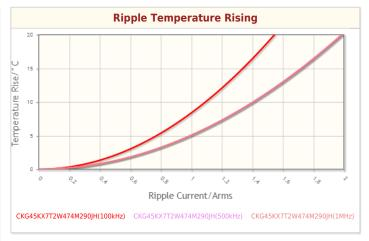












<sup>!</sup> Images are for reference only and show exemplary products.

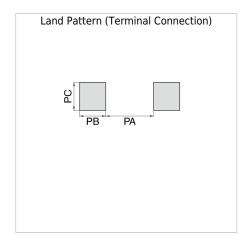
<sup>!</sup> This PDF document was created based on the data listed on the TDK Corporation website.

<sup>!</sup> All specifications are subject to change without notice.

RoHS Reach Halogen Free Pb Free



## **Associated Images**



 $<sup>!\ \</sup>mbox{Images}$  are for reference only and show exemplary products.

<sup>!</sup> This PDF document was created based on the data listed on the TDK Corporation website.

<sup>!</sup> All specifications are subject to change without notice.