Multilayer Ceramic Chip Capacitors CKG45NX7R1C226M500JH

RoHS Reach Halogen Free Pb Free

TDK item description CKG45NX7R1C226MT****

Applications	Commercial Grade	
	Please refer to Part No. <u>CKG45NX7R1C226M500JJ</u> for Automotive use.	
Feature	Mega MEGACAP Type	
Series	CKG45N(4532) [EIA 1812]	
Status	Production (Not Recommended for New Design)	



	Size
Length(L)	5.00mm ±0.50mm
Width(W)	3.50mm ±0.50mm
Thickness(T)	5.00mm ±0.50mm
Metal-Frame Width(E)	1.10mm ±0.30mm
Recommended Land Pattern (PA)	3.30mm to 3.70mm
Recommended Land Pattern (PB)	1.20mm to 1.50mm
Recommended Land Pattern (PC)	2.70mm to 3.20mm

Electrical Characteristics		
Capacitance	22μF ±20%	
Rated Voltage	16VDC	
Temperature Characteristic	X7R(±15%)	
Dissipation Factor (Max.)	5%	
Insulation Resistance (Min.)	4ΜΩ	

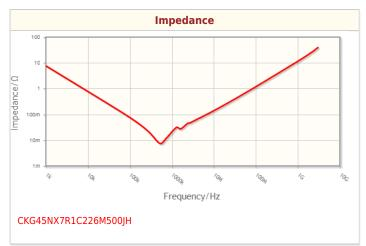
Other		
Soldering Method	Reflow	
AEC-Q200	NO	
Packing	Embossed (Plastic)Taping [330mm Reel]	
Package Quantity	1000pcs	

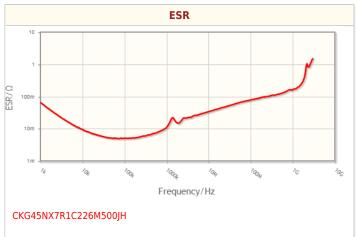
 $^{!\ \}mbox{Images}$ are for reference only and show exemplary products.

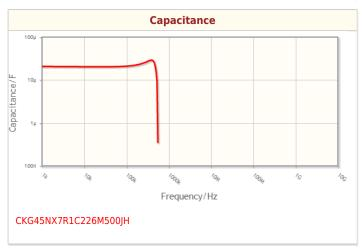
[!] This PDF document was created based on the data listed on the TDK Corporation website.

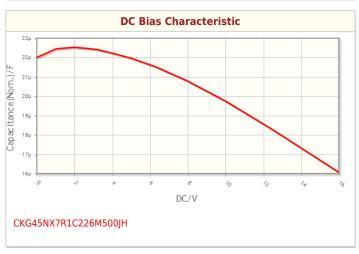
[!] All specifications are subject to change without notice.

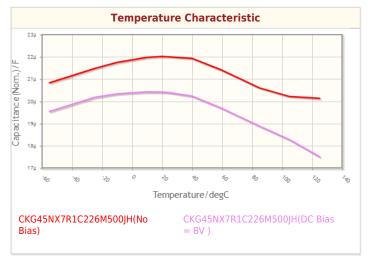
Characteristic Graphs(This is reference data, and does not guarantee the products characteristics.)

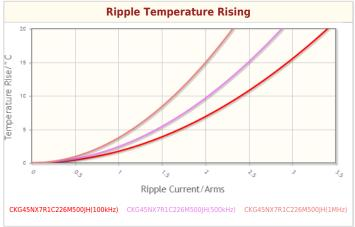












[!] Images are for reference only and show exemplary products.

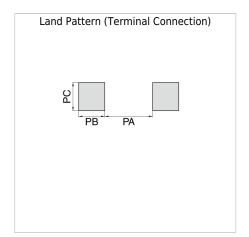
[!] This PDF document was created based on the data listed on the TDK Corporation website.

 $^{! \ {\}sf All \ specifications \ are \ subject \ to \ change \ without \ notice}.$

RoHS Reach Halogen Free Pb Free



Associated Images



 $^{!\ \}mbox{Images}$ are for reference only and show exemplary products.

[!] This PDF document was created based on the data listed on the TDK Corporation website.

[!] All specifications are subject to change without notice.