Wultilayer Ceramic Chip Capacitors CKG45KX7R2E474M290JH

TDK item description CKG45KX7R2E474MT****

Applications	Commercial Grade Please refer to Part No. <u>CKG45KX7R2E474M290JJ</u> for Automotive use.	4
Feature	Mid Voltage (100 to 630V) Mega MEGACAP Type	
Series	CKG45K(4532) [EIA 1812]	
Status	Production (Not Recommended for New Design)	

Size		
Length(L)	5.00mm ±0.50mm	
Width(W)	3.50mm ±0.50mm	
Thickness(T)	2.90mm ±0.10mm	
Metal-Frame Width(E)	1.10mm ±0.30mm	
Recommended Land Pattern (PA)	3.30mm to 3.70mm	
Recommended Land Pattern (PB)	1.20mm to 1.50mm	
Recommended Land Pattern (PC)	2.70mm to 3.20mm	

Electrical Characteristics		
Capacitance	470nF ±20%	
Rated Voltage	250VDC	
Temperature Characteristic	X7R(±15%)	
Dissipation Factor (Max.)	3%	
Insulation Resistance (Min.)	1063ΜΩ	

Other		
Soldering Method	Reflow	
AEC-Q200	NO	
Packing	Embossed (Plastic)Taping [330mm Reel]	
Package Quantity	1000pcs	

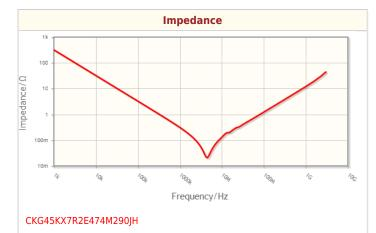
! Images are for reference only and show exemplary products.

! This PDF document was created based on the data listed on the TDK Corporation website.

! All specifications are subject to change without notice.

 $\begin{array}{l} \mbox{Copyright(c) TDK Corporation. All rights reserved.} \\ \mbox{Downloaded from } \hline \mbox{Arrow.com.} \end{array}$

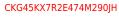
Characteristic Graphs(This is reference data, and does not guarantee the products characteristics.)

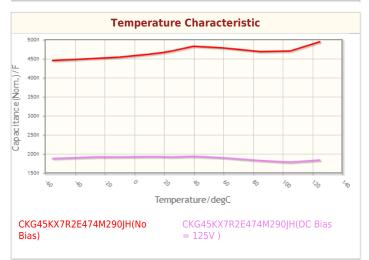


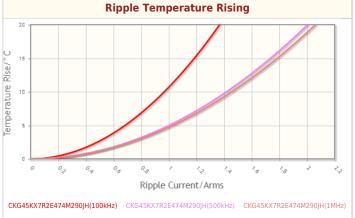


Capacitance









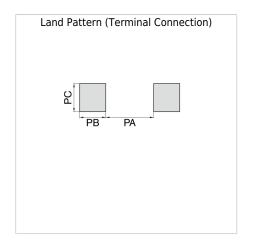
! Images are for reference only and show exemplary products.

! This PDF document was created based on the data listed on the TDK Corporation website.

! All specifications are subject to change without notice.

RoHS Reach Halogen Free Pb Free

Associated Images



! Images are for reference only and show exemplary products.

! This PDF document was created based on the data listed on the TDK Corporation website.

! All specifications are subject to change without notice.