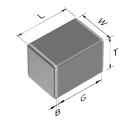
RoHS Reach Halogen Free Pb Free



Multilayer Ceramic Chip Capacitors C4532C0G2J822J160KA

TDK item description C4532C0G2J822JT****

Applications	Commercial Grade Please refer to Part No. CGA8L4C0G2J822J160KA for Automotive use.	
Feature	Mid Voltage (100 to 630V)	
Series	C4532 [EIA 1812]	
Status	Production	



	Size
Length(L)	4.50mm ±0.40mm
Width(W)	3.20mm ±0.40mm
Thickness(T)	1.60mm ±0.20mm
Terminal Width(B)	0.20mm Min.
Terminal Spacing(G)	
Recommended Land Pattern (PA)	3.10mm to 3.70mm
Recommended Land Pattern (PB)	1.20mm to 1.40mm
Recommended Land Pattern (PC)	2.40mm to 3.20mm

Electrical Characteristics		
Capacitance	8.2nF ±5%	
Rated Voltage	630VDC	
Temperature Characteristic	COG(0±30ppm/°C)	
Q (Min.)	1000	
Insulation Resistance (Min.)	10000ΜΩ	

Other	
Soldering Method	Reflow
AEC-Q200	NO
Packing	Embossed (Plastic)Taping [180mm Reel]
Package Quantity	1000pcs

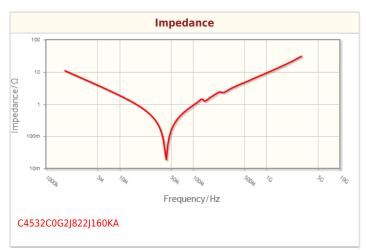
 $^{!\ \}mbox{Images}$ are for reference only and show exemplary products.

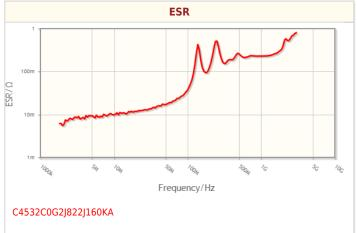
[!] This PDF document was created based on the data listed on the TDK Corporation website.

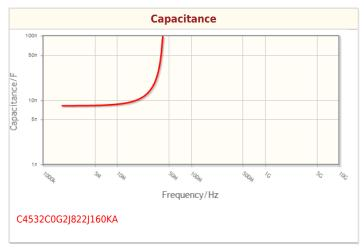
[!] All specifications are subject to change without notice.

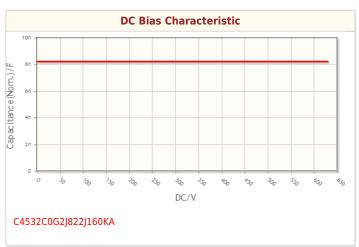
RoHS Reach Halogen Free Pb Free

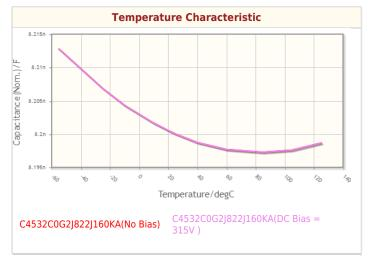
Characteristic Graphs(This is reference data, and does not guarantee the products characteristics.)









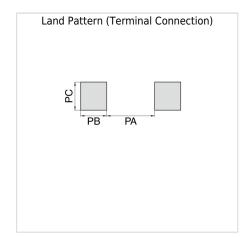


[!] Images are for reference only and show exemplary products.

[!] This PDF document was created based on the data listed on the TDK Corporation website.

[!] All specifications are subject to change without notice.

Associated Images



 $^{!\ \}mbox{Images}$ are for reference only and show exemplary products.

[!] This PDF document was created based on the data listed on the TDK Corporation website.

[!] All specifications are subject to change without notice.