# **<b>&TDK** Multilayer Ceramic Chip Capacitors CGA5L3X7R2E473K160AA

#### TDK item description CGA5L3X7R2E473KT\*\*\*\*

Applications	Automotive Grade	
Feature	AEC-Q200 AEC-Q200 Mid Mid Voltage (100 to 630V)	
Series	CGA5(3216) [EIA 1206]	
Status	Production	B

	Size
Length(L)	3.20mm ±0.20mm
Width(W)	1.60mm ±0.20mm
Thickness(T)	1.60mm ±0.20mm
Terminal Width(B)	0.20mm Min.
Terminal Spacing(G)	1.00mm Min.
Recommended Land Pattern (PA)	2.10mm to 2.50mm(Flow Soldering)
	2.00mm to 2.40mm(Reflow Soldering)
Recommended Land Pattern (PB)	1.10mm to 1.30mm(Flow Soldering)
	1.00mm to 1.20mm(Reflow Soldering)
Recommended Land Pattern (PC)	1.00mm to 1.30mm(Flow Soldering)
	1.10mm to 1.60mm(Reflow Soldering)

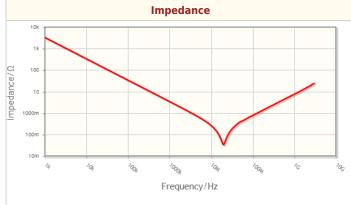
Electrical Characteristics		
Capacitance	47nF ±10%	
Rated Voltage	250VDC	
Temperature Characteristic	X7R(±15%)	
Dissipation Factor (Max.)	3%	
Insulation Resistance (Min.)	10000ΜΩ	

Other	
Coldering Mathed	Wave (Flow)
Soldering Method	Reflow
AEC-Q200	YES
Packing	Embossed (Plastic)Taping [180mm Reel]
Package Quantity	2000pcs

! Images are for reference only and show exemplary products. ! This PDF document was created based on the data listed on the TDK Corporation website.

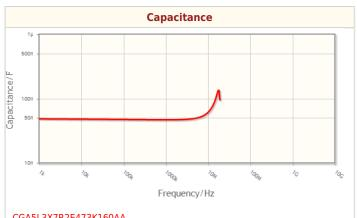
! All specifications are subject to change without notice.

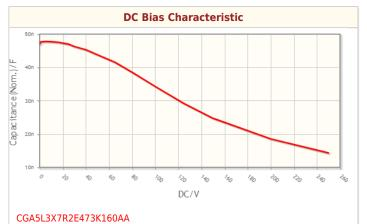
### Characteristic Graphs(This is reference data, and does not guarantee the products characteristics.)



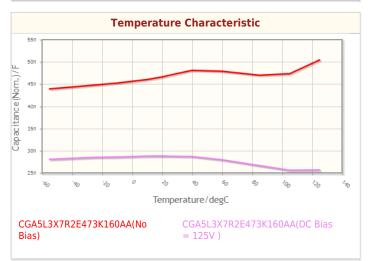


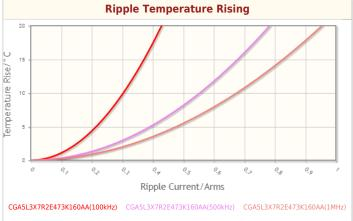
CGA5L3X7R2E473K160AA





### CGA5L3X7R2E473K160AA





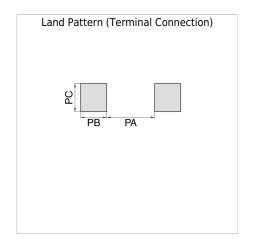
! Images are for reference only and show exemplary products.

! This PDF document was created based on the data listed on the TDK Corporation website.

! All specifications are subject to change without notice.

RoHS Reach Halogen Free Pb Free

# Associated Images



 $!\ \mbox{Images}$  are for reference only and show exemplary products.

! This PDF document was created based on the data listed on the TDK Corporation website.

 $! \ \mbox{All specifications} \ \mbox{are subject to change without notice}.$