

LQH55DNR12M03#

Note: This datasheet may be out of date.

Please download the latest datasheet of LQH55DNR12M03# from the official website of Murata Manufacturing Co., Ltd.

http://www.murata.com/en-gb/products/productdetail?partno=LQH55DNR12M03%23

"#" indicates a package specification code.

Large Current











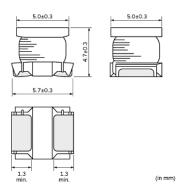


< List of part numbers with package codes > LQH55DNR12M03K LQH55DNR12M03L



Appearance & Shape







References

Packaging	Specifications	Standard Packing
		Quantity
K	330Embossed Tape	1500
L	180Embossed Tape	350

Mass (typ.)		
	1 piece	0.48g



Notices

When rated current is applied to the products, inductance will be within ±40% of initial inductance value. When rated current is applied to the products, the temperature rise caused by self-generated heat shall be limited to 40°C max.

1 of 3

Attention

- 1. This datasheet is downloaded from the website of Murata Manufacturing Co., Ltd. Therefore, it's specifications are subject to change or our products in it may be discontinued without advance notice. Please check with our sales representatives or product engineers before ordering.
- 2. This datasheet has only typical specifications because there is no space for detailed specifications.
- Therefore, please review our product specifications or consult the approval sheet for product specifications before ordering.





LQH55DNR12M03#

Note: This datasheet may be out of date.

Please download the latest datasheet of LQH55DNR12M03# from the official website of Murata Manufacturing Co., Ltd.

http://www.murata.com/en-gb/products/productdetail?partno=LQH55DNR12M03%23

"#" indicates a package specification code.



Specifications

L size	5.7±0.3mm
W size	5.0±0.3mm
T size	4.7±0.3mm
Size code inch (mm)	2220 (5750)
Inductance	0.12µH±20%
Inductance Test Frequency	1MHz
Rated current (Itemp) (Based on Temperature rise)	6.0A
Max. of DC resistance	0.0098Ω
Class of magnetic shield	No Shield
Self resonance frequency (min.)	450MHz
Operating Temperature Range(Self-temperature rise is not included)	-40°C to 80°C
Brand	Murata
DC Resistance Intermediate Values	0.007Ω±40%
Series	LQH55DN_03

2 of 3

Attention

1.This datasheet is downloaded from the website of Murata Manufacturing Co., Ltd. Therefore, it's specifications are subject to change or our products in it may be discontinued without advance notice. Please check with our sales representatives or product engineers before ordering.

2. This datasheet has only typical specifications because there is no space for detailed specifications.

Therefore, please review our product specifications or consult the approval sheet for product specifications before ordering.



LQH55DNR12M03#

Note: This datasheet may be out of date.

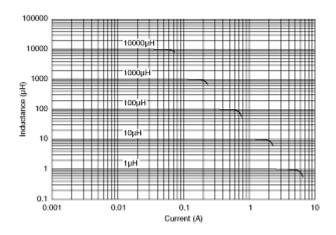
Please download the latest datasheet of LQH55DNR12M03# from the official website of Murata Manufacturing Co., Ltd.

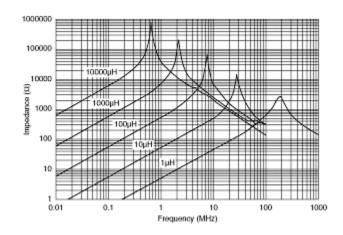
http://www.murata.com/en-gb/products/productdetail?partno=LQH55DNR12M03%23

"#" indicates a package specification code.



Characteristic Data





Impedance - Current Characteristics

Impedance - Frequency Characteristics

3 of 3

Attention

1. This datasheet is downloaded from the website of Murata Manufacturing Co., Ltd. Therefore, it's specifications are subject to change or our products in it may be discontinued without advance notice. Please check with our sales representatives or product engineers before ordering.

2. This datasheet has only typical specifications because there is no space for detailed specifications.

Therefore, please review our product specifications or consult the approval sheet for product specifications before ordering

