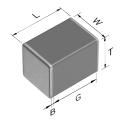
Multilayer Ceramic Chip Capacitors CGA8P2C0G2A683J250KA

RoHS Reach Halogen Free Pb Free

TDK item description CGA8P2C0G2A683JT*****

Applications	Automotive Grade
Feature	AEC-Q200 AEC-Q200 Mid Mid Voltage (100 to 630V)
Series	CGA8(4532) [EIA 1812]
Status	Production



Size		
Length(L)	4.50mm ±0.40mm	
Width(W)	3.20mm ±0.40mm	
Thickness(T)	2.50mm ±0.30mm	
Terminal Width(B)	0.20mm Min.	
Terminal Spacing(G)		
Recommended Land Pattern (PA)	3.10mm to 3.70mm	
Recommended Land Pattern (PB)	1.20mm to 1.40mm	
Recommended Land Pattern (PC)	2.40mm to 3.20mm	

Electrical Characteristics		
Capacitance	68nF ±5%	
Rated Voltage	100VDC	
Temperature Characteristic	C0G(0±30ppm/°C)	
Q (Min.)	1000	
Insulation Resistance (Min.)	7352ΜΩ	

Other	
Soldering Method	Reflow
AEC-Q200	YES
Packing	Embossed (Plastic)Taping [180mm Reel]
Package Quantity	500pcs

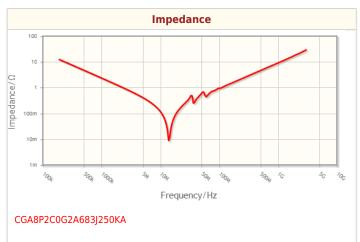
 $^{!\ \}mbox{Images}$ are for reference only and show exemplary products.

[!] This PDF document was created based on the data listed on the TDK Corporation website.

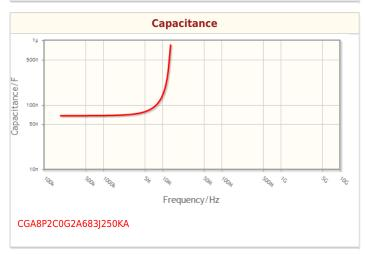
 $^{! \ \}mbox{\ensuremath{\mathsf{III}}}$ specifications are subject to change without notice.

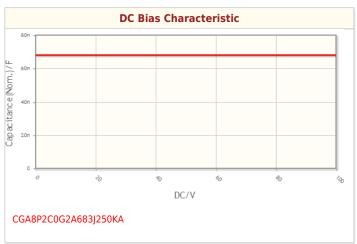
RoHS Reach Halogen Free Pb Free

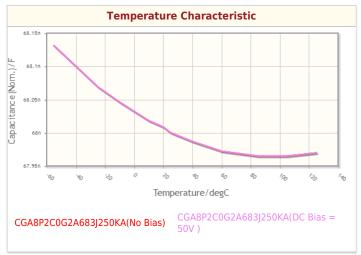
Characteristic Graphs(This is reference data, and does not guarantee the products characteristics.)











[!] Images are for reference only and show exemplary products.

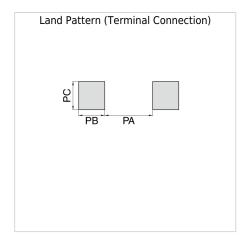
[!] This PDF document was created based on the data listed on the TDK Corporation website.

[!] All specifications are subject to change without notice.

RoHS Reach Halogen Free Pb Free

Associated Images

CGA8P2C0G2A683J250KA



 $^{!\ \}mbox{Images}$ are for reference only and show exemplary products.

[!] This PDF document was created based on the data listed on the TDK Corporation website.

[!] All specifications are subject to change without notice.