Thin-Film RF/Microwave Capacitor Technology Accu-P[®] Series Ultra-Miniature 01005 Size





ACCU-P® TECHNOLOGY

- RF Modules
- Mobile communications
- Statelite TV
- Global positioning systems
- Filters
- VCO's
- Matching Networks

ACCU-P® TECHNOLOGY

The use of silicon oxide, a very low - loss dielectric material, in conjunction with highly conductive electrode metals, results in low ESR and high Q. These high - frequency characteristics change at a slower rate with increasing frequency than for ceramic microwave capacitors.

ACCU-P[®] meets the fast - growing demand for low - loss (high - Q) capacitors for use in surface mount technology, especially for the wireless communications market at frequencies up to and above 5.8GHz.

ACCU-P[®] is currently unique in its ability to offer very low capacitance values (0.05 pF) and ultra tight capacitance tolerances (± 0.01 pF).

FEATURES

- Ultra Miniature standard 01005 chip size.
- Ultra tight capacitance tolerances (±0.01pF).
- · Low ESR and high Q at VHF, UHF and microwave frequencies.
- TC ±30, ±60ppm/°C.
- · Nickel/Solder coated terminations provide excellent solderability and leach resistance.
- High insulation resistance: IR ≥ 1010 Ohm.
- Orientation provides high SRF uniformity.
- Repeatable CEFF, ESR and Q vs. Frequency parameters, both lot to lot and within lots, for increased production yields.

HOW TO ORDER



P/N Example: C 0 0 5 Y K 1 R 0 A B S T R

ACCU-P® TECHNOLOGY

Finished parts are tested for standard electrical parameters and visual / mechanical characteristics.

Each production lot is 100% evaluated for:

- Capacitance
- Q Factor
- DWV at 12.5xV_{RATED}

Each production lot is evaluated on a sample basis for:

- Dimensions
- Insulation Resistance
- Breakdown Voltage
- · ESR
- Solderability

In addition, production is periodically evaluated for:

- Dimensions
- Insulation Resistance
- Breakdown Voltage
- ESR
- Solderability

The Important Information/Disclaimer is incorporated in the catalog where these specifications came from or available online at www.avx.com/disclaimer/ by reference and should be reviewed in full before placing any order.

Thin-Film RF/Microwave Capacitor Technology Accu-P[®] Series Ultra-Miniature 01005 Size

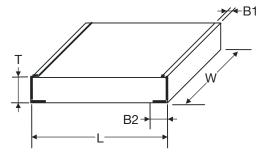
ACCU-P® 01005 CAPACITANCE RANGE

Capacitance [pF]	Part Number	Tolerances Z = $\pm 0.01 \text{pF}$ P = $\pm 0.02 \text{pF}$ Q = $\pm 0.03 \text{pF}$ A = $\pm 0.05 \text{pF}$		Voltage (V)
0.05	C005YJR05_BSTR	Z, P, Q, A	J	16
0.10	C005YJ0R1_BSTR	Z, P, Q, A	J	16
0.15	C005YJR15_BSTR	Z, P, Q, A	J	16
0.20	C005YJ0R2_BSTR	Z, P, Q, A	J	16
0.25	C005YJR25_BSTR	Z, P, Q, A	J	16
0.30	C005YJ0R3_BSTR	Z, P, Q, A	J	16
0.35	C005YJR35_BSTR	Z, P, Q, A	J	16
0.40	C005YJ0R4_BSTR	Z, P, Q, A	J	16
0.45	C005YJR45_BSTR	Z, P, Q, A	J	16
0.50	C005YJ0R5_BSTR	Z, P, Q, A	J	16
0.55	C005YJR55_BSTR	P, Q, A	J	16
0.60	C005YJ0R6_BSTR	P, Q, A	J	16
0.65	C005YJR65_BSTR	P, Q, A	J	16
0.70	C005YJ0R7_BSTR	P, Q, A	J	16
0.75	C005YJR75_BSTR	P, Q, A	K	16
0.80	C005YK0R8_BSTR	P, Q, A	K	16
0.85	C005YKR85_BSTR	P, Q, A	K	16

Capacitance [pF]	Part Number	Tolerances $Z = \pm 0.01 \text{pF}$ $P = \pm 0.02 \text{pF}$ $Q = \pm 0.03 \text{pF}$ $A = \pm 0.05 \text{pF}$	TC J = ±30ppm/°C K = ±60pFppm/°C	Voltage (V)
0.90	C005YK0R9_BSTR	P, Q, A	K	16
0.95	C005YKR95_BSTR	P, Q, A	K	16
1.00	C005YK1R0_BSTR	P, Q, A	K	16
1.10	C005YK1R1_BSTR	P, Q, A	K	16
1.20	C005YK1R2_BSTR	P, Q, A	K	16
1.30	C005YK1R3_BSTR	P, Q, A	K	16
1.40	C005YK1R4_BSTR	P, Q, A	K	16
1.50	C005YK1R5_BSTR	P, Q, A	K	16
1.60	C005YK1R6_BSTR	P, Q, A	K	16
1.70	C005YK1R7_BSTR	P, Q, A	K	16
1.80	C005YK1R8_BSTR	P, Q, A	К	16
1.90	C005YK1R9_BSTR	P, Q, A	К	16
2.00	C005YK2R0_BSTR	P, Q, A	К	16
2.10	C005YK2R1_BSTR	P, Q, A	K	16
2.20	C005YK2R2_BSTR	P, Q, A	К	16
2.30	C005YK2R3_BSTR	P, Q, A	К	16
2.40	C005YK2R4_BSTR	P, Q, A	К	16

Intermediate capacitance values are available

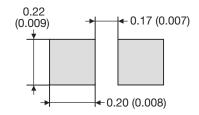
DIMENSIONS: mm (inches)



ſ	L	0.405 ± 0.020
		(0.016 ± 0.001)
ſ	w	0.215 ± 0.020
		(0.0085 ± 0.001)
ſ	Ŧ	0.145 ± 0.020
	•	(0.006 ± 0.001)
Γ		Top (B1): 0.0 +0.10/-0.0
	в	(0.0 +0.004/-0.0)
	Ъ	Bottom (B2): 0.10 ± 0.03
L		(0.004 ± 0.001)

RECOMMENDED PAD LAYOUT: mm (inches)

KYOCERa

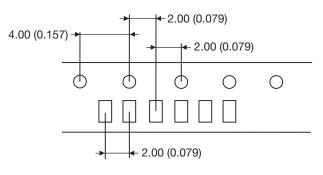


PACKAGING SPECIFICATION: mm (inches)

Standard Packaging: 5,000 / 10,000 / 20,000pcs in 4" / 7" reels

Materials: Reel - Polystyrene Tape - Paper: 8.00 (0.315)

Component pitch: 2.00 (0.079)



KUDCER3 | The Important Information/Disclaimer is incorporated in the catalog where these specifications came from or available online at www.avx.com/disclaimer/ by reference and should be reviewed in full before placing any order.

Downloaded from Arrow.com.

28

091620