

August 2018

Multilayer Balun

For 3400-4000MHz

HHM1594A1

2.0×1.25mm [EIA 0805]* * Dimensions Code JIS[EIA]



The products in this catalog will be or have been stopped production

Discontinue Issue Date	Jul. 6, 2018	
Last Purchase Order Date	Dec. 17, 2018	
Last Shipment Date	Mar. 29, 2019	

Please refer to our Web site about replacement information.

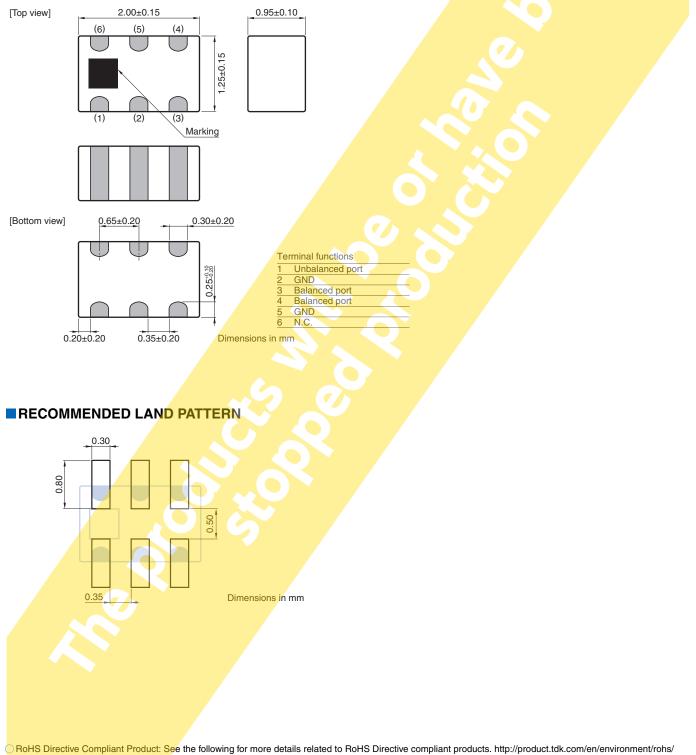
⊗TDK

Conformity to RoHS Directive

Multilayer Balun For 3400-4000MHz

HHM1594A1

SHAPES AND DIMENSIONS



• All specifications are subject to change without notice.

• Before using these products, be sure to request the delivery specifications.

HHM1594A1

ELECTRICAL CHARACTERISTICS

Item	Frequency Range (MHz)	Min.	Тур.	Max.
Unbalanced Port Characteristic Impedance (Ω)			50 (Nomina	1)
Balanced Port Characteristic Impedance (Ω)				1)
Return Loss at Unbalanced Port (dB)	3400 to 4000	10	- (1	—
Phase Balance (deg.)	3400 to 4000	170	—	190
Amplitude Balance (dB)	3400 to 4000	-1.5	\rightarrow	1.5
Insertion Loss (dB)	3400 to 4000	—		0.8

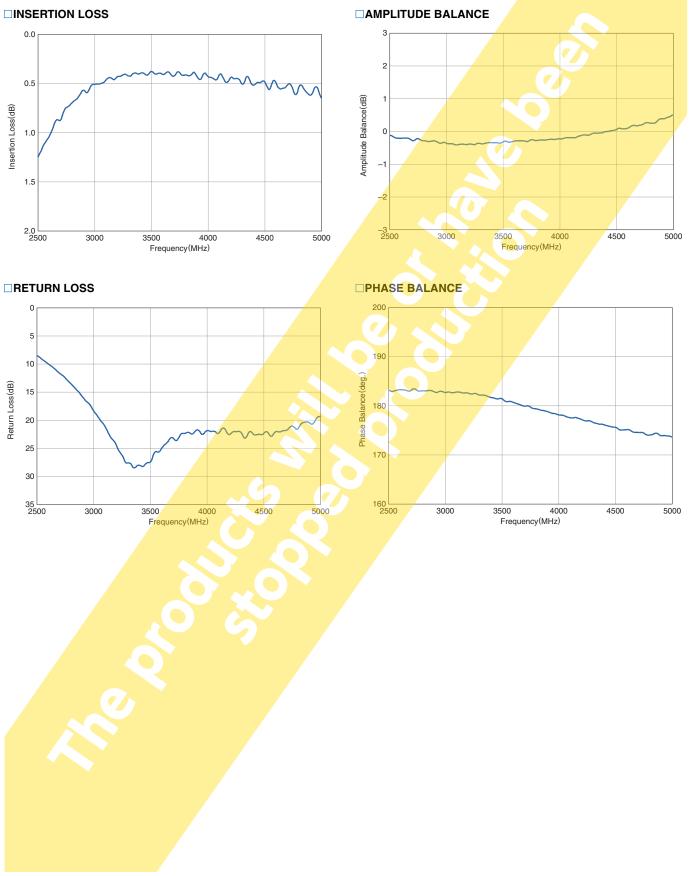
TEMPERATURE RANGE

Operating temperature	Storage temperature
(°C)	(°C)
-40 to +85	-40 to +85

All specifications are subject to change without notice.Before using these products, be sure to request the delivery specifications.

HHM1594A1

FREQUENCY CHARACTERISTICS



• All specifications are subject to change without notice.

• Before using these products, be sure to request the delivery specifications.

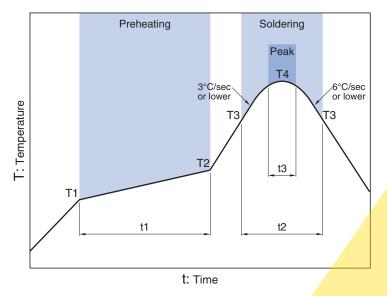
⊘TDK

RF Components

⊗TDK

HHM1594A1

RECOMMENDED REFLOW PROFILE



Preheating			Soldering Critical zor	ne (T3 to T4)	Peak	
Temp.		Time	Temp.	Time	Temp.	Time
T1	T2	t1	Т3	t2	T4	t3*
150°C	200°C	60 to 120sec	217°C	60 to 120	sec 240 to 260°	C 30sec max.

 * t3 : Time within 5°C of actual peak temperature

The maximum number of reflow is 3.



All specifications are subject to change without notice.Before using these products, be sure to request the delivery specifications.

⊗TDK

REMINDERS FOR USING THESE PRODUCTS

Before using these products, be sure to request the delivery specifications.

SAFETY REMINDERS

Please pay sufficient attention to the warnings for safe designing when using these products.

▲ REMINDERS

The products listed on this catalog are intended for use in general electronic equipment (AV equipment, telecommunications equipment, home appliances, amusement equipment, computer equipment, personal equipment, office equipment, measurement equipment, industrial robots) under a normal operation and use condition.

The products are not designed or warranted to meet the requirements of the applications listed below, whose performance and/or quality require a more stringent level of safety or reliability, or whose failure, malfunction or trouble could cause serious damage to society, person or property.

Please understand that we are not responsible for any damage or liability caused by use of the products in any of the applications below or for any other use exceeding the range or conditions set forth in this catalog.

- (1) Aerospace/Aviation equipment
- (2) Transportation equipment (cars, electric trains, ships, etc.)
- (3) Medical equipment
- (4) Power-generation control equipment
- (5) Atomic energy-related equipment
- (6) Seabed equipment
- (7) Transportation control equipment

- (8) Public information-processing equipment
- (9) Military equipment
- (10) Electric heating apparatus, burning equipment
- (11) Disaster prevention/crime prevention equipment
- (12) Safety equipment
- (13) Other applications that are not considered general-purpose applications

When using this product in general-purpose applications, you are kindly requested to take into consideration securing protection circuit/ equipment or providing backup circuits, etc., to ensure higher safety.

• All specifications are subject to change without notice.

• Before using these products, be sure to request the delivery specifications.