



Part No. X1005324-LWS5SX10A2 LTE MIMO / GNSS (active) / WiFi MIMO 5-in-1 External Antenna

(698-960; 1710-2170; 2300-2690) + (1561 / 1575 / 1602) MHz + (2400-2500; 5150-5850) MHz
Supports: Tracking, Smart Home, Agriculture, Automotive Aftermarket, Healthcare, Digital Signage, Logistics, Industrial Devices



GPS/GLONASS (active) & LTE External Antenna

(698-960; 1710-2170; 2300-2690) MHz (1561 / 1575 / 1602) MHz

KEY BENEFITS

Reduced Costs and Time-to Market

Standard antennas eliminate design fees and cycle time associated with a custom solution. getting products to market faster.

High Performance

By optimizing antenna size, performance and emissions, customer and regulatory specifications are more easily met. **Reliability**

Products are the latest RoHS & REACH version compliant.

Retail

APPLICATIONS

Remote Monitoring M2M,
 Point of Sale IoT devices
 Gateway Smart Grid
 Telematics Logistics
 Tracking Energy

Ethertronics' 5-in-1 LTE MIMO / GNSS (active) / WiFi MIMO external antenna delivers on the key needs of device designers for higher functionality and performance.

Electrical Specifications

Typical characteristics in free-space

F			
Frequency (LTE-1 / LTE-2)	698~960 MHz	1710~2170 MHz	2300~2690 MHz
Peak Gain	3.8 / 3.5 dBi	3.9 / 4.9 dBi	3.7 / 4.1 dBi
Average Efficiency	45 / 49%	64 / 67%	50 / 51%
VSWR	3.5:1 / 2.2:1 max	2.0:1 / 2.0:1 max	2.0:1 / 2.0:1 max
Impedance		50 Ω	

Frequency (GNSS)	1561 MHz	1575 MHz	1602 MHz	
Gain at Zenith	3.0 dBi	3.0 dBi	3.5 dBi	
VSWR	2.0:1 max			
Impedance	50 Ω			
LNA Electrical Properties				
Frequency (GNSS)	1561 MHz	1575 MHz	1602 MHz	
VSWR	2.0:1 max			
Impedance	50 Ω			
Antenna Gain (@3.3 V)	28 dB / 25 dB min.			
DC Power Input	3~5 V			
Noise Figure	1.5 dB Typ.			
Power Consumption (@ 3.3 v)	9 mA Typ.			

10/14/2020 Proprietary www.ethertronics.com



Electrical Specifications cont.

Typical characteristics in free-space

Frequency (WiFi-1 / WiFi-2)	2400~2485 MHz	5150~5825 MHz
Peak Gain	3.6 / 4.6 dBi	6.2 / 6.6 dBi
Average Efficiency	62 / 63%	51 / 49%
VSWR	1.8:1 / 1.6:1 max	1.8:1 / 1.8:1 max
Impedance	50	Ω

Mechanical Specifications

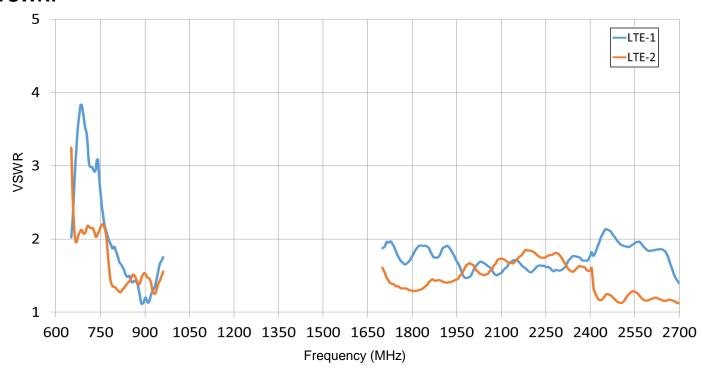
Ordering Part #	X1005324-LWS5SX10A2	
Dimensions (mm)	141.98 (Diameter) x 63.5 (Height)	
Mounting Type	Screw/Nut + Adhesive Foam	
Operating Temperature °C	-40 ~ +85	
Housing Material & Color	PC + ABS (Black)	
Weight (grams)	715	
Cable	Length: 1M Type: CFD-200 LTE (1&2) RG-174 GNSS CFD-200 WiFi (1&2)	
Connector	SMA(M) LTE (1&2) SMA(M) GNSS RP-SMA(M) WiFi (1&2)	
Waterproof	IPX7	



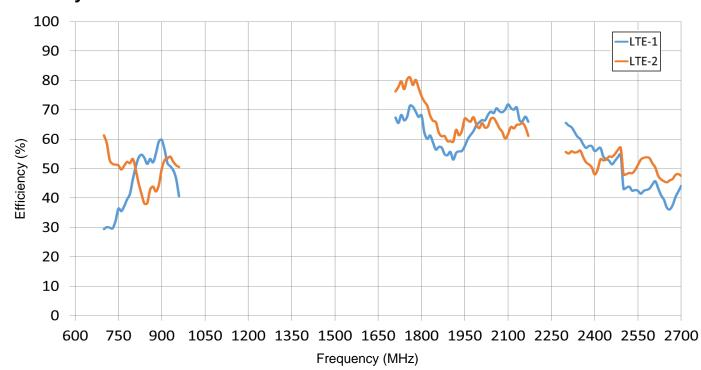
VSWR, Efficiency Plots (LTE-1 & LTE-2 698-2690 MHz)

Typical characteristics in free-space

VSWR:



Efficiency:



tel +(1) 858.550.3820 | fax +(1) 858.550.3821 email: eth.info@avx.com 5501 Oberlin Drive, Suite 100 San Diego, CA 92121 - USA



Peak Gain Plots (LTE-1 & LTE-2 698-2690 MHz)

Typical characteristics in free-space


Peak Gain:

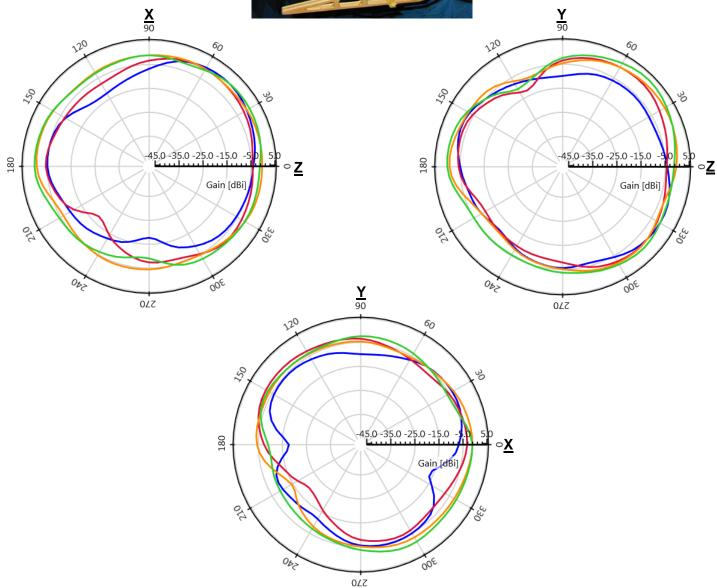




2D Radiation Patterns (LTE-1 698-960 MHz)






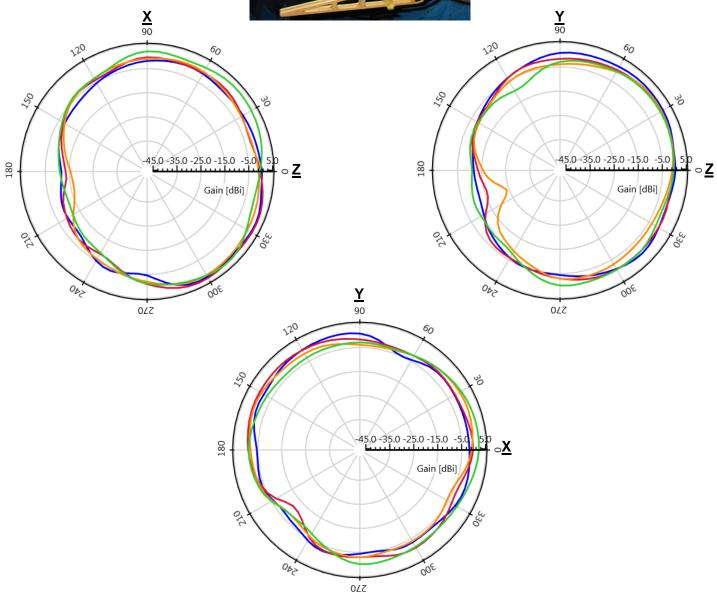




2D Radiation Patterns (LTE-1 1710-2170 MHz)






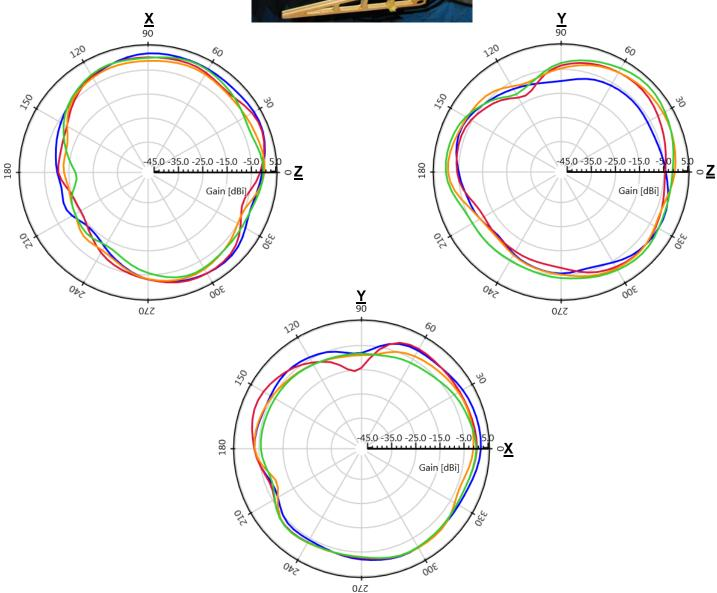




2D Radiation Patterns (LTE-1 2300-2690 MHz)






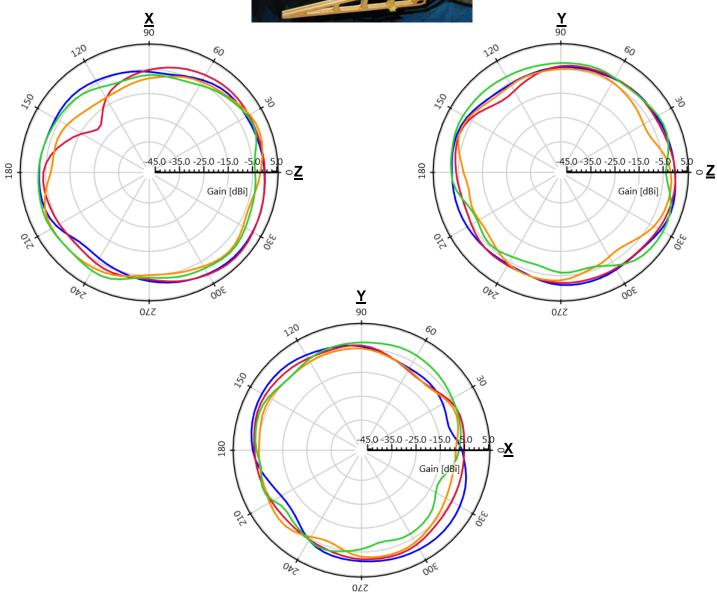




2D Radiation Patterns (LTE-2 698-960 MHz)






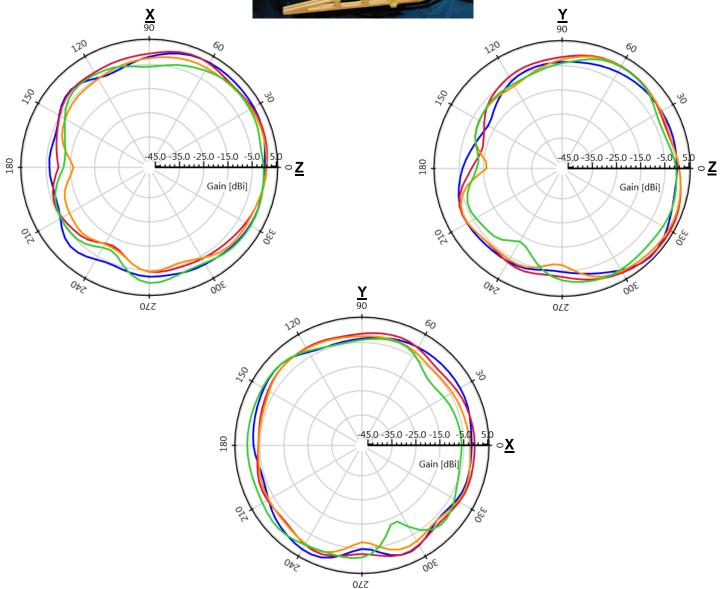




2D Radiation Patterns (LTE-2 1710-2170 MHz)






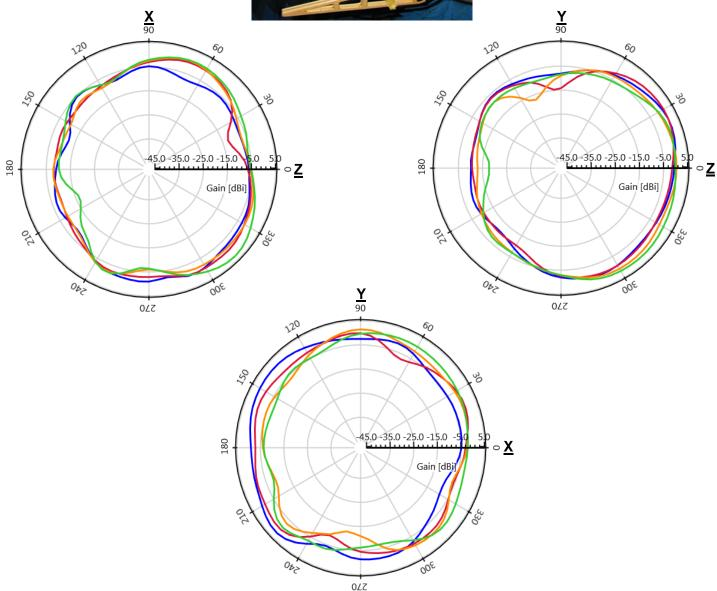




2D Radiation Patterns (LTE-2 2300-2690 MHz)





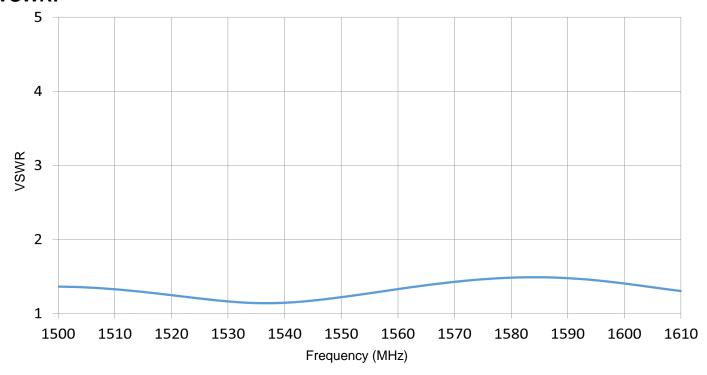




VSWR Plot (GNSS)

Typical characteristics in free-space

VSWR:

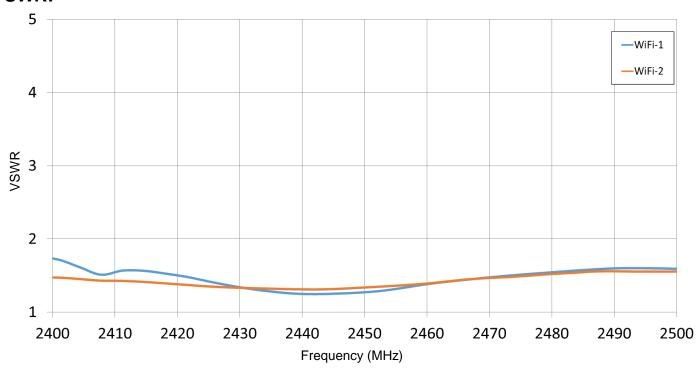




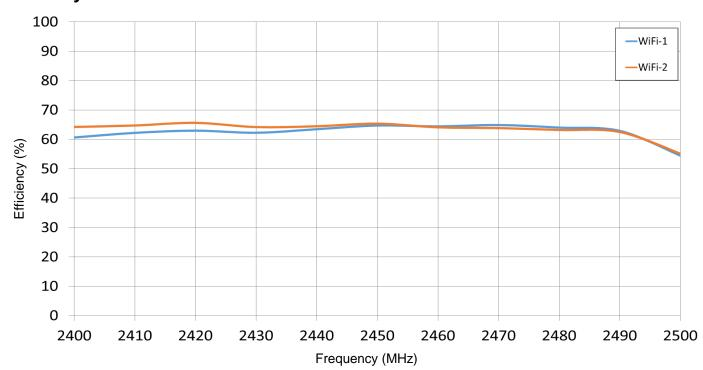
VSWR, Efficiency Plots (WiFi-1 & WiFi-2 2400-2485 MHz)

Typical characteristics in free-space

VSWR:



Efficiency:



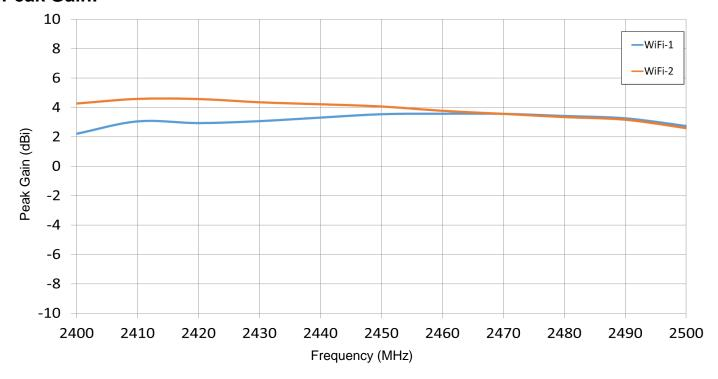
tel +(1) 858.550.3820 | fax +(1) 858.550.3821 email: eth.info@avx.com 5501 Oberlin Drive, Suite 100 San Diego, CA 92121 - USA



Peak Gain Plots (WiFi-1 & WiFi-2 2400-2485 MHz)

Typical characteristics in free-space

Peak Gain:

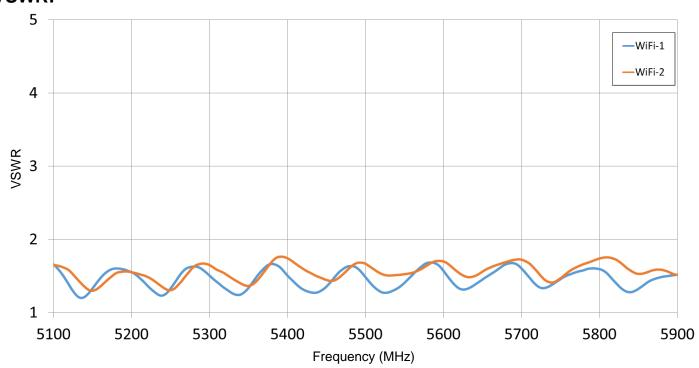




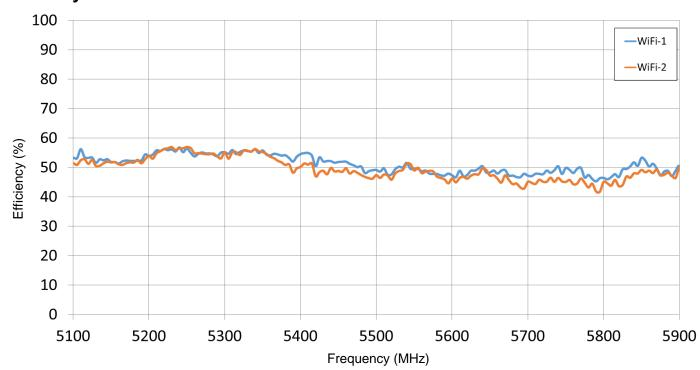
VSWR, Efficiency Plots (WiFi-1 & WiFi-2 5150-5825 MHz)

Typical characteristics in free-space

VSWR:



Efficiency:



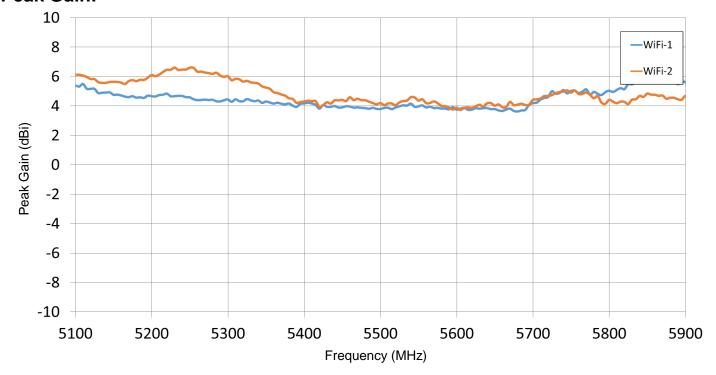
tel +(1) 858.550.3820 | fax +(1) 858.550.3821 email: eth.info@avx.com 5501 Oberlin Drive, Suite 100 San Diego, CA 92121 - USA



Peak Gain Plots (WiFi-1 & WiFi-2 5150-5825 MHz)

Typical characteristics in free-space

Peak Gain:




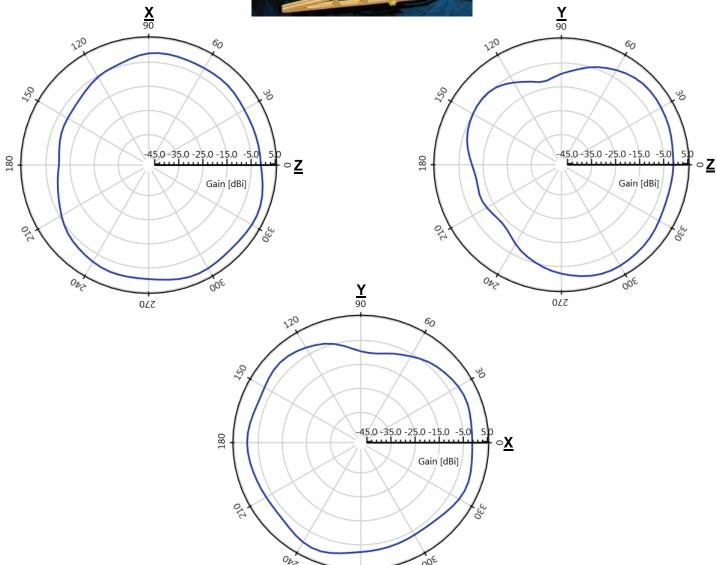


2D Radiation Patterns (WiFi-1 2400-2485 MHz)

Typical characteristics in free-space








072

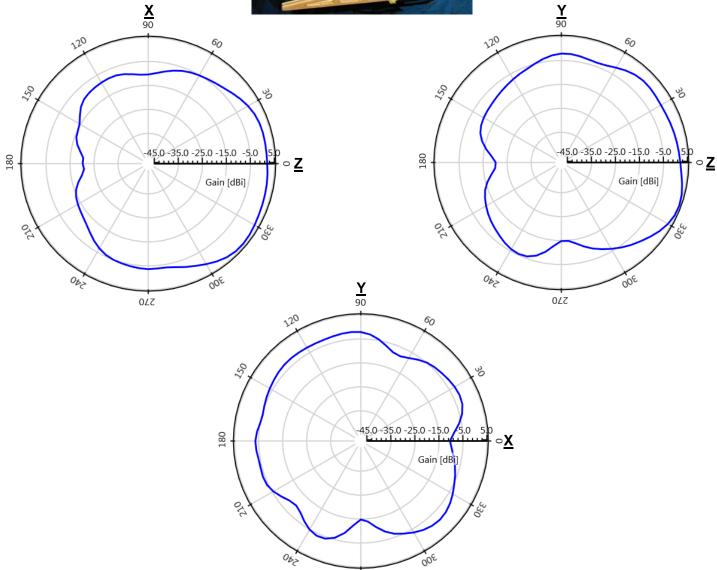


2D Radiation Patterns (WiFi-1 5150-5825 MHz)

Typical characteristics in free-space








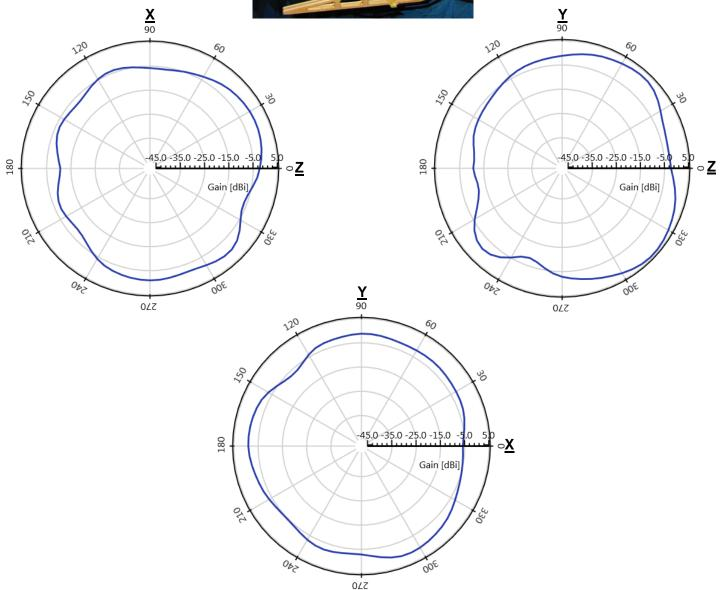
072



2D Radiation Patterns (WiFi-2 2400-2485 MHz)








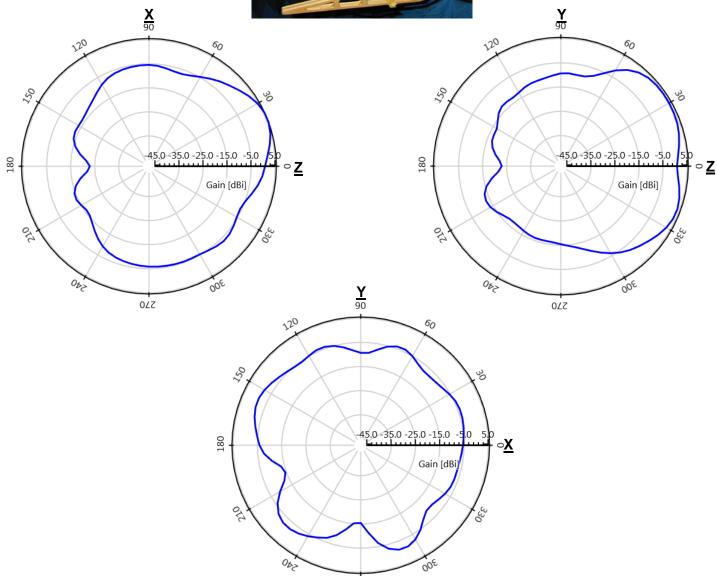


2D Radiation Patterns (WiFi-2 5150-5825 MHz)

Typical characteristics in free-space







072



Mechanical Dimensions

Typical antenna dimensions (mm)

Part Number	Α	В	С
X1005324-LWS5SX10A2	63.5 ± 1.0	141.98 ± 2.0	1000 ± 40.0

