&TDK Multilayer Ceramic Chip Capacitors C0603C0G1E4R7C030BA

RoHS Reach Halogen Free Pb Free

TDK item description C0603C0G1E4R7CT****

Applications	Commercial Grade Please refer to Part No. <u>CGA1A2C0G1E4R7C030BA</u> for Automotive use.	
Feature	General General (Up to 75V)	
Series	C0603 [EIA 0201]	6
Status	Production (Not Recommended for New Design)	~ b

2	Size
Length(L)	0.60mm ±0.03mm
Width(W)	0.30mm ±0.03mm
Thickness(T)	0.30mm ±0.03mm
Terminal Width(B)	0.10mm Min.
Terminal Spacing(G)	0.20mm Min.
Recommended Land Pattern (PA)	0.25mm to 0.35mm
Recommended Land Pattern (PB)	0.20mm to 0.30mm
Recommended Land Pattern (PC)	0.25mm to 0.35mm

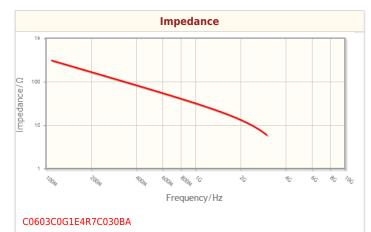
Electrical Characteristics		
Capacitance	4.7pF ±0.25pF	
Rated Voltage	25VDC	
Temperature Characteristic	C0G(0±30ppm/°C)	
Q (Min.)	494	
Insulation Resistance (Min.)	10000ΜΩ	

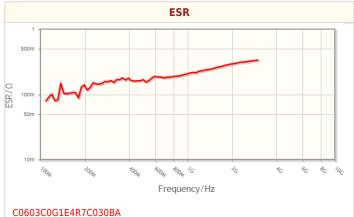
	Other
Soldering Method	Reflow
AEC-Q200	NO
Packing	Punched (Paper)Taping [180mm Reel]
Package Quantity	15000pcs

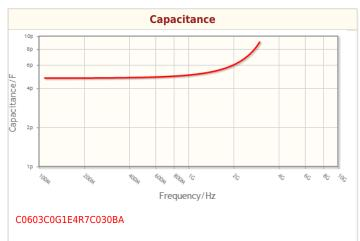
! Images are for reference only and show exemplary products. ! This PDF document was created based on the data listed on the TDK Corporation website.

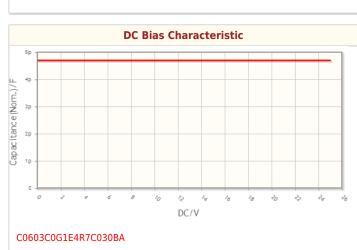
! All specifications are subject to change without notice.

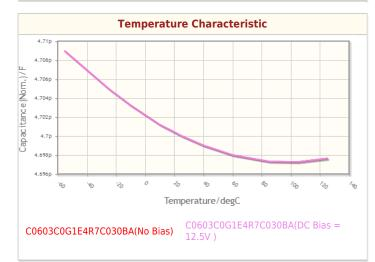
Characteristic Graphs(This is reference data, and does not guarantee the products characteristics.)











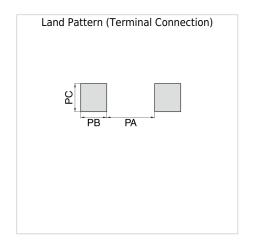
! Images are for reference only and show exemplary products.

! This PDF document was created based on the data listed on the TDK Corporation website.

! All specifications are subject to change without notice.

RoHS Reach Halogen Free Pb Free

Associated Images



 $!\ \mbox{Images}$ are for reference only and show exemplary products.

! This PDF document was created based on the data listed on the TDK Corporation website.

! All specifications are subject to change without notice.