&TDK SMD / SMT Inductors (Coils) MLK0603L8N2JT000

Applications	Commercial Grade
Feature	No Directivity No Directivity
	Multilayer
	Non-Mag Core Non-Magnetic Core (Dielectric Ceramic)
	High Self Resonant Frequency
Series Type	MLK
Status	EOL announced
	Recommended Alternate Part No. : <u>MLG0603S8N2JT000</u> (Interchangeability is not
	guaranteed.)
	Discontinue Issue Date : May.24, 2021
	Last Purchase Order Date : Mar.31, 2026
	Last Shipment Date : Jun.30, 2026
Brand	TDK



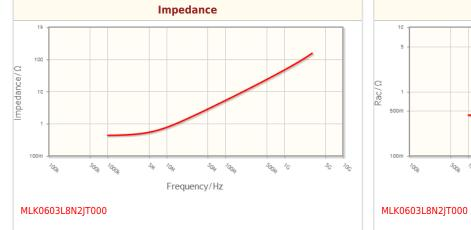
Size		
Length(L)	0.60mm ±0.03mm	
Width(W)	0.30mm ±0.03mm	
Thickness Height	0.30mm ±0.03mm	
Recommended Land Pattern (A)	0.25mm Nom.	
Recommended Land Pattern (B)	0.30mm Nom.	
Recommended Land Pattern (C)	0.30mm Nom.	

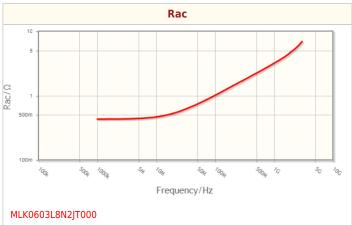
Electrical Characteristics		
Inductance	8.2nH ±5% at 100MHz	
Rated Current	200mA	
DC Resistance [Typ.]	410mΩ	
DC Resistance [Max.]	700mΩ	
Self Resonant Frequency [Min.]	6GHz	
Self Resonant Frequency [Typ.]	7.9GHz	
Q [Min.]	6 at 300MHz	
Q [Typ.]	8 at 300MHz	

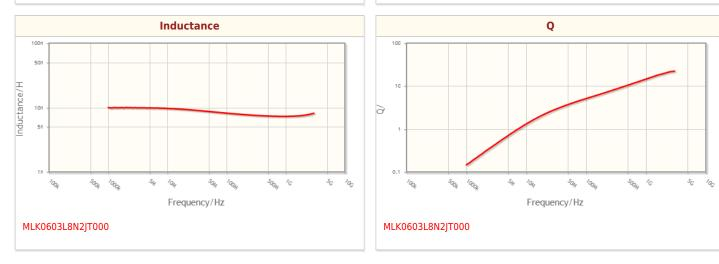
Other			
Operating Temp. Range (Including Self-Temp. Rise)	-55 to 125°C		
Coldaring Mathad	Reflow		
Soldering Method	Iron Soldering		
AEC-Q200	NO		
Packing	Punched (Paper)Taping [180mm Reel, Tape width 8mm]		
Package Quantity	15000pcs		
Weight are for reference only and show exemplary products.	0.0002g		

! This PDF document was created based on the data listed on the TDK Corporation website. ! All specifications are subject to change without notice.

Characteristic Graphs(This is reference data, and does not guarantee the products characteristics.)





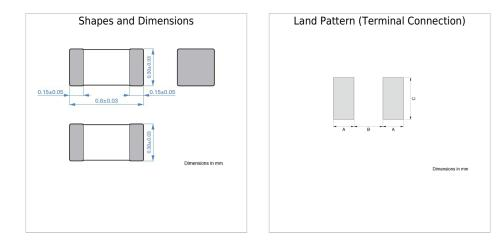


! Images are for reference only and show exemplary products.

! This PDF document was created based on the data listed on the TDK Corporation website.

! All specifications are subject to change without notice.

Associated Images



! Images are for reference only and show exemplary products.

! This PDF document was created based on the data listed on the TDK Corporation website.

! All specifications are subject to change without notice.