RoHS Reach Halogen Free Pb Free



MLG0603S20NJTD25

Applications	Automotive Grade
	AEC-Q200 AEC-Q200
Feature	Multilayer Multilayer
	Non-Mag Core Non-Magnetic Core (Dielectric Ceramic)
Series Type	MLG
Status	Production
Brand	TDK



Size		
Length(L)	0.60mm ±0.03mm	
Width(W)	0.30mm ±0.03mm	
Thickness Height	0.30mm ±0.03mm	
Recommended Land Pattern (A)	0.25mm Nom.	
Recommended Land Pattern (B)	0.30mm Nom.	
Recommended Land Pattern (C)	0.30mm Nom.	

Electrical Characteristics			
Inductance	20nH ±5% at 100MHz		
Rated Current	150mA		
DC Resistance [Typ.]	750mΩ		
DC Resistance [Max.]	1.2Ω		
Self Resonant Frequency [Min.]	2.1GHz		
Self Resonant Frequency [Typ.]	2.6GHz		
Q [Min.]	6 at 100MHz		
Q [Typ.]			

Other				
Operating Temp. Range (Including Self-Temp. Rise)	-55 to 125°C			
Coldaring Mathad	Reflow			
Soldering Method	Iron Soldering			
AEC-Q200	YES			
Packing	Punched (Paper)Taping [180mm Reel, Tape width 8mm]			
Package Quantity	15000pcs			
Weight	0.0002g			

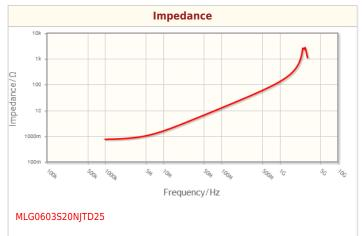
 $^{!\ \}mbox{Images}$ are for reference only and show exemplary products.

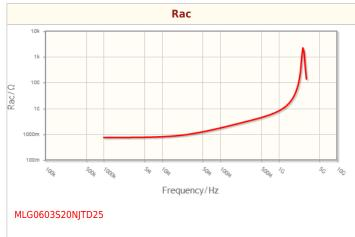
[!] This PDF document was created based on the data listed on the TDK Corporation website.

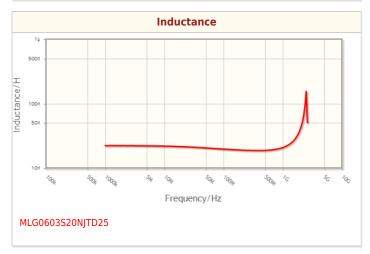
[!] All specifications are subject to change without notice.

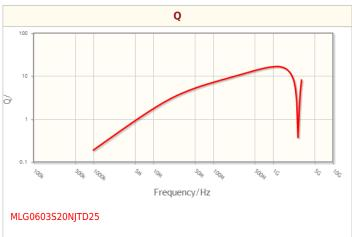
RoHS Reach Halogen Free Pb Free

Characteristic Graphs(This is reference data, and does not guarantee the products characteristics.)







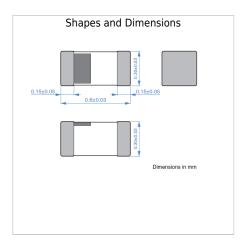


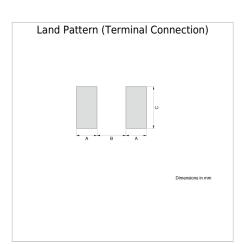
[!] Images are for reference only and show exemplary products.

[!] This PDF document was created based on the data listed on the TDK Corporation website.

[!] All specifications are subject to change without notice.

Associated Images





 $^{!\ \}mbox{Images}$ are for reference only and show exemplary products.

[!] This PDF document was created based on the data listed on the TDK Corporation website.

[!] All specifications are subject to change without notice.