

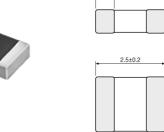
Product Search Data Sheet

# NFZ2HBM330SN10#

In Production RoHS REACH

< List of part numbers with package codes > NFZ2HBM330SN10B NFZ2HBM330SN10L





• 0.6±0.2 • 0.6±0.2 • 2.0±0.2 • 2.0±0.2 • 2.0±0.2 • Electrode (in mm) Note: This datasheet may be out of date. Please download the latest datasheet of NFZ2HBM330SN10# from the official website of Murata Manufacturing Co., Ltd.

http://www.murata.com/en/products/productdetail?partno=NFZ2HBM330SN10%23

"#" indicates a package specification code.

Features

1. NFZ2HBM series is designed to suppress radiation noise from the LED power line around the frequency range from 30MHz to 200MHz.

With high impedance generated in small package, this product can suppress noise element connecting to noise conduction route in series.

Moreover, with wide line up corresponding to various frequency range, optimum product can be selected according to the model or set.

- 2. The nickel barrier structure of the external electrodes provides excellent solder heat resistance.
- 3. NFZ2HBM series low DC Resistance.Large Current in a small. The Rated Current is the maximum 1.2A.
- 4. Corresponds to 125 °C maximum use temperature.

# Applications

Other Usage

For general

### Packaging Information

Packaging	Specifications	Standard
		Packing
		Quantity
В	Bulk(Bag)	1000
L	180mm Embossed Tape	3000

1 of 3

#### Attention

1. This datasheet is downloaded from the website of Murata Manufacturing Co., Ltd. Therefore, it's specifications are subject to change or our products in it may be discontinued

- without advance notice. Please check with our sales representatives or product engineers before ordering.
- 2. This datasheet has only typical specifications because there is no space for detailed specifications

Therefore, please review our product specifications or consult the approval sheet for product specifications before ordering





# NFZ2HBM330SN10#

Note: This datasheet may be out of date. Please download the latest datasheet of NFZ2HBM330SN10# from the official website of Murata Manufacturing Co., Ltd.

http://www.murata.com/en/products/productdetail?partno=NFZ2HBM330SN10%23

"#" indicates a package specification code.



### Specifications

Shape	SMD
Size Code (in inch)	1008
Length	2.5mm
Length Tolerance	±0.2mm
Width	2.0mm
Width Tolerance	±0.2mm
Thickness	0.9mm
Thickness Tolerance	±0.1mm
Operating Temperature Range	-55°C to 125°C
Mass(typ.)	0.022g
Number of Circuit	1
Rated Current (at 85°C)	500mA
Rated Current (at 125°C)	500mA
DC Resistance(max.)	0.375Ω
DC Resistance	0.300Ω±25%
Impedance (at 1MHz)	33Ω
Impedance (at 1MHz) Tolerance	±30%
Size Code (in mm)	2520

2 of 3

#### Attention

1. This datasheet is downloaded from the website of Murata Manufacturing Co., Ltd. Therefore, it's specifications are subject to change or our products in it may be discontinued

without advance notice. Please check with our sales representatives or product engineers before ordering.

2. This datasheet has only typical specifications because there is no space for detailed specifications.

Therefore, please review our product specifications or consult the approval sheet for product specifications before ordering.





Product Search Data Sheet

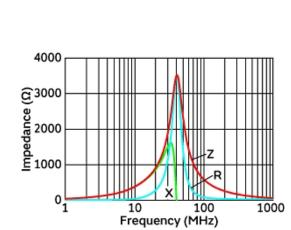
# NFZ2HBM330SN10#

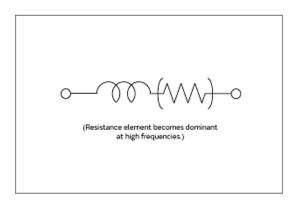
**Product Data** 

Note: This datasheet may be out of date. Please download the latest datasheet of NFZ2HBM330SN10# from the official website of Murata Manufacturing Co., Ltd.

http://www.murata.com/en/products/productdetail?partno=NFZ2HBM330SN10%23

"#" indicates a package specification code.





Impedance-Frequency Characteristics

**Equivalent Circuit** 

#### Attention

1. This datasheet is downloaded from the website of Murata Manufacturing Co., Ltd. Therefore, it's specifications are subject to change or our products in it may be discontinued

without advance notice. Please check with our sales representatives or product engineers before ordering.

2. This datasheet has only typical specifications because there is no space for detailed specifications.

Therefore, please review our product specifications or consult the approval sheet for product specifications before ordering.



3 of 3