

NOVATOR IN ELECTRONICS

NFZ32BW3R3HN11#

Note: This datasheet may be out of date

Please download the latest datasheet of NFZ32BW3R3HN11# from the official website of Murata Manufacturing Co., Ltd.

http://www.murata.com/en/products/productdetail?partno=NFZ32BW3R3HN11%23

"#" indicates a package specification code.

In Production



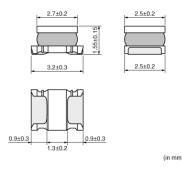


< List of part numbers with package codes > NFZ32BW3R3HN11K NFZ32BW3R3HN11L



Appearance & Shape







Features

- 1.The NFZ series is an impedance component designed for the radiation noise ranges from 30 to 150MHz. With high impedance generated in small package, this product can suppress noise element connecting to noise conduction route in series.

 Moreover, with wide line up corresponding to various frequency range, optimum product can be selected according to the model or set.
- 2. The nickel barrier structure of the external electrodes provides excellent solder heat resistance.
- 3. NFZ series low DC Resistance.Large Current in a small. The Rated Current is the maximum 2.9A.
- 4. Corresponds to 125 °C maximum use temperature.



Applications

Other Usage	For general
Officer Osage	Poi general



Packaging Information

Packaging	Specifications	Standard Packing Quantity
K	330mm Embossed Tape	7500
L	180mm Embossed Tape	2000

1 of 3

Attention

- 1. This datasheet is downloaded from the website of Murata Manufacturing Co., Ltd. Therefore, it's specifications are subject to change or our products in it may be discontinued without advance notice. Please check with our sales representatives or product engineers before ordering.
- 2. This datasheet has only typical specifications because there is no space for detailed specifications
- Therefore, please review our product specifications or consult the approval sheet for product specifications before ordering





NFZ32BW3R3HN11#

Note: This datasheet may be out of date.

Please download the latest datasheet of NFZ32BW3R3HN11# from the official website of Murata Manufacturing Co., Ltd.

http://www.murata.com/en/products/productdetail?partno=NFZ32BW3R3HN11%23

"#" indicates a package specification code.



Specifications

	2.12
Shape	SMD
Size Code (in inch)	1210
Length	3.2mm
Length Tolerance	±0.3mm
Width	2.5mm
Width Tolerance	±0.2mm
Thickness	1.55mm
Thickness Tolerance	±0.15mm
Operating Temperature Range	-40°C to 105°C
Operating Temperature Range (Self-temperature rise is included)	-40°C to 125°C
Mass(typ.)	0.044g
Number of Circuit	1
Rated Current (at 85°C)	2.9A
Rated Current (at 105°C)	1.49A
DC Resistance(max.)	0.0288Ω
DC Resistance	0.024Ω±20%
Impedance (at 1MHz)	3.3Ω
Impedance (at 1MHz) Tolerance	±30%
Size Code (in mm)	3225

2 of 3

Attention

1.This datasheet is downloaded from the website of Murata Manufacturing Co., Ltd. Therefore, it's specifications are subject to change or our products in it may be discontinued without advance notice. Please check with our sales representatives or product engineers before ordering.

2. This datasheet has only typical specifications because there is no space for detailed specifications.

Therefore, please review our product specifications or consult the approval sheet for product specifications before ordering.



NFZ32BW3R3HN11#

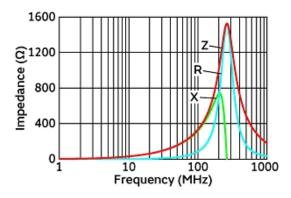
Note: This datasheet may be out of date.

Please download the latest datasheet of NFZ32BW3R3HN11# from the official website of Murata Manufacturing Co., Ltd.

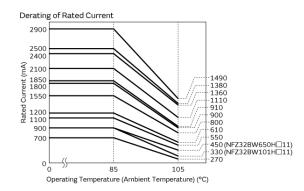
http://www.murata.com/en/products/productdetail?partno=NFZ32BW3R3HN11%23

"#" indicates a package specification code.

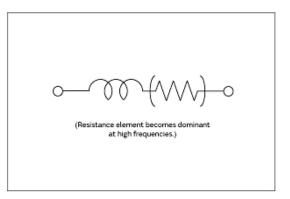




In operating temperature exceeding +85°C, derating of current is necessary for NFZ32BW_H \square 11 series. Please apply the derating curve shown in chart according to the operating temperature.



Impedance-Frequency Characteristics



Derating of Rated Current

Equivalent Circuit

3 of 3

Attention

1. This datasheet is downloaded from the website of Murata Manufacturing Co., Ltd. Therefore, it's specifications are subject to change or our products in it may be discontinued without advance notice. Please check with our sales representatives or product engineers before ordering.

2. This datasheet has only typical specifications because there is no space for detailed specifications.

Therefore, please review our product specifications or consult the approval sheet for product specifications before ordering