### EMC Components

3-terminal filters, SMD array High-speed signal line (cellular band compatible) MEA-PH series

# MEA1608PH type



#### FEATURES

- Single chip for 4-line filters, and compatible with high-density mounting.
- Compact with a low profile design.
- O Effective as a desensitization countermeasure in information transmission terminals such as smart phones.
- $\bigcirc$  Can be used for signal lines of mobile device displays.
- Operating temperature range: -40 to +85°C

#### APPLICATION

O Noise removal from signal lines of smart phones, digital cameras, PCs, game machines, flat TVs, etc.

O Application guides: Smart phones/tablets

#### PART NUMBER CONSTRUCTION

MEA	1608	PH	270	T	A0G
Series name	L×W×T dimensions 1.6×0.8×0.5 mm	Product internal code	Capacitance (pF)	Packaging style	Internal code

#### CHARACTERISTICS SPECIFICATION TABLE

Cutoff frequency	Insertion loss 20dB	Rated voltage	Rated current	Part No.
( <b>1</b> .1.)		<b>AD</b>	( •)	
(MHZ)typ.	(MHZ)	(V)max.	(mA)max.	
410	800 to 3000	6.3	100	MEA1608PH270TA0G
420	800 to 3000	6.3	100	MEA1608PH220TA0G
480	800 to 3000	6.3	100	MEA1608PH150TA0G
	(MHz)typ. 410 420	frequency range           (MHz)typ.         (MHz)           410         800 to 3000           420         800 to 3000	frequency range           (MHz)typ.         (MHz)         (V)max.           410         800 to 3000         6.3           420         800 to 3000         6.3	Image         Image           (MHz)typ.         (MHz)         (V)max.         (mA)max.           410         800 to 3000         6.3         100           420         800 to 3000         6.3         100

#### Measurement equipment

Measurement item	Product No.	Manufacturer
Capacitance	4294A	Keysight Technologies
Frequency characteristics	N5230C	Keysight Technologies

\* Equivalent measurement equipment may be used.



Please be sure to request delivery specifications that provide further details on the features and specifications of the products for proper and safe use.
(1/4)
Please note that the contents may change without any prior notice due to reasons such as upgrading.
20190207

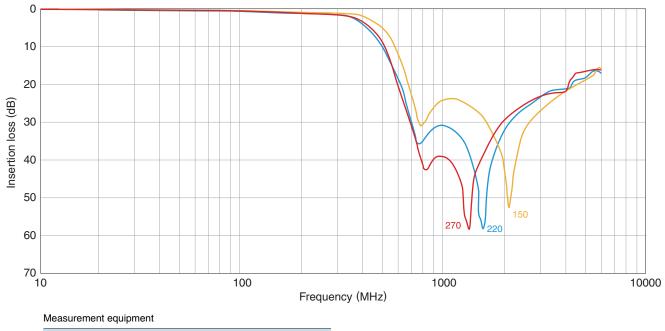
Downloaded from Arrow.com.

3tf\_commercial\_signal\_mea1608ph\_en



# MEA1608PH type

### ■ INSERTION LOSS VS. FREQUENCY CHARACTERISTICS



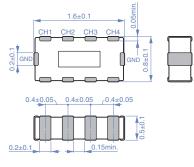
Product No.	Manufacturer	
N5230C	Keysight Technologies	

\* Equivalent measurement equipment may be used.

Please be sure to request delivery specifications that provide further details on the features and specifications of the products for proper and safe use.
 Please note that the contents may change without any prior notice due to reasons such as upgrading.
 20190207

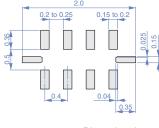
# MEA1608PH type

#### SHAPE & DIMENSIONS



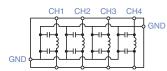
Dimensions in mm

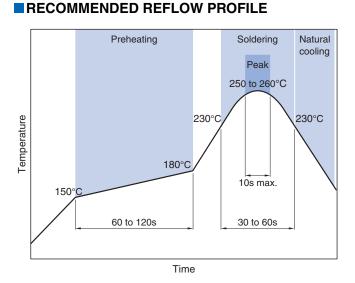
#### RECOMMENDED LAND PATTERN



Dimensions in mm

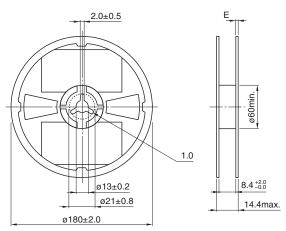
### **CIRCUIT DIAGRAM**





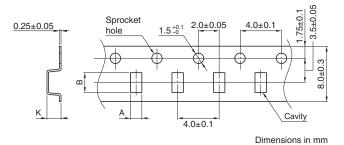
#### PACKAGING STYLE

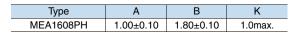
#### **REEL DIMENSIONS**

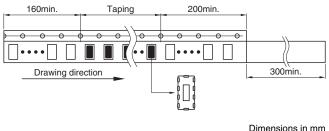


Dimensions in mm

#### **TAPE DIMENSIONS**







Dimensions in mm

#### **PACKAGE QUANTITY**

Package quantity 4,000 pcs/reel

#### TEMPERATURE RANGE, INDIVIDUAL WEIGHT

Storage temperature range*	Individual weight
–40 to +85 °C	3.5 mg
	temperature range*

The storage temperature range is for after the assembly.

A Please be sure to request delivery specifications that provide further details on the features and specifications of the products for proper and safe use. Please note that the contents may change without any prior notice due to reasons such as upgrading. (3/4)

## **REMINDERS FOR USING THESE PRODUCTS**

Before using these products, be sure to request the delivery specifications.

## SAFETY REMINDERS

Please pay sufficient attention to the warnings for safe designing when using this products.

The storage period is less than 12 months. Be sure to follow the storage conditions (temperature: 5 to 40°C, humidity: 10 to 75% RH or less). If the storage period elapses, the soldering of the terminal electrodes may deteriorate.			
○ Do not use or store in locations where there are conditions such as gas corrosion (salt, acid, alkali, etc.).			
<ul> <li>Before soldering, be sure to preheat components.</li> <li>The preheating temperature should be set so that the temperature d does not exceed 150°C.</li> </ul>	lifference between the solder temperature and chip temperature		
<ul> <li>Soldering corrections after mounting should be within the range of the If overheated, a short circuit, performance deterioration, or lifespan short</li> </ul>			
When embedding a printed circuit board where a chip is mounted to a set, be sure that residual stress is not given to the chip due to the overall distortion of the printed circuit board and partial distortion such as at screw tightening portions.			
<ul> <li>Self heating (temperature increase) occurs when the power is turne design.</li> </ul>	d ON, so the tolerance should be sufficient for the set thermal		
<ul> <li>Carefully lay out the coil for the circuit board design of the non-magne</li> <li>A malfunction may occur due to magnetic interference.</li> </ul>	tic shield type.		
$\bigcirc$ Use a wrist band to discharge static electricity in your body through th	e grounding wire.		
$\bigcirc$ Do not expose the products to magnets or magnetic fields.			
$\bigcirc$ Do not use for a purpose outside of the contents regulated in the deliv	very specifications.		
<ul> <li>The products listed on this catalog are intended for use in general e ment, home appliances, amusement equipment, computer equipment ment, industrial robots) under a normal operation and use condition. The products are not designed or warranted to meet the requirements ity require a more stringent level of safety or reliability, or whose failure person or property.</li> <li>If you intend to use the products in the applications listed below or if y set forth in the each catalog, please contact us.</li> </ul>	nt, personal equipment, office equipment, measurement equip- of the applications listed below, whose performance and/or qual- e, malfunction or trouble could cause serious damage to society,		
<ul> <li>(1) Aerospace/aviation equipment</li> <li>(2) Transportation equipment (cars, electric trains, ships, etc.)</li> <li>(3) Medical equipment</li> <li>(4) Power-generation control equipment</li> <li>(5) Atomic energy-related equipment</li> <li>(6) Seabed equipment</li> <li>(7) Transportation control equipment</li> <li>When designing your equipment even for general-purpose applications, y tection circuit/device or providing backup circuits in your equipment.</li> </ul>	<ul> <li>(8) Public information-processing equipment</li> <li>(9) Military equipment</li> <li>(10) Electric heating apparatus, burning equipment</li> <li>(11) Disaster prevention/crime prevention equipment</li> <li>(12) Safety equipment</li> <li>(13) Other applications that are not considered general-purpose applications</li> </ul>		

A Please be sure to request delivery specifications that provide further details on the features and specifications of the products for proper and safe use. Please note that the contents may change without any prior notice due to reasons such as upgrading. (4/4)20190207