RoHS Reach Halogen Free Pb Free



## MLG1005S91NHT000

Applications	Commercial Grade	
Feature	Multilayer  Non-Mag Core Non-Magnetic Core (Dielectric Ceramic)	
Series   Type	MLG	
Status	Production	
Brand	TDK	



	Size	
Length(L)	1.00mm ±0.05mm	
Width(W)	0.50mm ±0.05mm	
Thickness   Height	0.50mm ±0.05mm	
Recommended Land Pattern (A)	0.50mm Nom.	
Recommended Land Pattern (B)	0.40mm Nom.	
Recommended Land Pattern (C)	0.50mm Nom.	

Electrical Characteristics		
Inductance	91nH ±3% at 100MHz	
Rated Current	200mA	
DC Resistance [Typ.]	1.14Ω	
DC Resistance [Max.]	1.8Ω	
Self Resonant Frequency [Min.]	700MHz	
Self Resonant Frequency [Typ.]	900MHz	
Q [Min.]	8 at 100MHz	
Q [Typ.]	11 at 100MHz	

<b>O</b> ther		
Operating Temp. Range (Including Self-Temp. Rise)	-55 to 125°C	
Soldering Method	Reflow	
Soldering Method	Iron Soldering	
AEC-Q200	NO	
Packing	Punched (Paper)Taping [180mm Reel, Tape width 8mm]	
Package Quantity	10000pcs	
Weight	0.001g	

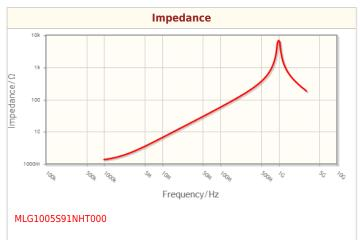
 $<sup>!\ \</sup>mbox{Images}$  are for reference only and show exemplary products.

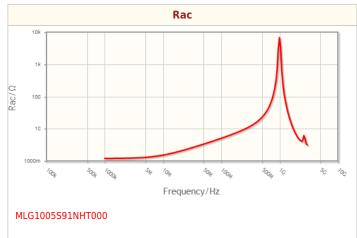
<sup>!</sup> This PDF document was created based on the data listed on the TDK Corporation website.

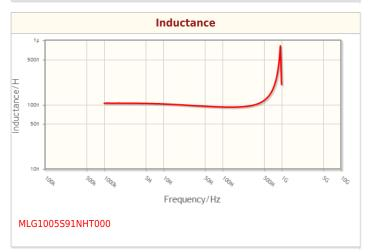
<sup>!</sup> All specifications are subject to change without notice.

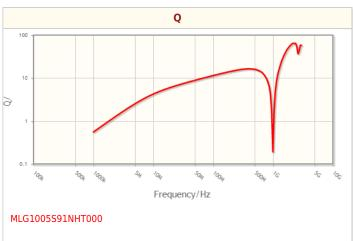
RoHS Reach Halogen Free Pb Free

## Characteristic Graphs(This is reference data, and does not guarantee the products characteristics.)







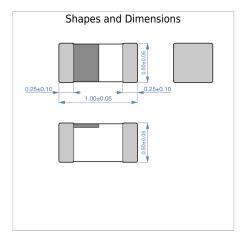



<sup>!</sup> Images are for reference only and show exemplary products.

<sup>!</sup> This PDF document was created based on the data listed on the TDK Corporation website.

<sup>!</sup> All specifications are subject to change without notice.

## **Associated Images**





 $<sup>!\ \</sup>mbox{Images}$  are for reference only and show exemplary products.

<sup>!</sup> This PDF document was created based on the data listed on the TDK Corporation website.

<sup>!</sup> All specifications are subject to change without notice.