SMD / SMT Inductors (Coils) CLF12555T-471M

Applications	Commercial Grade	
Feature	Wire Wound Wire Wound	
	Shield Magnetic Shield	
	Ferrite Core	
Series Type	CLF	120
Status	Obsolete	
	Recommended Alternate Part No. : <u>CLF12555T-471M-D</u> (Interchangeability is not	
	guaranteed.)	
	Discontinue Issue Date : May.18, 2017	
	Last Purchase Order Date : Mar.29, 2019	
	Last Shipment Date : Sep.30, 2019	
Brand	TDK	

	Size
Length(L)	12.50mm ±0.30mm
Width(W)	12.10mm +0.30,-0.20mm
Thickness Height	5.50mm ±0.35mm
Recommended Land Pattern (A)	2.70mm Nom.
Recommended Land Pattern (B)	8.30mm Nom.
Recommended Land Pattern (C)	3.20mm Nom.

Electrical Characteristics				
Inductance	470µH ±20% at 100kHz			
Rated Current (L Change) [Typ.]	1A (10% Down)			
Rated Current (L Change) [Max.]				
Rated Current (Temperature Rise) [Typ.]	600mA (30°C Rise)			
Rated Current (Temperature Rise) [Max.]				
DC Resistance [Typ.]	795mΩ			
DC Resistance [Max.]	954mΩ			
Self Resonant Frequency [Min.]				
Self Resonant Frequency [Typ.]				
Q [Min.]				
Q [Typ.]				

Other				
Operating Temp. Range (Including Self-Temp. Rise)	-40 to 105°C			
Caldering Mathed	Reflow			
Soldering Method	Iron Soldering			
AEC-Q200	NO			
Packing Punched (Paper)Taping [330mm Reel]				
Package Quantity	500pcs			

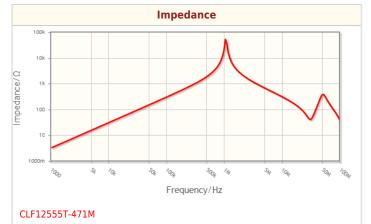
Downloaded from Arrow.com.

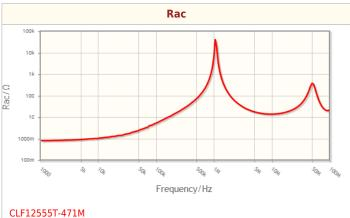
! Images are for reference only and show exemplary products. ! This PDF document was created based on the data listed on the TDK Corporation website.

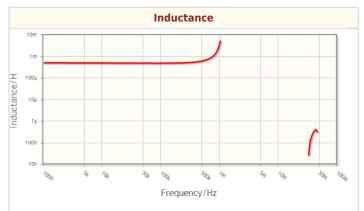
! All specifications are subject to change without notice.

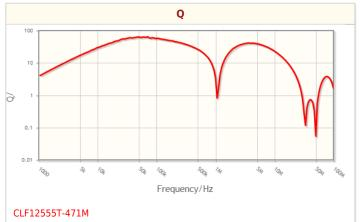
Weight

Characteristic Graphs(This is reference data, and does not guarantee the products characteristics.)

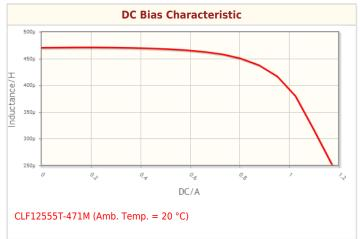


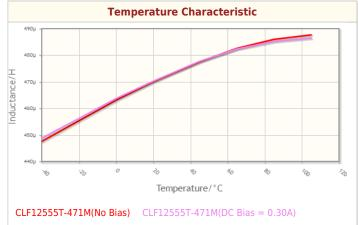






CLF12555T-471M



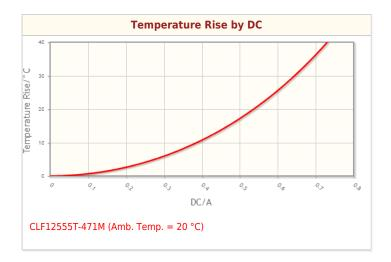


! Images are for reference only and show exemplary products.

! This PDF document was created based on the data listed on the TDK Corporation website.

! All specifications are subject to change without notice.

Characteristic Graphs(This is reference data, and does not guarantee the products characteristics.)

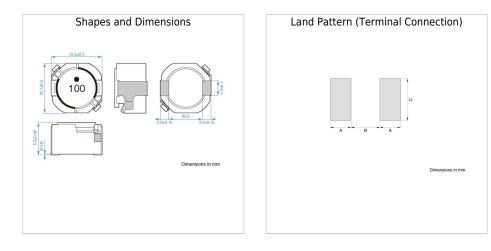


! Images are for reference only and show exemplary products.

! This PDF document was created based on the data listed on the TDK Corporation website.

! All specifications are subject to change without notice.

Associated Images



! Images are for reference only and show exemplary products.

! This PDF document was created based on the data listed on the TDK Corporation website.

! All specifications are subject to change without notice.