SMD / SMT Inductors (Coils) MLG0603S10NJTD25

Applications	Automotive Grade	
Feature	AEC-Q200AEC-Q200 Multilayer Non-Mag Core Non-Magnetic Core (Dielectric Ceramic)	
Series Type	MLG	
Status	Production	
Brand	ТОК	

Size		
Length(L)	0.60mm ±0.03mm	
Width(W)	0.30mm ±0.03mm	
Thickness Height	0.30mm ±0.03mm	
Recommended Land Pattern (A)	0.25mm Nom.	
Recommended Land Pattern (B)	0.30mm Nom.	
Recommended Land Pattern (C)	0.30mm Nom.	

Electrical Characteristics		
Inductance	10nH ±5% at 100MHz	
Rated Current	200mA	
DC Resistance [Typ.]	530mΩ	
DC Resistance [Max.]	800mΩ	
Self Resonant Frequency [Min.]	3.2GHz	
Self Resonant Frequency [Typ.]	4.1GHz	
Q [Min.]	5 at 100MHz	
Q [Typ.]		

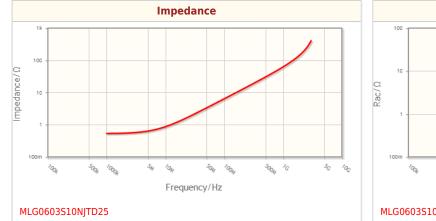
Other			
Operating Temp. Range (Including Self-Temp. Rise)	-55 to 125°C		
Coldering Mathed	Reflow		
Soldering Method	Iron Soldering		
AEC-Q200	YES		
Packing	Punched (Paper)Taping [180mm Reel, Tape width 8mm]		
Package Quantity	15000pcs		
Weight	0.0002g		

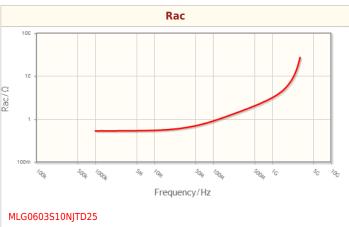
! Images are for reference only and show exemplary products.

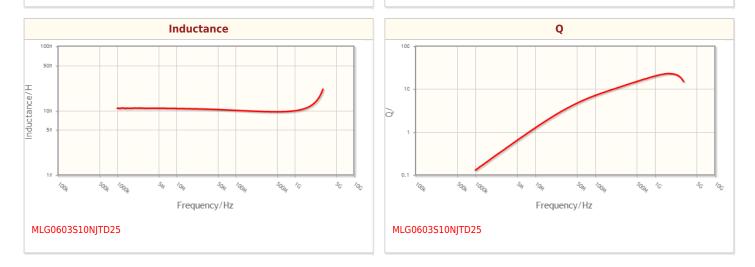
! This PDF document was created based on the data listed on the TDK Corporation website.

! All specifications are subject to change without notice.

Characteristic Graphs(This is reference data, and does not guarantee the products characteristics.)







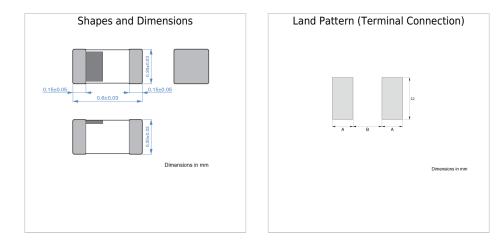
! Images are for reference only and show exemplary products.

! This PDF document was created based on the data listed on the TDK Corporation website.

! All specifications are subject to change without notice.

RoHS Reach Halogen Free Pb Free

Associated Images



! Images are for reference only and show exemplary products.

! This PDF document was created based on the data listed on the TDK Corporation website.

! All specifications are subject to change without notice.