
High Temperature Low Leakage Automotive Varistors



150°C Rated Low Leakage Automotive Varistors



GENERAL DESCRIPTION

AVX High Temperature Low Leakage Multi-Layer Varistors are designed for underhood and high temperature applications where low leakage component is required Parts are tested, qualified and specified to 150°C.

The MLV advantage is EMI/RFI attenuation in the off state. This allows designers the ability to to combine the circuit protection and EMI/RFI attenuation function into a single highly reliable device.

GENERAL CHARACTERISTICS

• Operating Temperature: -55°C to 150°C

FEATURES

- Rated at 150°C
- AEC Q200 qualified
- ESD rating to 25kV (HBM ESD Level 6)
- EMI/RFI attenuation in off state
- Very Low Leakage

APPLICATIONS

- Under hood
- High temperature applications
- Bus Interface Protection
- CAN Bus
- BCM, TCU
- Capacitance sensitive applications and more

COMMUNICATION BUS - HIGH TEMPERATURE LOW LEAKAGE VARISTOR

HOW TO ORDER



ATL

Series
Automotive
High Temperature
Low Leakage



Case Size 07 = 0603

R

PackagingD = 7" (1000 pcs)
R = 7" (4,000 pcs)
T = 13" (10,000pcs)

P

Termination P = Ni Barrier/100% Sn



PN	V _w (DC)	V _w (AC)	$V_{\scriptscriptstyle B}$	V c	I _{vc}	I _{L1}	I _{L2}	E _T	I _P	Тур Сар	Cap Tol	Freq	V_{Jump}	P _{Diss max}
CANATL07	32	25	61±15%	120	1	1	<1	0.05	5	10	±50%	М	27.5	0.003

DC Working Voltage [V] Typical leakage current at 28Vdc, 25°C [µA] $V_w(DC)$ I_{L2} $V_w(AC)$ AC Working Voltage [V] E_{T} Transient Energy Rating [J, 10x1000µS] Breakdown Votage [V @ 1mA_{DC}, 25°C] V_{B} Peak Current Rating [A, 8x20µS] $V_{\rm C}$ Clamping Votage [V @ I_{IVC}] Cap Capacitance [pF] @ 1KHz specified and 0.5V_{RMS} Test Current for VC [A, 8x20µs] Jump Start [V, 5 min] I_{VC} V_{Jump} Maximum leakage current at the working voltage, 25°C [µA] P_{DISS} Max Power Dissipation [W]

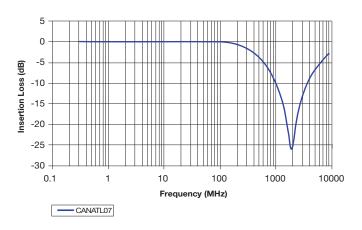


High Temperature Low Leakage Automotive Varistors

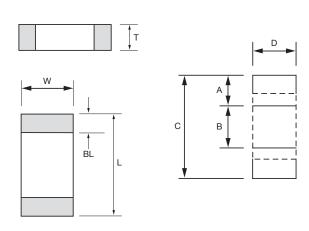


150°C Rated Low Leakage Automotive Varistors

S21 CHARACTERISTICS



PHYSICAL DIMENSIONS AND RECOMMENDED PAD LAYOUT



0603 Disc	mm (inches)			
L	W	Т	BL	
1.60±0.15 (0.063±0.006)	0.80±0.15 (0.032±0.006)	0.90 MAX (0.035 MAX)	0.35±0.15 (0.014±0.006)	

0603 Solo	mm (inches)		
Α	В	С	D
0.89 (0.035)	0.76 (0.030)	2.54 (0.100)	0.76 (0.030)