


NLV32T-391J-EFD

RoHS Reach Halogen Free Pb Free

Applications	Automotive Grade	
Feature	AEC-Q200 AEC-Q200  No Directivity No Directivity  Wire Wound Wire Wound  Ferrite Core	
Series   Type	NLV32-EFD	
Status	Production	
Brand	TDK	



Size		
Length(L)	3.20mm ±0.20mm	
Width(W)	2.50mm ±0.20mm	
Thickness   Height	2.20mm ±0.20mm	
Recommended Land Pattern (A)	1.20mm Nom.	
Recommended Land Pattern (B)	2.00mm Nom.	
Recommended Land Pattern (C)	2.00mm Nom.	

Electrical Characteristics		
Inductance	390μH ±5% at 796kHz	
Rated Current	35mA	
DC Resistance [Typ.]		
DC Resistance [Max.]	36Ω	
Self Resonant Frequency [Min.]	5MHz	
Self Resonant Frequency [Typ.]		
Q [Min.]	20 at 796kHz	
Q [Typ.]		

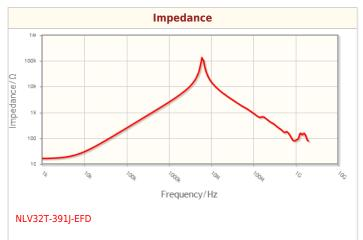
Other		
Operating Temp. Range (Including Self-Temp. Rise)	-40 to 105°C	
	Wave (Flow)	
Soldering Method	Reflow	
	Iron Soldering	
AEC-Q200	YES	
Packing	Embossed (Plastic)Taping [180mm Reel]	
Package Quantity	2000pcs	
Weight	0.05g	

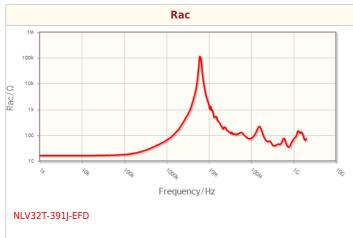
<sup>!</sup> Images are for reference only and show exemplary products. ! This PDF document was created based on the data listed on the TDK Corporation website.

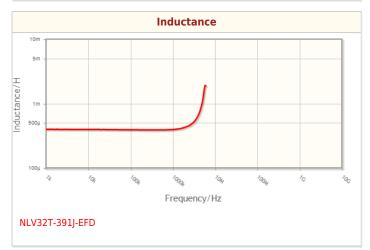
<sup>!</sup> All specifications are subject to change without notice.

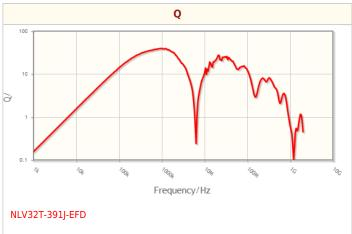
RoHS Reach Halogen Free Pb Free

## Characteristic Graphs(This is reference data, and does not guarantee the products characteristics.)







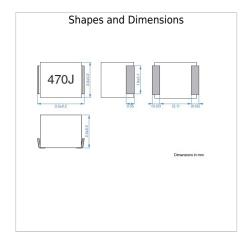



<sup>!</sup> Images are for reference only and show exemplary products.

<sup>!</sup> This PDF document was created based on the data listed on the TDK Corporation website.

<sup>!</sup> All specifications are subject to change without notice.

## **Associated Images**





 $<sup>!\ \</sup>mbox{Images}$  are for reference only and show exemplary products.

<sup>!</sup> This PDF document was created based on the data listed on the TDK Corporation website.

<sup>!</sup> All specifications are subject to change without notice.