SMD / SMT Inductors (Coils) MLG0603S3N6BTD25

Applications	Automotive Grade	
Feature	AEC-Q200 AEC-Q200 Multilayer Non-Mag Core Non-Magnetic Core (Dielectric Ceramic)	
Series Type	MLG	
Status	Production	
Brand	ТДК	

Size		
Length(L)	0.60mm ±0.03mm	
Width(W)	0.30mm ±0.03mm	
Thickness Height	0.30mm ±0.03mm	
Recommended Land Pattern (A)	0.25mm Nom.	
Recommended Land Pattern (B)	0.30mm Nom.	
Recommended Land Pattern (C)	0.30mm Nom.	

Electrical Characteristics		
Inductance	3.6nH ±0.1nH at 100MHz	
Rated Current	300mA	
DC Resistance [Typ.]	220mΩ	
DC Resistance [Max.]	350mΩ	
Self Resonant Frequency [Min.]	5.5GHz	
Self Resonant Frequency [Typ.]	6.9GHz	
Q [Min.]	4 at 100MHz	
Q [Typ.]		

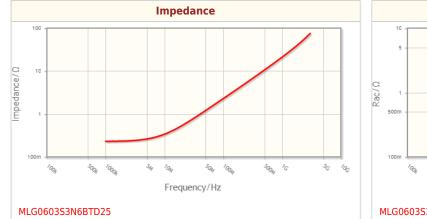
Other		
Operating Temp. Range (Including Self-Temp. Rise)	-55 to 125°C	
Coldering Mathed	Reflow	
Soldering Method	Iron Soldering	
AEC-Q200	YES	
Packing	Punched (Paper)Taping [180mm Reel, Tape width 8mm]	
Package Quantity	15000pcs	
Weight	0.0002g	

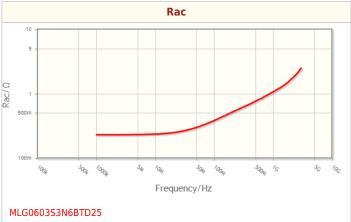
! Images are for reference only and show exemplary products.

! This PDF document was created based on the data listed on the TDK Corporation website.

 $! \ \mbox{All specifications} \ \mbox{are subject to change without notice}.$

Characteristic Graphs(This is reference data, and does not guarantee the products characteristics.)





Q

SOM TOOM

Frequency/Hz

₹G

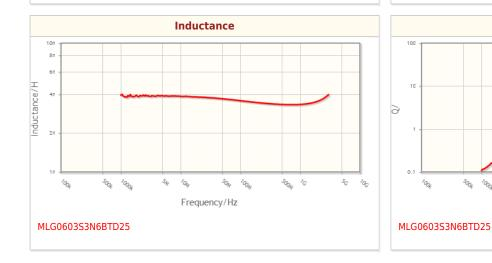
500₁₄

S_G

 \mathcal{C}

Szy

1qu

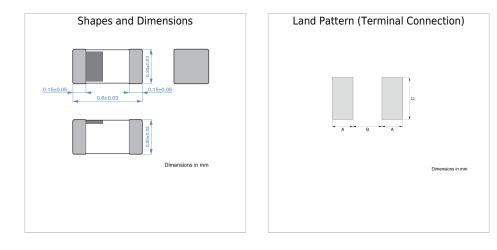


! Images are for reference only and show exemplary products.

! This PDF document was created based on the data listed on the TDK Corporation website.

! All specifications are subject to change without notice.

Associated Images



! Images are for reference only and show exemplary products.

! This PDF document was created based on the data listed on the TDK Corporation website.

! All specifications are subject to change without notice.