RoHS Reach Halogen Free Pb Free



MLG0603P1N3STD25

Applications	Automotive Grade	
Feature	AEC-Q200 AEC-Q200 Multilayer Multilayer Non-Mag Core Non-Magnetic Core (Dielectric Ceramic) High Q High Q	
Series Type	MLG-P	
Status	Production	
Brand	TDK	



9	Size
Length(L)	0.60mm ±0.03mm
Width(W)	0.30mm ±0.03mm
Thickness Height	0.30mm ±0.03mm
Recommended Land Pattern (A)	0.25mm Nom.
Recommended Land Pattern (B)	0.30mm Nom.
Recommended Land Pattern (C)	0.30mm Nom.

Electrical Characteristics			
Inductance	1.3nH ± 0.3 nH at 500MHz		
Rated Current	800mA		
DC Resistance [Typ.]	30mΩ		
DC Resistance [Max.]	80mΩ		
Self Resonant Frequency [Min.]	10GHz		
Self Resonant Frequency [Typ.]	13.9GHz		
Q [Min.]	14 at 500MHz		
Q [Typ.]	17 at 500MHz		

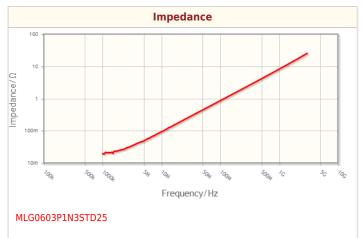
Other		
Operating Temp. Range (Including Self-Temp. Rise)	-55 to 125°C	
Soldering Method	Reflow	
AEC-Q200	YES	
Packing	Punched (Paper)Taping [180mm Reel, Tape width 8mm]	
Package Quantity	15000pcs	
Weight	0.0002g	

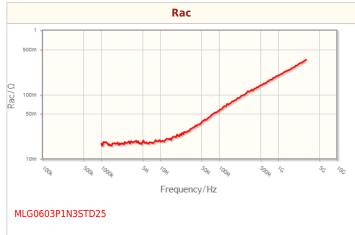
 $^{!\ \}mbox{lmages}$ are for reference only and show exemplary products.

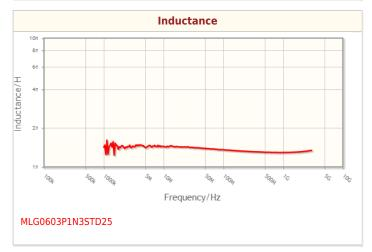
[!] This PDF document was created based on the data listed on the TDK Corporation website.

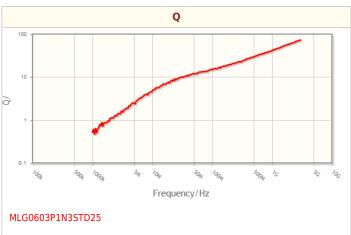
[!] All specifications are subject to change without notice.

Characteristic Graphs(This is reference data, and does not guarantee the products characteristics.)







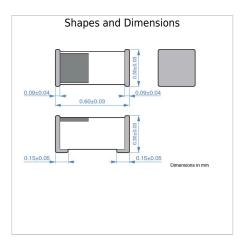


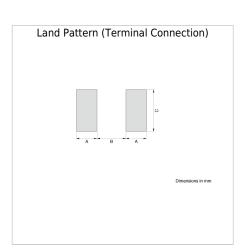
[!] Images are for reference only and show exemplary products.

[!] This PDF document was created based on the data listed on the TDK Corporation website.

[!] All specifications are subject to change without notice.

Associated Images





 $^{!\ \}mbox{Images}$ are for reference only and show exemplary products.

[!] This PDF document was created based on the data listed on the TDK Corporation website.

[!] All specifications are subject to change without notice.