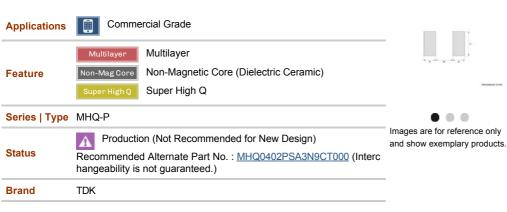




Inductors (Coils)

Product Top Page	Search by Part No.	Search by Characteristics	Cross Reference	Catalog	Tech Notes	▼ more

MHQ0402P3N9CT000

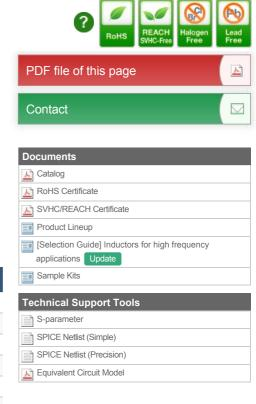


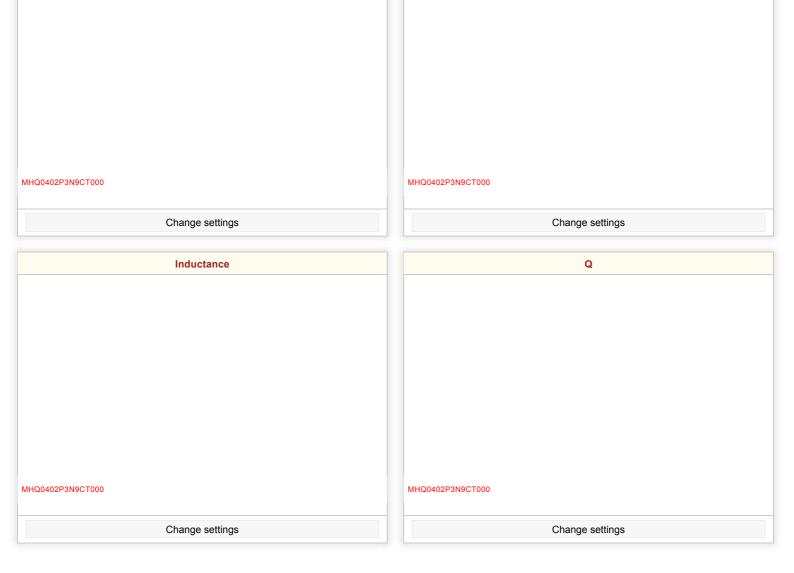
Size	
Length(L)	0.44mm ±0.02mm
Width(W)	0.24mm ±0.02mm
Thickness Height	0.24mm ±0.02mm
Recommended Land Pattern (A)	0.15mm to 0.20mm
Recommended Land Pattern (B)	0.20mm Nom.
Recommended Land Pattern (C)	0.18mm to 0.20mm

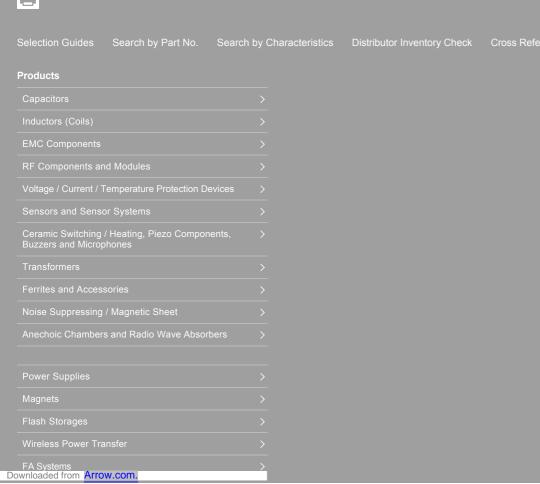
Electrical Characteristics		
Inductance	3.9nH ±0.2nH at 500MHz	
Rated Current	200mA	
DC Resistance [Typ.]	290mΩ	
DC Resistance [Max.]	500mΩ	
Self Resonant Frequency [Min.]	5GHz	
Self Resonant Frequency [Typ.]	6.8GHz	
Q [Min.]	10 at 500MHz	
Q [Typ.]	14 at 500MHz	

ther				
Operating Temp. Range (Including Self-Temp. Rise)	-55 to 125°C			
Soldering Method	Reflow			
AEC-Q200	No			
Packing	Punched (Paper)Taping [180mm Reel]			
Package Quantity	20000pcs			
Weight	0.00011g			

Characteristic Graph (This is reference data, and does not guarantee the products characteristics.)







Micro Modules (Substrates with Built-in ICs, Products > Utilizing with SESUB) **Application Guides Technical Support**

Copyright(c) 2019 TDK Corporation. All rights reserved. TDK logo is a trademark or registered trademark of TDK Corporation.





