

MLG0402Q3N9ST000

RoHS Reach Halogen Free Pb Free

Applications	Commercial Grade
	Multilayer Multilayer
Feature	Non-Mag Core Non-Magnetic Core (Dielectric Ceramic)
	High Q High Q
Series   Type	MLG-Q
Status	Production
Brand	TDK



Size		
Length(L)	0.40mm ±0.02mm	
Width(W)	0.20mm ±0.02mm	
Thickness   Height	0.20mm ±0.02mm	
Recommended Land Pattern (A)	0.15mm to 0.20mm	
Recommended Land Pattern (B)	0.20mm Nom.	
Recommended Land Pattern (C)	0.18mm to 0.20mm	

Electrical Characteristics		
Inductance	3.9nH ±0.3nH at 100MHz	
Rated Current	180mA	
DC Resistance [Typ.]	770mΩ	
DC Resistance [Max.]	1.2Ω	
Self Resonant Frequency [Min.]	6GHz	
Self Resonant Frequency [Typ.]	8.8GHz	
Q [Min.]	2 at 100MHz	
Q [Typ.]	3 at 100MHz	

<b>O</b> ther		
Operating Temp. Range (Including Self-Temp. Rise)	-55 to 125°C	
Soldering Method	Reflow	
AEC-Q200	NO	
Packing	Punched (Paper)Taping [180mm Reel, Tape width 8mm]	
Package Quantity	20000pcs	
Weight	0.00007g	

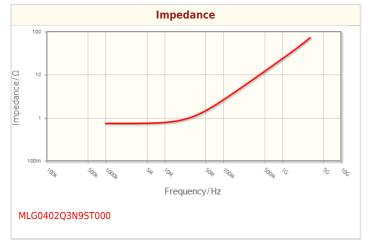
<sup>!</sup> Images are for reference only and show exemplary products.

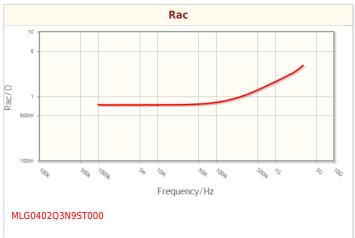
<sup>!</sup> This PDF document was created based on the data listed on the TDK Corporation website.

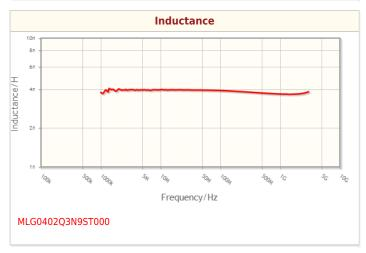
 $<sup>! \ \</sup>mbox{All specifications}$  are subject to change without notice.

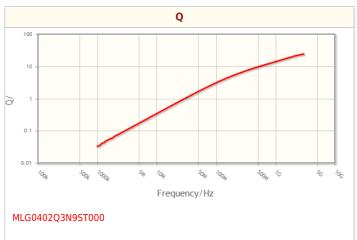
RoHS Reach Halogen Free Pb Free

## Characteristic Graphs(This is reference data, and does not guarantee the products characteristics.)









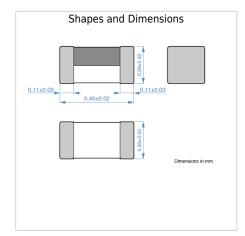
<sup>!</sup> Images are for reference only and show exemplary products.

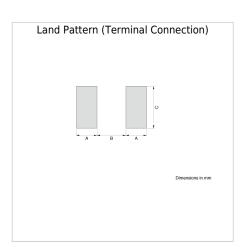
<sup>!</sup> This PDF document was created based on the data listed on the TDK Corporation website.

<sup>!</sup> All specifications are subject to change without notice.

RoHS Reach Halogen Free Pb Free

## **Associated Images**





<sup>!</sup> Images are for reference only and show exemplary products.

<sup>!</sup> This PDF document was created based on the data listed on the TDK Corporation website.

 $<sup>! \ \</sup>mbox{All specifications}$  are subject to change without notice.