

RoHS Reach Halogen Free Pb Free

Applications	Automotive Grade
	AEC-Q200 AEC-Q200
Feature	Multilayer Multilayer
	Non-Mag Core Non-Magnetic Core (Dielectric Ceramic)
Series Type	MLG
Status	Production
Brand	TDK



Size		
Length(L)	0.60mm ±0.03mm	
Width(W)	0.30mm ±0.03mm	
Thickness Height	0.30mm ±0.03mm	
Recommended Land Pattern (A)	0.25mm Nom.	
Recommended Land Pattern (B)	0.30mm Nom.	
Recommended Land Pattern (C)	0.30mm Nom.	

Electrical Characteristics		
Inductance	68nH ±3% at 100MHz	
Rated Current	50mA	
DC Resistance [Typ.]	2.4Ω	
DC Resistance [Max.]	3.5Ω	
Self Resonant Frequency [Min.]	1.05GHz	
Self Resonant Frequency [Typ.]	1.24GHz	
Q [Min.]	5 at 100MHz	
Q [Typ.]		

Other				
Operating Temp. Range (Including Self-Temp. Rise)	-55 to 125°C			
Coldaring Mathad	Reflow			
Soldering Method	Iron Soldering			
AEC-Q200	YES			
Packing	Punched (Paper)Taping [180mm Reel, Tape width 8mm]			
Package Quantity	15000pcs			
Weight	0.0002g			

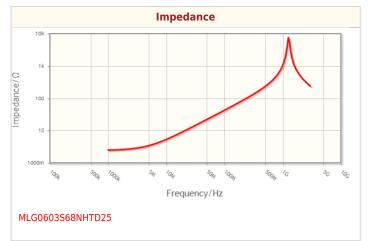
[!] Images are for reference only and show exemplary products.

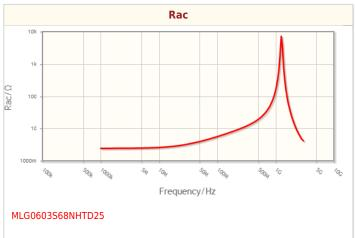
[!] This PDF document was created based on the data listed on the TDK Corporation website.

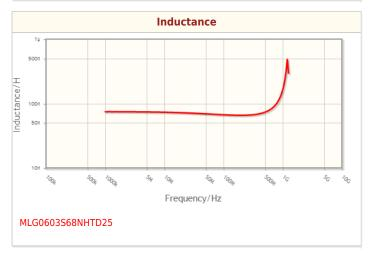
 $^{! \ \}mbox{All specifications}$ are subject to change without notice.

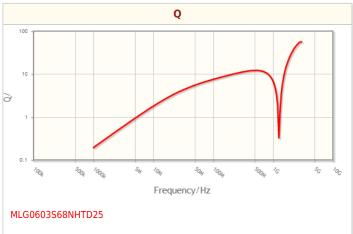
RoHS Reach Halogen Free Pb Free

Characteristic Graphs(This is reference data, and does not guarantee the products characteristics.)









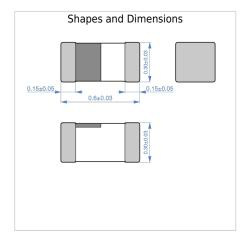
[!] Images are for reference only and show exemplary products.

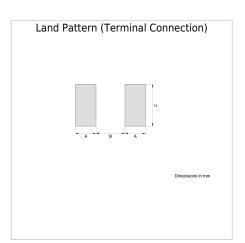
[!] This PDF document was created based on the data listed on the TDK Corporation website.

[!] All specifications are subject to change without notice.

RoHS Reach Halogen Free Pb Free

Associated Images





[!] Images are for reference only and show exemplary products.

[!] This PDF document was created based on the data listed on the TDK Corporation website.

 $^{! \ \}mbox{All specifications}$ are subject to change without notice.