

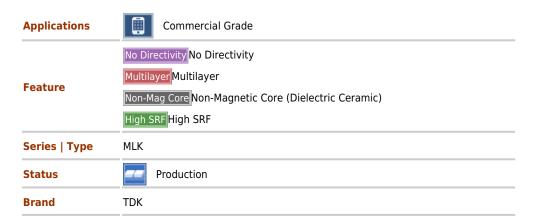
MLK1005SR15JT000













Size		
Length(L)	1.00mm ±0.10mm	
Width(W)	0.50mm ±0.10mm	
Thickness Height	0.50mm ±0.10mm	
Recommended Land Pattern (A)	0.50mm Nom.	
Recommended Land Pattern (B)	0.40mm Nom.	
Recommended Land Pattern (C)	0.50mm Nom.	

Electrical Characteristics		
Inductance	150nH ±5% at 100MHz	
Rated Current	80mA	
DC Resistance [Typ.]	3.58Ω	
DC Resistance [Max.]	5Ω	
Self Resonant Frequency [Min.]	1.1GHz	
Self Resonant Frequency [Typ.]	1.7GHz	
Q [Min.]	6 at 100MHz	
Q [Typ.]	8 at 100MHz	

Other		
Operating Temp. Range (Including Self-Temp. Rise)	-55 to 125°C	
Caldavian Mathad	Reflow	
Soldering Method	Iron Soldering	
AEC-Q200	No	
Packing	Punched (Paper)Taping [180mm Reel]	
Package Quantity	10000pcs	
Weight	0.001g	

[!] Images are for reference only and show exemplary products.

[!] This PDF document was created based on the data listed on the TDK Corporation website.

[!] All specifications are subject to change without notice.



MLK1005SR15JT000

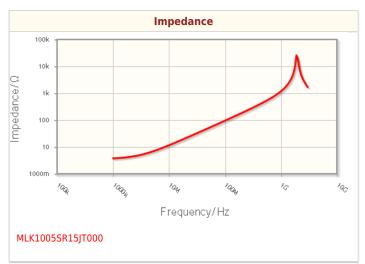


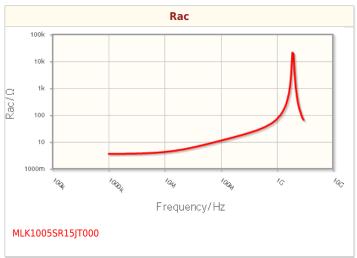


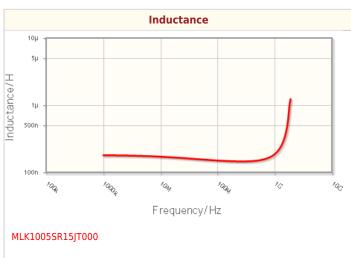


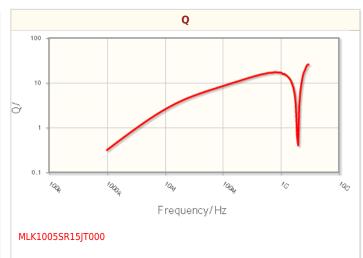


Characteristic Graphs(This is reference data, and does not guarantee the products characteristics.)









 $^{! \ \}mathsf{Images} \ \mathsf{are} \ \mathsf{for} \ \mathsf{reference} \ \mathsf{only} \ \mathsf{and} \ \mathsf{show} \ \mathsf{exemplary} \ \mathsf{products}.$

[!] This PDF document was created based on the data listed on the TDK Corporation website.

[!] All specifications are subject to change without notice.



MLK1005SR15JT000

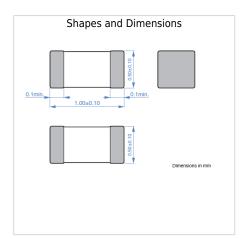


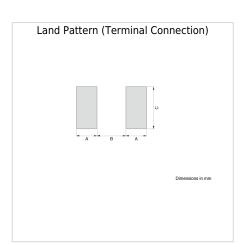






Associated Images





[!] This PDF document was created based on the data listed on the TDK Corporation website.

[!] All specifications are subject to change without notice.