RoHS Reach Halogen Free Pb Free



MLG0603S16NHTD25

Applications	Automotive Grade	
Feature	AEC-Q200 AEC-Q200 Multilayer Multilayer Non-Mag Core Non-Magnetic Core (Dielectric Ceramic)	
Series Type	MLG	
Status	Production	
Brand	TDK	



Size		
Length(L)	0.60mm ±0.03mm	
Width(W)	0.30mm ±0.03mm	
Thickness Height	0.30mm ±0.03mm	
Recommended Land Pattern (A)	0.25mm Nom.	
Recommended Land Pattern (B)	0.30mm Nom.	
Recommended Land Pattern (C)	0.30mm Nom.	

Electrical Characteristics		
Inductance	16nH ±3% at 100MHz	
Rated Current	180mA	
DC Resistance [Typ.]	700mΩ	
DC Resistance [Max.]	1.1Ω	
Self Resonant Frequency [Min.]	2.3GHz	
Self Resonant Frequency [Typ.]	3GHz	
Q [Min.]	6 at 100MHz	
Q [Typ.]		

Other		
Operating Temp. Range (Including Self-Temp. Rise)	-55 to 125°C	
Coldaring Mathad	Reflow	
Soldering Method	Iron Soldering	
AEC-Q200	YES	
Packing	Punched (Paper)Taping [180mm Reel, Tape width 8mm]	
Package Quantity	15000pcs	
Weight	0.0002g	

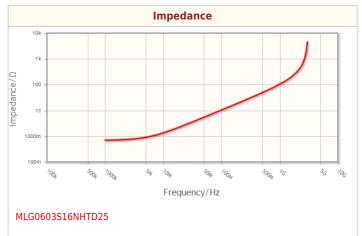
 $^{!\ \}mbox{Images}$ are for reference only and show exemplary products.

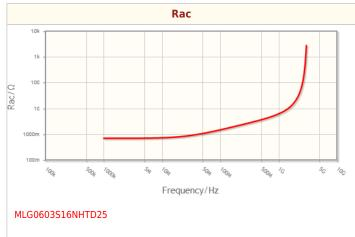
[!] This PDF document was created based on the data listed on the TDK Corporation website.

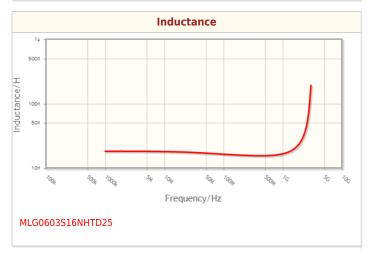
[!] All specifications are subject to change without notice.

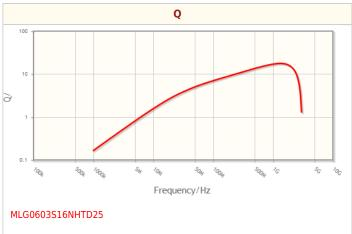
RoHS Reach Halogen Free Pb Free

Characteristic Graphs(This is reference data, and does not guarantee the products characteristics.)







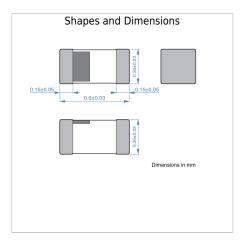


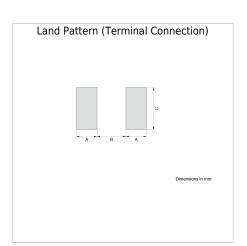
[!] Images are for reference only and show exemplary products.

[!] This PDF document was created based on the data listed on the TDK Corporation website.

[!] All specifications are subject to change without notice.

Associated Images





 $^{!\ \}mbox{Images}$ are for reference only and show exemplary products.

[!] This PDF document was created based on the data listed on the TDK Corporation website.

[!] All specifications are subject to change without notice.