




www.vishay.com

Vishay Semiconductors

Ultra-Fast Avalanche Sinterglass Diode



FEATURES

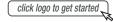
- High reverse voltage
- · Glass passivated
- · Low reverse current
- Low forward voltage drop
- Hermetically sealed axial-leaded glass envelope
- Material categorization: for definitions of compliance please see www.vishay.com/doc?99912





HALOGEN FREE

DESIGN SUPPORT TOOLS





MECHANICAL DATA

Case: SOD-64

Terminals: plated axial leads, solderable per MIL-STD-750,

method 2026

Polarity: color band denotes cathode end

Mounting position: any Weight: approx. 858 mg

APPLICATIONS

- Switched mode power supplies
- High-frequency inverter circuits

ORDERING INFORMATION (Example)					
DEVICE NAME	IAME ORDERING CODE TAPED UNITS MINIMUM ORDER QUANT				
BYV98-200	BYV98-200-TR	2500 per 10" tape and reel	12 500		
BYV98-200	BYV98-200-TAP	2500 per ammopack	12 500		

PARTS TABLE					
PART	TYPE DIFFERENTIATION	PACKAGE			
BYV98-50	$V_R = 50 \text{ V}; I_{F(AV)} = 4 \text{ A}$	SOD-64			
BYV98-100	$V_R = 100 \text{ V}; I_{F(AV)} = 4 \text{ A}$	SOD-64			
BYV98-150	$V_R = 150 \text{ V}; I_{F(AV)} = 4 \text{ A}$	SOD-64			
BYV98-200	$V_R = 200 \text{ V}; I_{F(AV)} = 4 \text{ A}$	SOD-64			

ABSOLUTE MAXIMUM RATINGS (T _{amb} = 25 °C, unless otherwise specified)							
PARAMETER	TEST CONDITION	PART	SYMBOL	VALUE	UNIT		
		BYV98-50	$V_R = V_{RRM}$	50	٧		
Reverse voltage = repetitive peak reverse	See electrical characteristics	BYV98-100	$V_R = V_{RRM}$	100	V		
voltage		BYV98-150	$V_R = V_{RRM}$	150	V		
		BYV98-200	$V_R = V_{RRM}$	200	V		
Peak forward surge current	$t_p = 10$ ms, half sine wave		I _{FSM}	70	Α		
Average forward current	T _{amb} = 30 °C, I = 10 mm		I _{F(AV)}	4	А		
Junction and storage temperature range			$T_j = T_{stg}$	-55 to +175	°C		
Non repetitive reverse avalanche energy	I _{(BR)R} = 1 A		E _R	20	mJ		



www.vishay.com

Vishay Semiconductors

MAXIMUM THERMAL RESISTANCE (T _{amb} = 25 °C, unless otherwise specified)						
PARAMETER TEST CONDITION		SYMBOL	VALUE	UNIT		
Junction ambient	Lead length I = 10 mm, T _L = constant	R _{thJA}	25	K/W		

ELECTRICAL CHARACTERISTICS (T _{amb} = 25 °C, unless otherwise specified)							
PARAMETER	TEST CONDITION	PART	SYMBOL	MIN.	TYP.	MAX.	UNIT
Forward voltage	I _F = 5 A		V _F	-	-	1.1	V
Reverse current	$V_R = V_{RRM}$		I _R	-	-	10	μA
	$V_R = V_{RRM}$, $T_j = 150$ °C		I _R	-	-	200	μA
Reverse breakdown voltage	I _R = 100 μA	BYV98-50	V _{(BR)R}	60	-	-	V
		BYV98-100	V _{(BR)R}	120	-	-	V
		BYV98-150	V _{(BR)R}	170	-	-	V
		BYV98-200	V _{(BR)R}	220	-	-	V
Reverse recovery time	$I_F = 0.5 \text{ A}, I_R = 1 \text{ A}, I_R = 0.25 \text{ A}$		t _{rr}	ı	-	35	ns

TYPICAL CHARACTERISTICS (T_{amb} = 25 °C, unless otherwise specified)

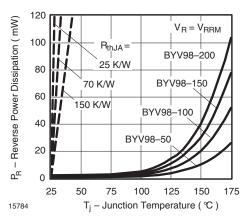


Fig. 1 - Max. Reverse Power Dissipation vs. Junction Temperature

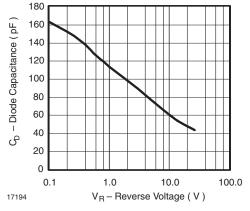


Fig. 3 - Diode Capacitance vs. Reverse Voltage

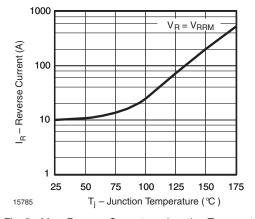


Fig. 2 - Max. Reverse Current vs. Junction Temperature

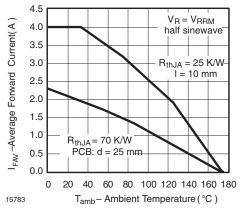


Fig. 4 - Max. Average Forward Current vs. Ambient Temperature

Vishay Semiconductors

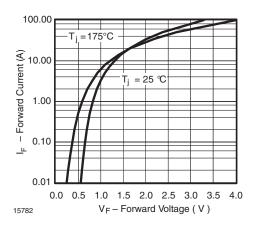
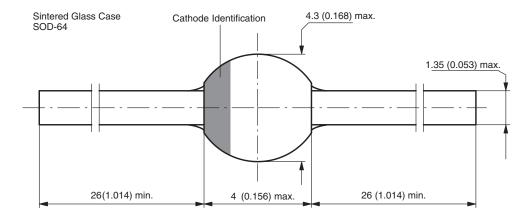


Fig. 5 - Max. Forward Current vs. Forward Voltage

PACKAGE DIMENSIONS in millimeters (inches): SOD-64



Document-No.: 6.563-5006.4-4 Rev. 3 - Date: 09.February.2005

94 9587

Legal Disclaimer Notice



Vishay

Disclaimer

ALL PRODUCT, PRODUCT SPECIFICATIONS AND DATA ARE SUBJECT TO CHANGE WITHOUT NOTICE TO IMPROVE RELIABILITY, FUNCTION OR DESIGN OR OTHERWISE.

Vishay Intertechnology, Inc., its affiliates, agents, and employees, and all persons acting on its or their behalf (collectively, "Vishay"), disclaim any and all liability for any errors, inaccuracies or incompleteness contained in any datasheet or in any other disclosure relating to any product.

Vishay makes no warranty, representation or guarantee regarding the suitability of the products for any particular purpose or the continuing production of any product. To the maximum extent permitted by applicable law, Vishay disclaims (i) any and all liability arising out of the application or use of any product, (ii) any and all liability, including without limitation special, consequential or incidental damages, and (iii) any and all implied warranties, including warranties of fitness for particular purpose, non-infringement and merchantability.

Statements regarding the suitability of products for certain types of applications are based on Vishay's knowledge of typical requirements that are often placed on Vishay products in generic applications. Such statements are not binding statements about the suitability of products for a particular application. It is the customer's responsibility to validate that a particular product with the properties described in the product specification is suitable for use in a particular application. Parameters provided in datasheets and / or specifications may vary in different applications and performance may vary over time. All operating parameters, including typical parameters, must be validated for each customer application by the customer's technical experts. Product specifications do not expand or otherwise modify Vishay's terms and conditions of purchase, including but not limited to the warranty expressed therein.

Hyperlinks included in this datasheet may direct users to third-party websites. These links are provided as a convenience and for informational purposes only. Inclusion of these hyperlinks does not constitute an endorsement or an approval by Vishay of any of the products, services or opinions of the corporation, organization or individual associated with the third-party website. Vishay disclaims any and all liability and bears no responsibility for the accuracy, legality or content of the third-party website or for that of subsequent links.

Except as expressly indicated in writing, Vishay products are not designed for use in medical, life-saving, or life-sustaining applications or for any other application in which the failure of the Vishay product could result in personal injury or death. Customers using or selling Vishay products not expressly indicated for use in such applications do so at their own risk. Please contact authorized Vishay personnel to obtain written terms and conditions regarding products designed for such applications.

No license, express or implied, by estoppel or otherwise, to any intellectual property rights is granted by this document or by any conduct of Vishay. Product names and markings noted herein may be trademarks of their respective owners.