RoHS



Vishay General Semiconductor

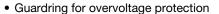
High Voltage Schottky Plastic Rectifier

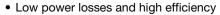
High Barrier Technology for Improved High Temperature Performance



PRIMARY CHARACTERISTICS					
I _{F(AV)}	5.0 A				
V_{RRM}	90 V, 100 V				
I _{FSM}	200 A				
V _F	0.70 V				
I _R	200 μΑ				
T _J max.	175 °C				
Package	DO-201AD				
Diode variations	Single				

FEATURES





Low forward voltage drop

· Low leakage current

High forward surge capability

• High frequency operation

• Solder dip 275 °C max. 10 s, per JESD 22-B106

 Material categorization: For definitions of compliance please see <u>www.vishay.com/doc?99912</u>

TYPICAL APPLICATIONS

For use in middle voltage high frequency inverters, freewheeling, DC/DC converters, and polarity protection applications.

MECHANICAL DATA

Case: DO-201AD

Molding compound meets UL 94 V-0 flammability rating

Base P/N-E3 - RoHS-compliant, commercial grade

Terminals: Matte tin plated leads, solderable per

J-STD-002 and JESD 22-B102

E3 suffix meets JESD 201 class 1A whisker test **Polarity:** Color band denotes the cathode end

MAXIMUM RATINGS (T _A = 25 °C unless otherwise noted)					
PARAMETER	SYMBOL	SB5H90 SB5H100		UNIT	
Maximum repetitive peak reverse voltage	V _{RRM}	90 100		V	
Working peak reverse voltage	V _{RWM}	90	100	V	
Maximum DC blocking voltage	V _{DC}	90	100	V	
Maximum average forward rectified current at T _C = 80 °C	I _{F(AV)}	5.0		А	
Peak forward surge current, 8.3 ms single half sine-wave superimposed on rated load	I _{FSM}	200		А	
Peak repetitive reverse surge current at t _p = 2.0 µs, 1 kHz	I _{RRM}	1.0		А	
Storage temperature range	T _{STG}	- 55 to + 175		°C	
Maximum operating junction temperature	TJ	17	°C		



Vishay General Semiconductor

ELECTRICAL CHARACTERISTICS (T _A = 25 °C unless otherwise noted)						
PARAMETER	TEST CONDITIONS		SYMBOL	SB5H90	SB5H100	UNIT
Maximum instantaneous forward voltage	I _F = 5.0 A	T _A = 25 °C	V _F ⁽¹⁾	0.80 0.70		V
		T _A = 125 °C				
Maximum reverse current at rated V _R		T _A = 25 °C	I _R ⁽²⁾	200		μΑ
		T _A = 125 °C	IR (=/	1	0	mA

Notes

 $^{(1)}$ Pulse test: 300 μs pulse width, 1 % duty cycle

(2) Pulse test: Pulse width ≤ 40 ms

THERMAL CHARACTERISTICS (T _A = 25 °C unless otherwise noted)					
PARAMETER	SYMBOL	SB5H90	SB5H100	UNIT	
Maximum thermal resistance	R _{0JA} (1)	25		°C/W	
	R _{0JL} (1)	8			

Note

 $^{(1)}$ PCB mounted with 0.2" x 0.2" (5.0 mm x 5.0 mm) copper pad areas

ORDERING INFORMATION (Example)						
PREFERRED P/N	UNIT WEIGHT (g)	NIT WEIGHT (g) PPREFERRED PACKAGE CODE BASE		DELIVERY MODE		
SB5H100-E3/54	1.1	54	1400	13" diameter paper tape and reel		
SB5H100-E3/73	1.1	73	1000	Ammo pack packaging		

RATINGS AND CHARACTERISTICS CURVES

(T_A = 25 °C unless otherwise noted)

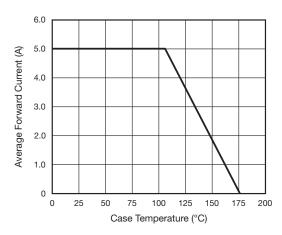


Fig. 1 - Forward Current Derating Curve

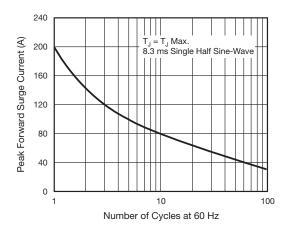


Fig. 2 - Maximum Non-Repetitive Peak Forward Surge Current



Vishay General Semiconductor

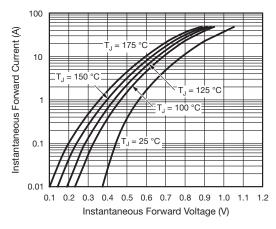


Fig. 3 - Typical Instantaneous Forward Characteristics

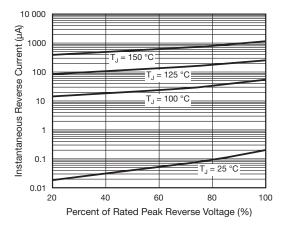


Fig. 4 - Typical Reverse Characteristics

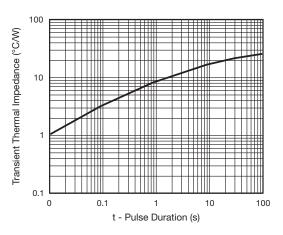


Fig. 5 - Typical Transient Thermal Impedance

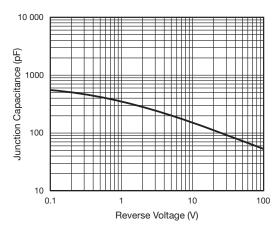
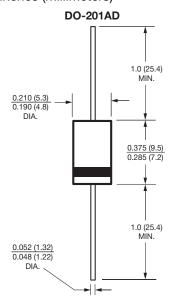


Fig. 6 - Typical Junction Capacitance

PACKAGE OUTLINE DIMENSIONS in inches (millimeters)



Revision: 20-Jan-14 3 Document Number: 88722

Legal Disclaimer Notice



Vishay

Disclaimer

ALL PRODUCT, PRODUCT SPECIFICATIONS AND DATA ARE SUBJECT TO CHANGE WITHOUT NOTICE TO IMPROVE RELIABILITY, FUNCTION OR DESIGN OR OTHERWISE.

Vishay Intertechnology, Inc., its affiliates, agents, and employees, and all persons acting on its or their behalf (collectively, "Vishay"), disclaim any and all liability for any errors, inaccuracies or incompleteness contained in any datasheet or in any other disclosure relating to any product.

Vishay makes no warranty, representation or guarantee regarding the suitability of the products for any particular purpose or the continuing production of any product. To the maximum extent permitted by applicable law, Vishay disclaims (i) any and all liability arising out of the application or use of any product, (ii) any and all liability, including without limitation special, consequential or incidental damages, and (iii) any and all implied warranties, including warranties of fitness for particular purpose, non-infringement and merchantability.

Statements regarding the suitability of products for certain types of applications are based on Vishay's knowledge of typical requirements that are often placed on Vishay products in generic applications. Such statements are not binding statements about the suitability of products for a particular application. It is the customer's responsibility to validate that a particular product with the properties described in the product specification is suitable for use in a particular application. Parameters provided in datasheets and / or specifications may vary in different applications and performance may vary over time. All operating parameters, including typical parameters, must be validated for each customer application by the customer's technical experts. Product specifications do not expand or otherwise modify Vishay's terms and conditions of purchase, including but not limited to the warranty expressed therein.

Hyperlinks included in this datasheet may direct users to third-party websites. These links are provided as a convenience and for informational purposes only. Inclusion of these hyperlinks does not constitute an endorsement or an approval by Vishay of any of the products, services or opinions of the corporation, organization or individual associated with the third-party website. Vishay disclaims any and all liability and bears no responsibility for the accuracy, legality or content of the third-party website or for that of subsequent links.

Except as expressly indicated in writing, Vishay products are not designed for use in medical, life-saving, or life-sustaining applications or for any other application in which the failure of the Vishay product could result in personal injury or death. Customers using or selling Vishay products not expressly indicated for use in such applications do so at their own risk. Please contact authorized Vishay personnel to obtain written terms and conditions regarding products designed for such applications.

No license, express or implied, by estoppel or otherwise, to any intellectual property rights is granted by this document or by any conduct of Vishay. Product names and markings noted herein may be trademarks of their respective owners.